

A LETTERS JOURNAL EXPLORING THE FRONTIERS OF PHYSICS

OFFPRINT

The dynamic nature of conflict in Wikipedia

Y. GANDICA, F. SAMPAIO DOS AIDOS and J. CARVALHO

EPL, 108 (2014) 18003

Please visit the website
www.epljournal.org

Note that the author(s) has the following rights:

- immediately after publication, to use all or part of the article without revision or modification, **including the EPLA-formatted version**, for personal compilations and use only;

- no sooner than 12 months from the date of first publication, to include the accepted manuscript (all or part), **but not the EPLA-formatted version**, on institute repositories or third-party websites provided a link to the online EPL abstract or EPL homepage is included.

For complete copyright details see: https://authors.epletters.net/documents/copyright.pdf.

THE FRONTIERS OF PHYSICS AN INVITATION TO SUBMIT YOUR WORK

A LETTERS JOURNAL EXPLORING

www.epljournal.org

The Editorial Board invites you to submit your letters to EPL

EPL is a leading international journal publishing original, innovative Letters in all areas of physics, ranging from condensed matter topics and interdisciplinary research to astrophysics, geophysics, plasma and fusion sciences, including those with application potential.

The high profile of the journal combined with the excellent scientific quality of the articles ensures that EPL is an essential resource for its worldwide audience. EPL offers authors global visibility and a great opportunity to share their work with others across the whole of the physics community.

Run by active scientists, for scientists

EPL is reviewed by scientists for scientists, to serve and support the international scientific community. The Editorial Board is a team of active research scientists with an expert understanding of the needs of both authors and researchers.



www.epljournal.org

A Letters Journal Exploring the Frontiers of Physics







10,755 citations in 2013

"We greatly appreciate the efficient, professional and rapid processing of our paper by your team."

Cong Lin Shanghai University

Six good reasons to publish with EPL

We want to work with you to gain recognition for your research through worldwide visibility and high citations. As an EPL author, you will benefit from:



Quality – The 50+ Co-editors, who are experts in their field, oversee the entire peer-review process, from selection of the referees to making all final acceptance decisions.



Convenience – Easy to access compilations of recent articles in specific narrow fields available on the website.



Speed of processing – We aim to provide you with a quick and efficient service; the median time from submission to online publication is under 100 days.



High visibility – Strong promotion and visibility through material available at over 300 events annually, distributed via e-mail, and targeted mailshot newsletters.



International reach – Over 2600 institutions have access to EPL, enabling your work to be read by your peers in 90 countries.



Open access – Articles are offered open access for a one-off author payment; green open access on all others with a 12-month embargo.

Details on preparing, submitting and tracking the progress of your manuscript from submission to acceptance are available on the EPL submission website **www.epletters.net**.

If you would like further information about our author service or EPL in general, please visit **www.epljournal.org** or e-mail us at **info@epljournal.org**.

EPL is published in partnership with:









IOP Publishing

www.epljournal.org



EPL, **108** (2014) 18003 doi: 10.1209/0295-5075/108/18003 www.epljournal.org

The dynamic nature of conflict in Wikipedia

Y. GANDICA, F. SAMPAIO DOS AIDOS and J. CARVALHO

Centre for Computational Physics, Department of Physics, University of Coimbra - 3004-516 Coimbra, Portugal

received 29 April 2014; accepted in final form 16 September 2014 published online 7 October 2014

PACS 89.75.Fb - Structures and organization in complex systems
PACS 05.65.+b - Self-organized systems
PACS 89.20.Hh - World Wide Web, Internet

Abstract – The voluntary process of Wikipedia edition provides an environment in which the outcome is clearly a collective product of interactions involving a large number of people. We propose a simple agent-based model, developed from real data, to reproduce the collaborative process of Wikipedia edition. With a small number of simple ingredients, our model mimics several interesting features of real human behaviour, namely in the context of edit wars. We show that the level of conflict is determined by a tolerance parameter, which measures the editors' capability to accept different opinions and to change their own opinion. We propose to measure conflict with a parameter based on mutual reverts, which increases only in contentious situations. Using this parameter, we find a distribution for the inter-peace periods that is heavy tailed. The effects of wiki-robots in the conflict levels and in the edition patterns are also studied. Our findings are compared with previous parameters used to measure conflicts in edit wars.

Copyright © EPLA, 2014

Introduction. – The study of interacting particle systems has, for a long time, been an important subject of physics. The use of statistical methods has allowed for major advances in this area, by providing a bridge between the microscopic interactions and the large collective behaviour of the system [1,2]. This success has motivated researchers to try a statistical approach to other subjects outside physics [3,4]. The application of the methods of statistical physics to social phenomena, where the interacting particles are now interacting human beings, has proved to be very fruitful in allowing for the understanding of many features of human behaviour [5–7]. Some of these properties are common to very different phenomena in nature. Scaling, for example, is generally observed in a great variety of human networks. Universality, which states that the emergent phenomena displayed by the collective behaviour of interacting particles depends on symmetries, dimensionality and conservation laws and not on the microscopic details of the intrinsic dynamics mechanism [2,8], seems to be present in many social situations [5-7]. In this sense, the cornerstone to the successful modelling of social systems depends mainly on two major strategies: on the one hand an appropriate selection of the relevant variables and, on the other, a good visualisation/representation of the displayed phenomena, both related to the specific system being studied.

For this endeavour, Internet data has played an important role as a source of data that allows for the test of models of universal social patterns as a collective effect of interaction among single individuals [9]. The development of an article for Wikipedia (WP) is a process in which anybody may edit and change its content. Whatever the reasons behind someone's decision to edit an article in WP, and whatever his background and previous knowledge on the article's subject, it has been recognised that the reliability thus obtained is comparable to that of other high quality professional encyclopedias, such as the Encyclopedia Britannica [10]. This voluntary process clearly creates an environment where the outcome is a collective product of interactions among a large number of people [11–13]. The on-line availability of the historical record of all editions has promoted an intense research activity [14–16], trying to grasp the intrinsic behaviour that characterises several features of WP editing.

The emergence and development of conflicts in WP is one of the features that has recently received attention from the academic world. The interplay between strong convictions and tolerance leads to conflicts among the editors (the so-called edit wars) and the WP article may converge (or not) into a consensus edition [17]. Several approaches to measure the level of conflict in an article as it develops have been tried. Some take into account the

resulting topology, for example on semantic flow [18] or on talk pages [19], missing the underlying dynamical process. Other approaches determine conflict levels by focusing on WP editors' dynamical behaviour, by measuring, for example, the talk page length [20–22]. The drawback of these approaches, besides the time-consuming effort needed to apply the methodologies, is that the use of this editing channel, that was created to discuss changes and controversies, depends on cultural traits. In some cultures, the talk pages are extensively used to discuss the differences of opinion, while in others they are almost not used at all for this purpose [23]. The search for culture-independent indicators led to the study of disputes between pairs of editors by measuring, for example, the number of words that they have deleted from each other in a sequence of editions [17,24]. These and other appropriate parameters, that show some degree of mutual correlation, have been shown to work well as measures of conflict [23].

Recently, it was realised that, in the context of edit wars, reversion is quite common and becomes a typical mechanism used by editors to disagree with others in a controversial mode [25]. Reversion consists in completely recovering a certain previous edition of the article, totally disregarding the changes made afterwards. However, revert maps cannot fully differentiate between conflictive and non-conflictive articles [23], as reversion cannot discriminate between dispute and the response to simple acts of vandalism (such as restoring a page that has been fully deleted). Furthermore, acts of vandalism are not such a rare event; they are actually responsible for about 24%of all the reverts [25]. Nonetheless, this problem can be avoided if, instead of simple reverts, mutual reverts (when two editors revert each other's editions) are used to define conflictual behaviours [23,26,27]. Yasseri et al. proposed a parameter which is a function of mutual reverts and may distinguish conflicts from mere vandalism (see [27] and references therein). They also proposed an agent-based model in order to reproduce the main features depicted by their controversy parameter [28].

In this letter, we address the behaviour underlying the collective dynamics that emerges from WP editors' interactions. We show some plots of WP data different from those previously presented in the literature. The analysis of these plots led us to propose a new agent-based model to simulate the edition of a WP page. Inspired by the parameter M introduced by Yasseri *et al.* [23] to measure conflict, we define another parameter C, also based on mutual reverts, which is similar to M but has the advantage of more accurately detecting the end of conflicts. We use the same conflict parameter to compare our model to real data. We find a scaling behaviour when measuring the inter-peace periods with the new conflict parameter. Finally, we explore how the results of WP data analysis change due to the presence of edit robots.

Real data. - The analysis presented in this letter is based on the January 2010 dump of the English




Fig. 1: (Colour on-line) Examples of editor's activity as a function of edition number, (a) in blue for a low, (b) in green for a medium and (c) in brown for a high controversy page. On the vertical axis each editor is numbered according to the chronological order of his debut in that article.

WP, containing 4.64 million pages, available at the WikiWarMonitor webpage (http://wwm.phy.bme.hu/). The data sample used, a "light dump", contains a reduced information list of all the pages edits (the edit timestamp, a reversal flag, the edition number and the editor identification). Only pages with more than 1800 editions and a lifetime over 6 years were further analysed.

Editor's activity. – In order to study the editors' activity, the editions of the article are numbered in chronological order. The edition number is denoted by e, so that e = 1 is the first edition, when the article is created, and editions $e = 2, 3, 4, \ldots$ are the subsequent updates. In fig. 1, we present examples of editors' activity as a function of edition number (each editor is numbered according to the chronological order of his debut in that particular article), for a low, a medium and a high controversy page, as defined later. A symbol is plotted in each graph for every edition of every editor. In the three cases shown in this figure, there is a ratio R between the number of editors and the number of editions that is approximately constant over time. We found a similar behaviour in all the articles that we checked, and this seems to be a reasonable assumption.

It is also clear from fig. 1 that the activity of most editors decays over time. We highlight this effect by summing all editions made by all editors after they start to edit. Let e_i be the edition number at which editor E_i edits the article for the first time. Then, $\varepsilon_i = e - e_i$ is the edition number after E_i starts to edit. We choose the article named "Jesus" (with a total of 21768 editions) and plot in fig. 2 the editing activity as a function of ε_i . For that purpose, we divide the total number of editions in 100 bins, each of size $\Delta \varepsilon$ equal to just over 200 editions, and plot the sum of the number of editions in each bin for all editors on the left panel in brown (for example, the first dot in this figure is the total number of times that all editors have edited the article during the first $\Delta \varepsilon$ editions since they started to edit). The brown dots follow approximately a straight line in the semi-log graph, which suggests an exponential decay in editing activity for the average editor. The number of reversal editions is shown in blue in the same graph, following a similar pattern. On the right panel of fig. 2 we

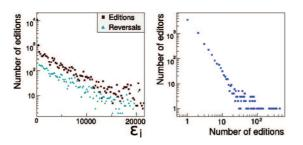


Fig. 2: (Colour on-line) For the wikipage "Jesus". Left panel: in brown, the number of editions in each bin, sized ~ 200 editions, as a function of ε_i , summed over all editors. In blue, the same for reversal editions. Right panel: distribution of the number of editions per editor.

plot the distribution of the number of editors as a function of the total number of editions that each one has made, for the same article. The distribution seems to follow a straight line again, but now in a log-log graph, suggesting a power-law distribution.

Agent-based model. – We propose an agent-based model that tries to grasp the features observed in real WP page edition. Like Yasseri et al. [27], we use the Bounded Confidence model proposed by Deffuant $et \ al. \ [29]$ as a suitable candidate to address the dynamics of collaboration and conflicts in WP edition. We denote by x_i the value of the opinion of editor E_i and by A the state of the article, *i.e.*, the opinion reflected by the article, where an opinion about the subject under discussion is quantified by a continuous value between 0 and 1. Several sets of initial opinion distributions were tried, such as a uniform random distribution between 0 and 1 or a combination of Gaussian distributions with different parameters. We found the final results to be qualitatively unaffected by this choice and we have used for the initial opinion of the editors a Gaussian distribution with mean m = 0.5 and standard deviation $\sigma = 0.1$, with a cutoff for values less than zero or greater than one. The computer simulation starts with just one editor and, at each dynamical step e, a new editor comes in and edits the wikipage for the first time with probability R. This means that, at each time step, an old editor E_i will interact with the article with probability 1 - R, in which case the probability for choosing E_i among all the available editors will be

$$P(E_i) = \frac{\eta_i N_i}{\sum_j \eta_j N_j},\tag{1}$$

where N_i is the number of previous editions by editor E_i and η_i is a random number between 0 and 1. The proportionality to N_i is similar to the preferential attachment effect [30], "edits beget edits", in Wilkinson and Huberman's words [13]. Bryant *et al.* showed that the involvement of the editors with the quality of a WP article increases with the number of times they have edited it [31]. We assume this increased involvement may be described by the proportionality to N_i in eq. (1) [12,27]. The

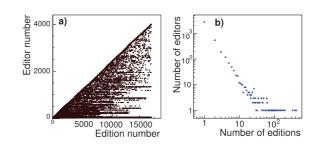


Fig. 3: (Colour on-line) From our simulation model: (a) editors' activity as a function of edition number $(R \approx 0.24)$, (b) distribution of the number of editions per editor.

parameter η_i is intended to measure the editor's propensity to edit this particular article, either due to the extent of his knowledge on the subject or merely to some emotional connection to it (the fitness as defined by Bianconi and Barabási in [32]). Once η_i is defined for editor E_i , it will maintain its value throughout the whole edition procedure. The sum is performed over all active editors.

After choosing which editor is going to interact with the article in a specific dynamical step, the edition process is decided as follows: if the difference between the editor's opinion, x_i , and the article's current state, A, is inside a tolerance threshold, ϵ , $(|x_i - A| < \epsilon)$, the editor will change his mind and approach the article's point of view, which remains unchanged, $\Delta x_i = -\mu(x_i - A)$, where $\mu (= 0.2)$ is a convergence parameter. Otherwise, the editor will maintain his opinion and change the article. In the latter case, if a previous edition is found with an opinion value difference from the current editor's opinion smaller than ϵ , then with probability $P_{rev}(=0.5)$, the editor will revert the article to a previous (the nearest) such edition. In case no edition reversal occurs, the article state is changed to approach the editor's opinion, $\Delta A = \mu(x_i - A)$. After each edition, each active editor will become inactive with probability $P_{inac} (= 0.0005)$, which reflects the editor's loss of interest in the article (an ageing effect). This parameter tries to mimic the observed progressive loss of interest of most editors in the article, which can be perceived in fig. 1. We have chosen the reversal probability value according to our findings about reversals in data, as we show, for example, in the left panel of fig. 2, for the specific case of the wikipage "Jesus". The value is able to reproduce the reversal behaviour in pages of different controversiality.

In fig. 3 we show the simulation results for 17k editions and 4k editors. Plot (a) shows the editor's activity (similar to fig. 1(c) for real data). Plot (b) shows the distribution of the number of editions per editor (similar to the right panel of fig. 2 for real data). In summary, our model has five parameters, three of which have the following fixed values for all simulations: $P_{inac} = 0.0005$, $\mu = 0.2$ and $P_{rev} = 0.5$, which were obtained so as to reproduce the real data. The parameter R is adjusted to describe the amount of editor participation required for each simulation and ϵ is the only parameter that controls the degree of controversy.

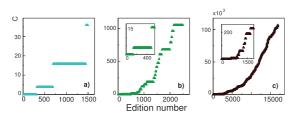


Fig. 4: (Colour on-line) From our simulation model: controversy parameter (C) as a function of edition number for (a) $\epsilon = 0.18$ (low controversy, blue), (b) $\epsilon = 0.10$ (medium controversy, green) and (c) $\epsilon = 0.05$ (high controversy, brown). Insets of the medium and high controversy plots show zooms with behaviours similar to low and medium controversy, respectively (a scale effect).

Controversy parameters. – Several algorithms have been proposed to rank controversial articles in WP; most of them concentrate on detecting edit wars and high controversiality [23]. Yasseri *et al.* measured controversy by means of a sum over the minimum number of all the editions by each pair of editors, with at least one mutual reversal between them:

$$M = E \times \sum_{\substack{(N_i^d, N_j^r) < \max}} \min(N_i^d, N_j^r),$$
(2)

where $\min(N_i^d, N_j^r)$ is the minimum of the 2 values N_i^d and N_j^r , which are the number of editions of editors E_i and E_j who have been involved in at least a mutual reversal with each other and E is the number of editors who, at some point, have performed a mutual reversal with any other editor. The sum excludes the term with the maximum value, in order to remove a possible personal conflict.

Yasseri *et al.* [23] showed that this parameter can effectively select the high controversy WP articles. However, there is a problem with this definition. Assuming there is a collaborative period after a conflict, this parameter keeps growing, as long as the editors involved in the conflict keep editing, thus failing to recognise the end of the conflict.

In order to avert this problem, we reworked M and defined our conflict parameter, C, as the sum of all the reversals between all pairs of editors with at least a mutual reversal between them $\langle i, j \rangle$, multiplied by E (keeping the general recognition that "the larger the armies, the larger the war"),

$$C = E \times \sum_{\langle i,j \rangle} N_{i,j}^R, \tag{3}$$

where $N_{i,j}^R$ is the number of reversals between editors E_i and E_j (both the reversals of E_i over an edition by E_j and vice versa). We chose not to exclude the maximum in this sum, as there is no way to identify a personal conflict (except by actually looking at the several editions of the WP page in detail).

Figure 4 displays the conflict parameter C as a function of the edition number for the same simulation and for




Fig. 5: (Colour on-line) Controversy parameter C as a function of edition number for WP pages of (a) low ("Hiccup"), (b) medium ("Timur") and (c) high controversy ("Jesus"). Again, insets of the medium and high controversy plots show zooms with behaviours similar to low and medium controversy, respectively.

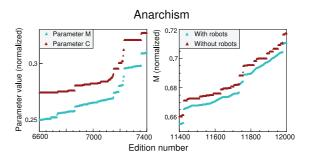


Fig. 6: (Colour on-line) Left panel: an example of normalised values of C (brown) and M (blue) for the same editing interval. Note how M rises when C remains constant in several intervals, like at the beginning of the plot. Right panel: an example of M evolution with (blue) and without (brown) robots [34], for the same period. Both plots were obtained with the wikipage "Anarchism".

different values of the tolerance parameter and number of editions. In plot (a) we show the evolution of C for $\epsilon = 0.18$, in plot (b) for $\epsilon = 0.10$ and in plot (c) for $\epsilon = 0.05$, which correspond, respectively, to a low, a medium and a high level of conflict. Comparison with plots obtained with real data (shown in fig. 5), suggests that the tolerance parameter provides an appropriate description of the level of conflict in the edition process.

In identifying the highly controversial pages, parameters ${\cal C}$ and ${\cal M}$ are quite similar. Out of the top 100 most controversial pages according to each of those two parameters, 80% are common to both selections, and the measured correlation between the two parameters is r = 0.97 [33]. Out of the 4.64 million pages of the English WP, only about 216k have C > 0 and, out of these about 58% (just over 124k) have C < 10. For medium and high controversy pages, $\sim 5.8k$ (2.7%) have C > 1k and ~ 650 (0.3%) have C > 10k. Despite the above mentioned similarities, the left panel of fig. 6, showing normalised values of C and Mfor the same edition period, illustrates that the two parameters follow different evolutions. There are some peaceful periods (where C is constant) that are not recognised as such by M (which increases most of the time). M is suitable to detect the most controversial articles, but it fails in capturing some collaboration patterns.

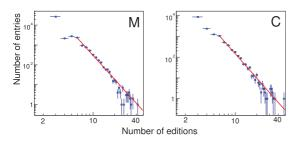


Fig. 7: (Colour on-line) Distribution of the number of editions between peaceful intervals for M and C on the left and on the right panel, respectively. The red lines are power-law fits to the data points.

It is important to recognize that the edition of a WP page is shared between humans and robots, *i.e.*, programs conceived to perform various routine tasks such as spell correction and vandalism detection. In order to measure conflict activity among humans and uncover the intrinsic dynamics of controversy, we must remove the effect of the robots in the controversy parameters [34]. In the right panel of fig. 6 we compare the evolution of parameter M with and without the robots. It can be seen that the robots do make a difference in conflict detection, as their non-elimination artificially increases the conflict parameter M. A similar effect is not observed in parameter C, where the difference between the two graphs (with and without robots) is not perceivable with the naked eye (and for this reason we do not show it here).

There is a significant correlation between high levels of conflict and the number of editions [27]. Therefore, when comparing conflictuality periods, it may be necessary to normalise the measuring parameter with respect to the number of editions.

Inter-peace periods. - A lot of effort has been devoted to describe and understand temporal patterns of human activities [35,36]. Several heavy-tailed distributions of time intervals between events on different communication media have been found. WP has shown specific time attributes depending on geographical and cultural constraints [27,37,38]. Yasseri et al. reported the exponent of the inter-edit time distribution [37]. In order to analyse edition patterns of edit wars, we show in fig. 7 the fat-tailed distribution of inter-peace periods, where we define peace as a period, lasting no less than n editions, during which the controversy parameter remains constant. In our calculations, we have used n = 3 and we have gathered all the pages with more than 1500 editions and a lifetime longer than 8 years. We believe that this makes more sense than to study the length of the peace periods as these will, in many cases, depend on exogenous factors either cyclic (like the anniversary of some event related to the article) or non-cyclic (special events) [39,40].

The red line in fig. 7 represents our power-law fit to the data. With parameter C, we get for the exponent the value $\alpha = 3.90 \pm 0.06$, with a fit *p*-value of 0.012, while for M we get an almost negligibly higher α value (3.98±0.04), because it does not take into account some of the peaceful times between conflictual editors. The *p*-value for this fit is practically zero ($\sim 2 \times 10^{-35}$). The details of these calculations are explained in ref. [41]¹. The fit *p*-value was obtained from the χ^2 fit probability.

The robots were excluded from all these calculations. We checked that their effect on the values of α is very small.

Conclusions. - The edit wars on WP are conflicts with the unusual circumstance of being a symmetric scenery, in which the antagonist entities are individuals with no connection to one another. In this letter, we aimed at capturing the basic ingredients that lead the WP editing process to a collaborative/consensual edition or to remain conflictive. With a simple agent-based model that relies on few parameters, we reproduced several interesting real behaviours. We proposed a conflict measurement parameter based on mutual reverts that is culture independent and has the advantage, over previous parameters, of being able to differentiate between collaboration and conflict among editors. We show that the level of conflict in a WP page can be related to the tolerance in the system, which may be associated to issues that people are not prepared to negotiate because of the strong convictions involved. We found a long-tailed power-law distribution on inter-peace periods, measured with our conflict measuring parameter, C. We also showed the differences in the power-law exponent with a previous conflict parameter, M. We mention the effect of the robots that edit the WP in the controversy measurement parameter and edit patterns.

This study has not included the real edition time. The parameter e was defined as the edition number and all variables were defined in terms of e and not of the real time. A natural extension of this work will be to study the dynamical features in terms of real time.

* * *

JC thanks FILIPE VELOSO and CLÁUDIO SILVA for help on technical questions. YG thanks ERNESTO MEDINA and SILVIA CHIACCHIERA for useful discussions. YG acknowledges financial support from Fundos FEDER through Programa Operacional Factores de Competitividade-COMPETE and by Fundação para a Ciência e a Tecnologia, through Project FCOMP-01-0124-FEDER-015708.

REFERENCES

[1] HUANG K., *Statistical Mechanics* (Massachusetts Institute of Technology) 1963.

 $^{^1{\}rm The}$ Kolmogorov-Smirnov test was used for the calculation of $x_{\rm min}$ (lower fit range), according to the procedure described in ref. [41].

- [2] KARDAR M., *Statistical Physics of Particles* (Cambridge University Press) 2007.
- [3] HAKEN H., Rev. Mod. Phys., 47 (1975) 67.
- [4] BARRAT A., BARTHÉLEMY M. and VESPIGNANI A., Dynamical Processes on Complex Networks (Cambridge University Press) 2008.
- [5] ALBERT R. and BARABÁSI A. L., *Rev. Mod. Phys.*, **74** (2002) 47.
- [6] DOROGOVTSEV S., GOLTSEV A. and MENDES J., *Rev. Mod. Phys.*, 80 (2008) 1275.
- [7] CASTELLANO C., FORTUNATO S. and LORETO V., *Rev. Mod. Phys.*, **81** (2009) 591.
- [8] GOLDENFELD N., Lectures on Phase Transitions and the Renormalization Group (Perseus Books Publishing, L.L.C) 1992.
- [9] NEWMAN M., BARABASI A.-L. and WATTS D., The Structure and Dynamics of NETWORKS (Princeton University Press) 2006.
- [10] GILES J., Nature, 438 (2005) 900.
- [11] ZLATIĆ V., BOŽIČEVIĆ M., ŠTEFANČIČ H. and DOMAZET M., Phys. Rev. E, 74 (2006) 016115.
- [12] BRANDES U. and LERNER J., Visual analysis of controversy in user-generated encyclopedias, in Proceedings of the IEEE Symposium on Visual Analytics Science and Technology (IEEE) 2007, pp. 179–186.
- [13] WILKINSON D. M. and HUBERMAN B. A., First Monday, 12, issue No. 4 (2007).
- [14] OKOLI C., MEHDI M., MESGARI M., NIELSEN F. A. and LANAMÄKI A., The people's encyclopedia under the gaze of the sages: A systematic review of scholarly research on wikipedia, http://dx.doi.org/10.2139/ssrn.2021326 (2012).
- [15] NICOLAS J., What we know about wikipedia: A review of the literature analyzing the project(s), http://dx.doi. org/10.2139/ssrn.2053597 (2012).
- [16] LI C., DATTA A. and SUN A., Soc. Netw. Anal. Min., 2 (2012) 265.
- [17] RAD H. S. and BARBOSA D., Identifying controversial articles in wikipedia: A comparative study, in Proceedings of the Eighth Annual International Symposium on Wikis and Open Collaboration (ACM, New York, USA) 2012, No. 7.
- [18] MASUCCI A. P., KALAMPOKIS A., EGUILUZ V. M. and HERNÁNDEZ-GARCÍA E., PLoS ONE, 6 (2011) e17333.
- [19] GÓMEZ VICENÇ, KAPPEN HILBERT J., LITVAK NELLY and KALTENBRUNNER A., World Wide Web, 16 (2013) 645.
- [20] VIÉGAS F. B., WATTENBERG M., KRISS J. and VAN HAM F., Talk before you type: Coordination in wikipedia, in Proceedings of the 40th Annual Hawaii International Conference on System Sciences (IEEE) 2007, p. 78.
- [21] SCHNEIDER J., PASSANT A. and BRESLIN J. G., A content analysis: How wikipedia talk pages are used, in Proceedings of the WebSci2010, Web Science Conference, 2012.
- [22] LANIADO D., TASSO R., VOLKOVICH Y. and KALTENBRUNNER A., When the wikipedians talk: Network and tree structure of wikipedia discussion pages, in Proceedings of the 5th International AAAI Conference on Weblogs and Social Media (The AAAI Press) 2011, p. 177.

- [23] YASSERI T., SUMI R., RUNG A., KORNAI A. and KERTÉSZ J., *PLoS ONE*, 7 (2012) e38869.
- [24] VUONG B.-Q., LIM E.-P., SUN A., LE M.-T., LAUW H. W. and CHANG K., On ranking controversies in wikipedia: Models and evaluation, in Proceedings of the 2008 International Conference on Web Search and Data Mining (ACM, New York, USA) 2008, pp. 171–182.
- [25] SUH B., CHI E. H., PENDLETON B. A. and KITTUR A., Us vs. them: Understanding social dynamics in wikipedia with revert graph visualizations, in Proceedings of the IEEE Symposium on Visual Analytics Science and Technology (IEEE) 2007, pp. 163–170.
- [26] SUMI R., YASSERI T., RUNG A., KORNAI A. and KERTÉSZ J., Characterization and prediction of wikipedia edit wars, in Proceedings of the ACM WebSci11 (ACM, New York, USA) 2011, p. 1.
- [27] YASSERI T. and KERTÉSZ J., J. Stat. Phys., 151 (2013) 414.
- [28] TÖRÖK J., INIGUEZ G., YASSERI T., SAN-MIGUEL M., KASKI K. and KERTÉSZ J., *Phys. Rev. Lett.*, **110** (2013) 088701.
- [29] DEFFUANT G., NEAU D., AMBLARD F. and WEISBUCH G., Adv. Complex Syst., 03 (2000) 87.
- [30] BARABÁSI A.-L. and ALBERT R., Science, 286 (1999) 509.
- [31] BRYANT S. L., FORTE A. and BRUCKMAN A., Becoming wikipedian: Transformation of participation in a collaborative online encyclopedia, in Proceedings of the International Conference on Supporting Group Work, Sanibel Island, FL (ACM, New York, USA) 2005, pp. 1–10.
- [32] BIANCONI G. and BARABÁSI A.-L., *Europhys. Lett.*, 54 (2001) 436.
- [33] The correlation value r was obtained using Pearson's product-moment coefficient, as defined at athworld. wolfram.com/CorrelationCoefficient.html. A similar result is obtained with the Spearman rank correlation coefficient.
- [34] List of active bots in en.wikipedia.org/wiki/Category: Active_Wikipedia_bots.
- [35] BARABÁSI A.-L., Nature, **435** (2005) 207.
- [36] GOH K. and BARABÁSI A.-L., EPL, **81** (2008) 48002.
- [37] YASSERI T., SUMI R. and KERTÉSZ J., PLoS ONE, 7 (2012) e30091.
- [38] WEST A. G., KANNAN S. and LEE. I., Detecting wikipedia vandalism via spatio-temporal analysis of revision metadata, in Proceedings of the Third European Workshop on System Security (ACM, New York, USA) 2010, pp. 22–28.
- [39] KÄMPF M., TISMER S., KANTELHARDT J. W. and MUCHNIK L., Physica A, 391 (2012) 6101.
- [40] KALTENBRUNNER A. and LANIADO D., There is no deadline - time evolution of wikipedia discussions, in Proceedings of the Eighth Annual International Symposium on Wikis and Open Collaboration (ACM, New York, USA) 2012, No. 6.
- [41] For the calculation of the exponent in the fat-tailed distributions we compared the results according to the procedure in CLAUSET A., ROHILLA SHALIZI C. and NEWMAN M. E. J., SIAM Rev., 51 (2009) 661703 and the ones obtained with the software ROOT (BRUN R. and RADEMAKERS F., Nucl. Instrum. Methods Phys. Res. A, 389 (1997) 81; see also http://root.cern.ch/drupal).