Faculdade de Economia da Universidade de Coimbra

Grupo de Estudos Monetários e Financeiros (GEMF) Av. Dias da Silva, 165 – 3004-512 COIMBRA, PORTUGAL gemf@fe.uc.pt http://gemf.fe.uc.pt

> ANTÓNIO PORTUGAL DUARTE JOÃO SOUSA ANDRADE

How the Gold Standard Functioned in Portugal: an analysis of some macroeconomic aspects

ESTUDOS DO GEMF

N.º 1 2004

PUBLICAÇÃO CO-FINANCIADA PELA FUNDAÇÃO PARA A CIÊNCIA E TECNOLOGIA



HOW THE GOLD STANDARD FUNCTIONED IN PORTUGAL: AN ANALYSIS OF SOME MACROECONOMIC ASPECTS *

António Portugal Duarte and João Sousa Andrade¹

FACULDADE DE ECONOMIA DA UNIVERSIDADE DE COIMBRA

GRUPO DE ESTUDOS MONETÁRIOS E FINANCEIROS (GEMF)

Abstract

The purpose of this study is to improve understanding of the gold standard period in Portugal through comparison with other monetary systems that were operated afterwards. Portugal was the first country in Europe to join Great Britain in the gold standard, in 1854, and it adhered to it for quite a long time. The principle of free gold convertibility of the Portuguese currency at a fixed price was abandoned in 1891, even though the classical gold standard as an international monetary system only began to fall apart as a result of the upheavals of the First World War. For the purposes of a macroeconomic study, we can thus first look at the expansion of the functioning of the gold standard in Portugal up to 1913. In addition to a desire to share the same monetary system as its trading and financial partner, the low price of gold and the domestic circulation of British gold coins also played a part, along with other factors, in the adoption of the gold standard in Portugal. While it was in force, it provided a nominal stable anchor and a mechanism of credible commitment, even though Portugal's monetary authorities broke the "rules of the game". Our analysis points out the mistake of comparing the stability of different monetary systems with the same indicators. The application of a VAR model enabled us to isolate the period 1854-1891 as being the one that actually corresponds to what we expect of gold standard behaviour. Examination of demand, supply and monetary shocks yields interesting results that confirm the idea that the principles of classical economics are appropriate for the gold standard period.

JEL Classification: B10, C32, E42, E58, F31, F33 and N23.

Key words: Gold Standard, Macroeconomic Stability, Convertibility, Portugal, VAR and Unit Roots.

GEMF- FEUC 1

_

^{*} The Portuguese version of this paper was presented at "XXIII Encontro da Associação Portuguesa de História Económica e Social". Forthcoming in "Revista de História Económica e Social".

¹ The authors thank Adelaide Duarte, Mafalda Pereira and Marta Simões for their helpful comments.

1. Introduction

At the beginning of the 19th century, the monetary laws of many countries allowed coins made from various precious metals to be minted and circulated. Such commodity-money systems are known as bimetallist standards. Gold was used for highvalue transactions, while silver, bronze or copper coins were used for the rest. Great Britain was the exception, establishing a de facto monometallic system in 1821. The German states, the Austro-Hungarian Empire, Scandinavia, Russia and the Far East operated under the aegis of silver standards. Countries with bimetallist standards, like France, had links with the gold and silver blocs².

The industrial revolution led to the emergence of Great Britain as the leading trading and industrial power in the 19th century, and as the main source of external finance. This fact encouraged other countries to try and tighten trading relations with Great Britain and to go to London for capital loans.

Portugal, which enjoyed strong commercial ties with the British economy, was the first European country to join Great Britain in the gold standard, in 1854, adhering to it for a considerable period, only abandoning it in 1891³. Portugal's adherence to the monometallic gold system lasted 37 years, longer than what is regarded as the classical gold standard period, from 1880 to 1914. Besides a desire to share the same monetary system as its chief trading partner, the low price of gold and the circulation of British gold coinage at home may also have contributed to the adoption of the gold standard in Portugal⁴.

It provided a nominal stable anchor during the period it was in operation, between July 1854 and June 1891, and it was also a mechanism of credible commitment, even though the Portuguese monetary authorities often violated the "rules of the game". The functioning of the gold standard in Portugal was characterized by an overall picture of nominal stability, in terms of both exchange rates and prices, with product behaviour showing quite a favourable evolution in the light of the stagnation observed up to 1854⁵.

Then followed a period of monetary instability and flexible exchange rates, as a result of the suspension of the free convertibility of currency into gold at a fixed price,

GEMF-FEUC

² Cf. Bordo and Schwartz (1997) and Eichengreen (1999).

³ Cf. Reis (1995), Mendonça (1996) and Reis (2002).

⁴ Cf. Mata e Valério (1993) and Reis (2000).

⁵ Cf. Reis (1995).

a decision which was taken by all countries after 1913, when the international monetary system known as the classical gold standard began to collapse, owing to the massive shocks of the First World War.

But if Portugal was one of the first countries, along with Great Britain, to adhere to the international gold standard, it was the last European country to try restoring the full convertibility of its currency, in 1931, at a time when financial crisis was looming in Europe⁶.

This paper aims to elucidate the historical choice of the gold standard by the Portuguese authorities, and to analyse its macroeconomic behaviour. Certain performance indicators of this system are compared with the systems that followed it. With respect to comparison criteria, we would draw attention to the need to use different indicators for different systems, something that is largely ignored. We came to the conclusion in an earlier study⁷ that, from the point of view of money and nominal income, the period 1854-1913 was very similar to the strict period of the gold standard. This is why we have focused a certain amount of attention on comparing these two periods. The macroeconomic study considers the characteristics of the series used, and is based on a VAR model. We have used this model to analyse the mutual influence of the variables studied, giving prominence to examining shocks.

The data used have been taken from Nunes, Mata, and Valério (1989) and Batista, Martins, Pinheiro, and Reis (1997). The econometric program employed to process the series was RATS, version 5.04.

The paper is composed of seven points. Point 2 gives a retrospective history of how Portugal came to adhere to the gold standard and analyses some of the factors that contributed to that decision. The unique participation of the Portuguese economy in this monetary system is highlighted, bearing in mind the reasons for the emergence of the gold standard as an international monetary system. Point 3 describes the functioning of the gold standard in Portugal and examines the reasons for its collapse in June 1891. It further looks at the circumstances under which it was restored and again discarded, in the context of the international financial crisis of the 1930s. Point 4 raises the issue of the presumable evolution of prices and inflation under the gold standard, based on a very simple model by which conclusions are drawn with respect to those

GEMF-FEUC

⁶ Cf. Macedo, Eichengreen and Reis (1995), Santos (1995) and Reis (1995).

⁷ Cf. Andrade (2003).

variables. Point 5 compares different monetary systems in Portugal and looks at the stationary behaviour of macroeconomic series. Point 6 concentrates on a description of the VAR model. It begins with the selection of the order for the two periods mentioned above, 1854-1891 and 1854-1913, to show the importance of each variable in the explanation of the others. Next, the responses of the different variables to shocks in each of them are studied. Finally, we concentrate on the gold standard period and after resolving some identification problems of the model, short-term shocks that are identified with demand, supply and money supply are studied. The last point, Point 7, concludes this work, while indicating some openings for future research.

2. The Process of Portugal's Adherence to the Gold Standard

The anarchy of the monetary circulation prevailing in the first half of the 19th century⁸ led to a realisation that the only way to solve the problem appeared to be a change to a monometallic system⁹. This would also be the only way to prevent the flight of silver abroad, either as a result of speculative hoarding, or through its export to countries where both official and market value were in closer alignment.

On 1 May 1854, after two years of gold depreciating against silver, the 'regenerative' government of Fontes Pereira de Melo laid a proposal for the reform of the Portuguese monetary system before the Chamber of Deputies. The proposal envisaged the resolution of Portugal's monetary problems through the establishment of a monometallic gold system, exactly like the one operating in Great Britain since 1821.

The debate went on until the second half of May, with the arguments raised being essentially technical¹⁰. Those opposed queried which would be the most opportune time to join the gold standard, considering that most countries, notably France, were still operating a bimetallic system. They also expressed concern that a state monopoly of silver coinage, arising from the monetary reform, could be over-used, since the purpose of gaining revenue from seigniorage and minting silver coins could lead to an increase in prices. The government's answer was to immediately exclude this possibility, backing its argument by limiting the acceptance of silver in commercial transactions.

⁸ Bimetallism, with the circulation of several foreign currencies in parallel with the coinage issued by the Casa da Moeda. (Portuguese mint).

Cf. Reis (1995).

¹⁰ Cf. Esteves and Ferramosca (2000).

The increase in gold production was to be absorbed by the growth in economic activity at international level, and so there should be no cause for worry. Furthermore, defenders of the proposed reform of Portugal's monetary system, particularly its rapporteur, Casal Ribeiro, the minister Fontes Pereira de Melo, and Lobo de Ávila, stressed the fact that a bimetallic system could lead to marked instability, associated with the operation of Gresham's Law, which could only be overcome by adopting a single precious metal as the basis of the monetary system. But the choice could not fall on silver. First, because of the upheavals caused by its sudden depletion owing to differences in its relative price; and second, because monetary circulation in Portugal was then in the mainly form of gold coinage, and so if this precious metal were not chosen as the basis of the system, a new monetary stock would have to be acquired.

After a succession of technical changes, the proposed reform of the Portuguese monetary system was finally approved on 15 May and became law on 29 July 1854, making Portugal the first country in Europe, to join Great Britain in adhering to the gold standard. The real was defined solely in terms of gold, as 1.626 mg of fine gold, which represented a drop in its value of 1.03%, relative to the parity fixed in 1847. All the classical rules of the gold standard monetary system were enshrined in the drawing up of the Law's various articles, to reproduce the essential characteristics of the British gold standard¹¹.

Portugal's 1854 decision to adhere to the gold standard is hardly surprising, given the peripheral nature of the country. It displays a number of singular features that underline the importance of the choice of the moment for the changeover to the new monetary system, which can only be understood in terms of the monetary, political and economic circumstances described above. Portugal was by no means a rich industrialized country that could opt for gold for the benefits that it afforded in carrying out high-value transactions. On the contrary, it was a poor country, lacking the capacity to mint its own currency on any grand scale, and this was why its economy was largely non-monetarized¹². Furthermore, the need to make small, frequent payments at the level of its chief productive sector, agriculture, meant that the "entrepreneurial farming class" preferred silver to gold, since it enabled it to reduce transaction costs¹³.

¹¹ Cf. Reis (1995), Mendonça (1996), Esteves and Ferramosca (2000) and Reis (2002).

¹² Cf. Bordo and Schwartz (1995) and Reis (1995).

¹³ We are thinking particularly of the Port wine producers in the Douro valley, with close ties to the market, who were constantly dealing with the problems of paying workers in gold coinage. For each pound sterling that was converted into silver they were forced to pay one hundred and sixty réis discount, a manifestly high amount, given the sums involved.

By adopting the gold standard early on, the country was clearly distancing itself from the prevailing tendency to demonetise gold that existed in Spain, Naples and Holland, and other states, while simultaneously excluding the option of following France's bimetallic system. The choice of the moment to institute the gold monometallic system in Portugal is also interesting in that the decision was taken almost twenty years before the leading European countries shifted to the gold standard. It was left to Germany, the second largest economic power in Europe to start this change at international level, when, in 1872, it abandoned silver in favour of gold, also as the result of monetary reform¹⁴.

Since they were commercially dependent on Germany and were in close geographical proximity to it, Sweden, Denmark and Norway quickly followed suit, joining the gold standard in 1873 as part of the Scandinavian Monetary Union¹⁵. In a proper chain reaction, Holland and the countries in the Latin Monetary Union were also drawn towards gold monometallism. France, which in 1873 restricted the free minting of silver, definitively adhered to the gold standard in 1878, along with Belgium and Switzerland¹⁶. At the end of the 19th century Spain was the only country in Europe to retain non-convertible paper money, although it had given up bimetallism in 1883.

The gold standard originally developed more or less spontaneously, for historical reasons or due to political-ideological, commercial or financial influences, at a national level on the basis of countries individual choices. Nevertheless, as the legal tender of silver lost its importance and became increasingly discarded as a monetary standard, the gold standard eventually emerged in the 1890s as the world standard, and is referred to in the literature as the classical gold standard. It ended up by operating as an authentic international monetary system between 1880 and 1914, at which time it entered into decline as a result of the shocks of the First World War¹⁷.

But none of the factors responsible for the emergence of the gold standard as the international monetary system quite fits the events that led to Portugal's decision in 1854¹⁸. If we list the chief elements that played some part in the generalized shift to

¹⁴ Cf. Gallarotti (1995) and Eichengreen and Flandreau (1995).

¹⁵ Cf. Henriksen and Koergard (1995).

¹⁶ The decision by France to discontinue the free minting of silver was known as "the crime of 1873". Cf. Flandreau (1996).

¹⁷ Cf. Bordo (1993) and Bourget, Figliuzzi and Zenou (2002).

¹⁸ Cf. Reis (1990) and Reis (1995).

the gold standard during the 1870s and '80s, we find it hard to see that any of them were decisive in the process of Portugal's adherence to the new monetary system.

In the first place, Portugal's adherence to the gold standard was not favoured by technical issues¹⁹. When Portugal joined the gold monometallic system, the authorities were striving to supply a currency of acceptable quality and in sufficient quantity to facilitate low-value transactions, largely because of the Casa da Moeda's (national mint) technical limitations, since its economy was far less monetised in relation to those of most European countries. In these circumstances, questions of a technical nature were not determinant in the process of Portugal's adherence to the gold standard.

Second, there is nothing to lead one to conclude that Portugal's adoption of the gold standard was related to a "gold ideology" prevailing in the country or, more specifically, that it was associated with the role played by an "urban-industrial class", or any other social group²⁰. It was only later, after the Paris Conference of 1867, that this ideology was to influence other countries to adhere to the gold standard²¹.

Third, it is hard to see that, in the Portuguese case, the adoption of gold as a monetary standard could have been the result of being "dragged along" in the wake of certain other countries' adhesion, with others following suit. When Portugal decided to adhere to gold monometallism, only Great Britain was using this system. The fact that this country was a dominant economic power was not enough to trigger the chain reaction observed twenty years later, when most countries ended up by joining the gold standard, drawn into it by German policy or the French decision²².

Finally, Portugal's joining was not determined by financial reasons, which are sometimes held to be one of the main factors determining the change to gold monometallism at international level. The adoption of the gold standard could also be related to reducing the costs of loans on the international capital markets, where it would operate as a sign of financial credibility²³. The change to a gold monometallic system would make it possible to obtain funds more cheaply on the capital markets, especially on the London market, but it would also help to overcome any problems in attracting external financing. However, there is no good reason to suppose that one of the factors responsible for Portugal's adhesion to the gold standard would have been easier access

¹⁹ Most countries would later benefit from the introduction of steam technology in the minting of coinage. Cf. Redish (1990).

Cf. Reis (1995).

²¹ Cf. Gallarotti (1995) and Meissner (2002).

 ²² Cf. Reis (1995), Bordo and Eichengreen (1998) and Meissner (2002).
 ²³ As a "good housekeeping seal of approval". Cf. Bordo and Rockoff (1996).

to the international capital markets; but this does not mean that it was not useful at a later stage²⁴.

The problem observed in the 1850s in attracting outside finance, particularly for building railway lines, was mostly related to the lack of credit guarantees, and not really to the kind of monetary system; Spain, for instance, with its bimetallist, nonconvertible system, managed to attract more capital.

As we cannot attribute a determining role to any of the factors responsible for the emergence of the international gold standard in Portugal's decision, taken in 1854, we have to conclude that, besides the monetary, political and economic circumstances analysed earlier, the country's adherence to the model followed by Great Britain, was encouraged by a set of specific circumstances, certain facets of which once again have considerable singularity.

First of all, the change to the new system was facilitated by (a) its low implementation cost, relative to the charges that would have resulted from the adoption of a silver monometallism, (b) the fall of the international price of gold, (c) the widespread circulation of gold coinage within Portugal, as mentioned above, and (d) the fact that there was a significant inflow of British gold coins, coming from Brazil, due to the repatriation of capital²⁵.

Reis (1995), sees the 1854 decision as a consequence "of accidents of History", and a purely natural response to the monetary chaos obtaining in the Portuguese economy at the end of the 1840s. But when Portugal decided to implement the gold standard, it was already virtually governed by it, and so it was not a matter of choosing an ideal monetary system model, but, rather, a system that would be workable and with lower transaction costs. Portugal chose to follow the British model because it worked well, it could guarantee gold coinage and silver small change for carrying out large and small transactions. The relatively extensive outflow of silver in the Portuguese economy may also explain the early adherence of Portugal to the gold standard and, at the same time, the somewhat delayed adoption of it by other countries.

²⁴ Cf. Reis (1995).

²⁵ Cf. Bordo and Schwartz (1995), Reis (1995) and Mata and Valério (1993).

3. Some Features of the Functioning of the Gold Standard in Portugal

The functioning of the gold standard monetary system in Portugal basically reproduces the characteristics of the British model of gold monometallism, even though, in practice, there was a certain withdrawal from what had been envisaged. The divergences were not enough, however, to prevent the gold standard from working well in Portugal for nearly 37 years, a longer spell than the so-called classical gold standard period (1880 to 1914).

The articles in the law of 29 July 1854 contained all the classical rules for the operating of the gold standard monetary system. The Portuguese accounting unit became established solely in terms of gold, at a parity of 1.626 mg of fine gold per real, the equivalent of 1.7735 mg of gold alloy of 916 2/3 per real. This definition illustrates the close proximity to the British model in that the alloy used by Great Britain was chosen, and not that used in France's bimetallist system, which was 900 per thousand. It was also established that bank notes would be freely convertible into gold.

Private individuals could take any gold they had to the Casa da Moeda to be freely coined, after which operation it could be exchanged, at no extra cost, for legal currency, unless it weighed over one kilogram, in which case it would be liable to a tax of one thousand réis. Copper and silver coins became a means for subsidiary payment, and were minted exclusively by the State, with a face value greater than the market one, and with a legal tender restricted to five thousand $r\acute{e}is$ per transaction²⁶.

During the period in which the gold standard was in force in Portugal, the money supply was made up of imported British sovereigns and half-sovereigns which, contrary to other foreign gold coins, remained legal tender, but they were accepted at par and not overvalued, as had happened up to the introduction of the new monetary system. They increased considerably in number as a result of the positive balance of payments situation, due largely to loans obtained on the international market and the capital flows from emigrants' remittances²⁷.

The position of Portugal in terms of external payments meant that its economy became highly dependent on the evolution of the political, social and economic situation in Brazil, and on its main financial partner, Great Britain.

 $^{^{26}}$ Cf. Reis (1995), Mendonça (1996) and Esteves and Ferramosca (2000). 27 Cf. Mata and Valério (1995).

Monetary dependence on the outside world was nothing new, but in the new monetary context obtaining in Portugal it began to take on greater importance²⁸. Portugal was not merely before a gold standard, it was confronted by a sterling gold standard, given the key role played by the sovereign and half-sovereign in monetary circulation²⁹. Among the various negative aspects that were to arise from that situation, "wounded national pride" is conspicuous, due to the possibility of the Portuguese economy becoming even more dependent on that of Britain. In addition to this, the fact that the English Mint was guided by more rigorous standards of weight and alloy in currency coinage, and that it immediately got rid of all non-standardized coins, increased fears of a possible tendency for the more worn and lighter coins to be introduced into Portugal, causing its currency reserves often to be composed of "weak" coinage³⁰.

One of the most important features of the gold standard in Portugal, besides its tight relationship of monetary dependence vis-à-vis British gold coinage, was the fact that it embraced a monetary rule or mechanism of credible commitment, on the basis of which attempts were made over the years to restrict, or even sanction, the actions of the monetary authorities. The rule of maintaining a fixed price for gold in terms of national currency may be seen as a mechanism of credible commitment whose aim would be to prevent the authorities from embarking on inconsistent monetary and budgetary policies³¹.

The rule of the gold standard could also be regarded as a type of contingency rule, or a rule with escape clauses, which could be evoked in exceptional circumstances due to outside causes, beyond the responsibility of the monetary authorities. They were pledged to keep the prices of their currency fixed in terms of gold, except in the wake of clearly understood upsets, such as a major war, a severe financial crisis or a shock in terms of trade³².

At international level, the underlying principle consists of maintaining the free convertibility into gold at the established par value. In this context, the commitment by the various countries to maintain a fixed price for gold should have ensured fixed exchange rates. As a result, the use of monetary and budgetary policy to achieve domes-

²⁸ In 1854 British gold coins accounted for 56% of the money supply, and in 1890, one year before the gold standard was abandoned, it comprised 74%. Cf. Sousa (1991), Mata and Valério (1993). ²⁹ Cf. Reis (1995).

³⁰ Idem.

³¹ The same could be inferred for the case of Portugal making the provisions of the 1854 law its basis. Despite the persistence of successive budget deficits. Cf., among others, Bordo (1993), Bordo and Kydland (1995) and Bordo and Schwartz (1997).

tic goals was subordinated to the maintenance of gold convertibility. Monetary policy could be used to pursue domestic aims only within the gold points which represented a system of exchange rates similar to that of target zones³³.

In the period 1880 to 1914, exchange rate fluctuations were very small, especially in the central countries, thus revealing the high level of stability of exchange rates in the period when the classical gold standard was in operation³⁴. Even though the exchange rates strayed quite often from the par value, infringements of the gold points and devaluations were nonetheless rare. With the credible adoption of gold convertibility, countries undertook to keep exchange rates stable, not to follow a policy of gradual inflation and to return to the par value for the exchange rate after any shock that temporarily forced to suspend convertibility³⁵.

In the case of Portugal, the gold standard functioned well until 1891, apart from during the financial crisis of 1876, a period when the government ordered a moratorium of three months, which included a two-month suspension of gold convertibility for bank notes. The government further sought to avert the banking crisis of 1891, supporting the Bank of Portugal by supplying a million sovereigns, but to no avail. Apart from this occasion, everything seems to indicate that the principle of free gold convertibility for the Portuguese currency at a fixed price functioned without problems until 1891, when it was abandoned, even though the classical gold standard was to last until the outbreak of the First World War³⁶.

For 37 years Portugal experienced a situation of fixed exchange rates, with the currency pegged to gold. The sovereign/real parity remained unchanged from 1854 to 1891³⁷. This was the basis on which the gold standard monetary system in Portugal provided a stable nominal anchor and a credible commitment mechanism, even though the monetary authorities violated the gold points.

Exchange stability within the gold points was respected, by and large, while Portugal remained within the international gold standard, although there was some foreign exchange volatility in the sovereign/real relation. This was sometimes expressed

³² Cf. Grossman and Van Huyck (1988), Eichengreen (1994), Bordo and Schwartz (1995) and Bordo and Kydland (1995).

Target zone. Cf. Bordo and Kydland (1995) and Bordo and MacDonald (1997).

³⁴ Similar results were also found for the growth of the monetary base and currency stock and for longterm interest rates, which were low and stable for the same period. See Bloomfield (1959) and Bordo and Jonung (2001).

³⁵ Cf. Bordo and Kydland (1995).

³⁶ For suggestive evidence, see Bordo and Schwartz (1995) and Aceña and Reis (2000).

³⁷ Cf. Bordo and Schwartz (1995).

in the breach of the import and export point of gold³⁸. The gold standard in Portugal thus represented an appreciable level of exchange rate stability, and one that grew with the passage of time, as can be seen from the lower number of violations of the gold points.

However, the context of exchange rate stability afforded by the gold standard from 1860 until the end of convertibility, in June 1891, notwithstanding, the Bank of Portugal pursued an active monetary policy, with frequent violations of the "rules of the game" by only using its discount rate sporadically to maintain foreign exchange reserves³⁹. This situation, aggravated by a steady exit of gold, was expressed in problems of maintaining the proportion between the fiat money and the metal reserves that were regularly reduced at a worrying rate.

In these circumstances it was only possible to maintain the commitment mechanism to the international gold standard rule in a credible manner by continually resorting to borrowing from London, which enabled gold and gold coins to be imported in sufficient amounts to re-establish the proportion between the bank notes in circulation and the reserves guaranteeing them⁴⁰. The use of instruments was to some extent inverted. Only in the last resource was the discount rate increased, the preferred option being foreign borrowing. In the case of the Bank of Portugal, upholding the credibility of the commitment to the Portuguese currency's gold convertibility crucially relied on cooperation between the central banks, although the monetary authorities often broke the "rules of the game".

But if the strict monetary discipline of the gold standard provided an overall picture of nominal stability, the period when Portugal adopted it was characterized by unrelenting deficits in the trade balance and persistent negative balances in the public accounts. This was not unrelated to the adoption of a number of "modernization" policies, associated with the creation of economic and social infrastructures.

Despite all this, until 1890, Portugal managed to obtain long-term loans, both at home and abroad, to cope with the trade deficit⁴¹. In addition, the country succeeded in

³⁸ Cf. Esteves and Ferramosca (2000). The violation of the export gold point is largely explained by the succession of high deficits observed in the balance of trade that had to be paid abroad. The violation of the import point seems to have been justified by the existence of a significant correspondence between the number of periods when this occurred and the movements of gold with Great Britain. The study by these authors further suggests that the width of the fluctuation band between the two points was fixed, on average, at around 2.1% of parity. The export gold point, however, was wider compared with the import gold point.

⁹ Cf. Reis (2002).

⁴⁰ Idem.

⁴¹ Cf. Bordo e Schwartz (1995).

compensating for its negative trade balance by means of revenue from the remittances of emigrants in Brazil and earnings from Portuguese investments abroad, which were significant enough to achieve a series of balance of payments surpluses. In spite of Portugal being a debtor country in terms of current transactions, it remained a regular importer of gold, unlike other peripheral countries, and this situation allowed it to sustain the credibility of its commitment to convertibility. Public accounts deficits could be financed by borrowing from the markets, with an inflow of gold sufficient to maintain convertibility also being allowed⁴².

In the long-run, meanwhile, the accumulation of these balances in the public accounts, along with those in the trade balance, made the abandoning of the gold standard inevitable when the 1890-1892 crisis struck. The early 90s were marked by a number of problems that led to a widespread lack of confidence, provoking the collapse of the Portuguese gold standard.

Brazil was undergoing a period of serious social and political instability following the abolition of slavery in 1888, and the end of the monarchy, a year later. The Brazilian crisis had the effect of severely reducing emigrants' remittances which made it hard to prop up the gold standard system⁴³. One of the factors that fed the stock of Portuguese gold thus disappeared⁴⁴. In 1890 and 1891 alone remittances fell 20% and 40%, respectively. Portugal also got itself embroiled in a diplomatic conflict with Great Britain, which led to the British ultimatum of January 1890, while, at the same time, the Baring Brothers crisis, the Portuguese government's chief London Bank, further worsened an already delicate economic situation. The beginning of 1891 saw the recurrence of political and social instability, in the wake of a failed attempt to establish a Republic. Between January and April of that year, currency reserves fell by a half.

Added to all this, an unsuccessful attempt to issue an external loan to obtain international liquidity resulted in a run on the banks to exchange notes for gold coins; when the monetary authorities were unable to meet this the abandoning of the gold standard was inevitable. There followed a period of monetary instability and flexible exchange rates, due to the suspension of the free gold convertibility of the currency on 9 May 1891. Exactly the same decision was taken by all the other countries after 1913, when the massive shocks of the Great War caused the international gold standard to enter into a state of collapse.

⁴² Cf. Mata e Valério (1995).

⁴⁴ Cf. Reis (2000).

Gold coins were either hoarded or exported, and the money supply largely took the form of bank notes. During and immediately after the War, Portugal suffered a period of high inflation and economic difficulties. The money supply was increased several times, following borrowing by the State from the Bank of Portugal to finance (monetise) the gaping budget deficits. The devaluation of Portugal's currency, the escudo, introduced to replace the real in 1911, was relatively moderate during the War, but it accelerated sharply between 1919 and 1924. The Bank of Portugal's gold reserves were far too low to cope with any run on the bank, should the Portuguese currency see its gold convertibility re-established⁴⁵.

It seems that the possibility of restoring the gold standard was never formally given up by the Portuguese monetary authorities⁴⁶. For this, the importance of relations between Portugal and Great Britain, which went back to gold in April 1925, and the international prestige of the gold standard for fostering price and exchange rate stability had considerable weight. But the project was never seriously considered, and so a definitive stabilization of the exchange rate was only achieved in July 1931. This situation led to the adoption of a gold-exchange standard, following the recommendations of the 1922 Geneva Conference, under which full convertibility of the Portuguese currency could be restored relative to the British currency, convertible into gold, albeit at a devalued parity.

The gold escudo was defined as weighing 0.0739 gm of gold with a purity of 900/1000, the equivalent of a parity of 110 escudos to the pound sterling. For this, the Bank of Portugal was obliged to keep reserves of gold, foreign currency or other foreign assets convertible into gold, corresponding to at least 30% of its monetary liabilities. As the inflationary effects of the monetisation of the public deficits were still being felt, strict limits were imposed on the issue of notes intended to cover the government's financing requirements⁴⁷.

But if Portugal was the first country to join Great Britain in adhering to the international gold standard system, it was the last to restore the full convertibility of its currency, which is once again surprising, since it was returning to gold at a time when the beginning of an exceptionally turbulent period for the functioning of the international monetary system was imminent⁴⁸. This return raises some questions. Why did

⁴⁵ Cf. Mata and Valério (1995) and Santos (1995).

⁴⁷ Cf. Kock (1982) and Santos (1995).

⁴⁸ Cf. Macedo, Eichengreen and Reis (1995), Santos (1995) and Reis (1995).

the authorities re-establish the gold standard when the instability of the international financial situation was already clear? Why did the decision to go back to a monetary system based on gold take so long, when the escudo had been practically stable since 1924?

The full re-establishment of the convertibility of the Portuguese currency in 1931 was part of a global policy, the first step of which was to stabilize the budget. With a political system of dictatorship and the control of the public finances firmly established, the conclusion of Salazar's reforms with a return to the gold standard was also designed to attract foreign capital, so that Portugal could face the problems of international payments⁴⁹. Portugal was going back to gold when other countries were leaving it.

The suspension of the pound sterling's gold convertibility on 21 September 1931, as a consequence of the effects of the failure of the *Kreditanstalt* and the German banking crisis, brought about the collapse of the monetary system between the wars⁵⁰. The countries that maintained important trading relations with Great Britain were forced to abandon the gold standard. This occurred in Portugal, which suspended the gold convertibility of its currency following the British decision, just 82 days after its introduction.

The Portuguese monetary authorities then decided to peg the escudo to sterling, and a fixed exchange regime operated in Portugal from 1931 to 1938⁵¹. The importance of the trading relations with Great Britain and the fact that most of Portugal's external assets were denominated in pounds, explain the decision to anchor the escudo to the pound sterling. Pegging the escudo to the British currency was a way of ensuring the stability of the Portuguese monetary unit that would function as a close substitute for the gold standard.

After the Second World War, in 1949, the escudo was pegged to the dollar. Even though it was only in 1962 that Portugal joined the IMF, it can still be said that it saw the same period of fixed exchange as the Bretton Woods system until the early 1970s.

⁴⁹ Cf. Mata (1987), Santos (1995) and Mata and Valério (1995).

⁵⁰ Cf. Crabbe (1989), Bourget, Figliuzzi and Zenou (2002) and Hetzel (2002).

⁵¹ Cf. Banco de Portugal (1932), Bordo and Santos (1995) and Santos (1995).

4. Inflation and Prices under the Gold Standard

In order to find out about the characteristic of price and inflation stationarity under different monetary systems, let us suppose a very simple macroeconomic model.

Let us take a product equation, (1.1), where current values are determined in accordance with a Phillips curve. A simple supply of this type is also often called a Lucas supply curve, where p_{t-1} represents the anticipation of prices. Price behaviour is given by equation (1.2). In this equation, the constant is a useful variable enabling us to take into account the technological evolution registered in the economy and, further, the type of markets that characterize it. The presence of lagged prices expresses a partial adjustment relation. The last part of the equation incorporates the effects of global excess demand. Finally, equation (1.3) shows the behaviour of the amount of money in circulation. Besides the constant, it contains one component of partial adaptation and another that expresses what may be termed the "endogeneity" of its behaviour. The variables are expressed in logarithms.

$$y_t = y + \gamma \cdot (p_t - p_{t-1}) \tag{1.1}$$

$$p_{t} = \beta_{C} + \beta_{0} \cdot p_{t-1} + \beta_{1} \cdot (y_{t} - y)$$
 (1.2)

$$m_{t} = \alpha_{C} + \alpha_{0} \cdot m_{t-1} + \alpha_{1} \cdot p_{t-1}$$
 (1.3)

Substituting (1.2) in (1.1) we get, after simplifying,

$$p_{t} = \frac{\beta_{C}}{1 - \beta_{1} \cdot \gamma} + \frac{\beta_{0} - \beta_{1} \cdot \gamma}{1 - \beta_{1} \cdot \gamma} \cdot p_{t-1}$$

$$(1.4)$$

Reorganizing (1.3) in terms of prices and substituting in (1.4), we get the following expression for prices

$$p_{t} = \frac{\beta_{C}}{1 - \beta_{1} \cdot \gamma} + \frac{\beta_{0} - \beta_{1} \cdot \gamma}{1 - \beta_{1} \cdot \gamma} \cdot \left(\frac{1}{\alpha_{1}} \cdot m_{t} - \frac{\alpha_{0}}{\alpha_{1}} \cdot m_{t-1} - \frac{\alpha_{C}}{\alpha_{1}}\right)$$
(1.5)

While equation (1.4) interprets the behaviour of prices, only considering the real part of the economy, equation (1.5) shows price behaviour in terms of the real and monetary part of the economy.

We move on to compare the two states of the economy that we are interested in, an economy with a convertible currency and an economy with a non-convertible currency, and analyse the consequences of the descriptions of these two states.

In the convertible currency situation, it is reasonable to assume that prices react to demand and will be flexible in the manner $\beta_0 = 0^{52}$. At the same time, we feel it is also reasonable to consider that productivity evolution in a competitive market will lead to $\beta_0 < 0$. Deflationary pressure is obvious, unless we see equation (1.6), which we get from (1.4),

$$p_{t} = \frac{\beta_{C}}{1 - \beta_{1} \cdot \gamma} - \delta \cdot p_{t-1}$$
 (1.6)

where
$$\delta = \frac{\beta_1 \cdot \gamma}{1 - \beta_1 \cdot \gamma}$$
.

The two components that constitute the prices behaviour have negative values. If prices show high flexibility, then $\beta_1 \to 1$, and so $\delta \to 0$. But regardless of the situation, prices are far from displaying a unit root in their behaviour. We also see that (1.6) expresses the absence of a "buffer effect" of prices that is normally given by the inertia $(0 < \beta_0 < 1)$ of its behaviour.

The situation in an economy with non-convertible currency is different. The parameters β_C and β_0 have quite different values. We may imagine $\beta_C > 0$ as a result of behaviours more remote from competitive ones. The presence of inertia in the evolution of prices that characterizes these systems can also lead to the situation of β_0 =1. As a result, in this extreme case, instead of (1.6), we now have

$$p_t = \frac{\beta_C}{1 - \beta_1 \cdot \gamma} + p_{t-1} \tag{1.7}$$

The rate of inflation $(p_t - p_{t-1})$ now takes a positive constant value because of the new characteristics of the economy. The presence of a unit root in price evolution is obvious.

So far we have confined our analysis to the real part of the economy. We want to introduce the monetary part. But before doing so, it is useful to clarify the signification of α_c in (1.3). In fact, its value can be decomposed into

$$\alpha_C = \overline{y} + \alpha_v \tag{1.8}$$

thereby interpreting the effect of long-term growth of the economy on monetary circulation (\bar{y}) and the correction to the behaviour of the velocity of money circulation

⁵² The "clearing markets" hypothesis.

 $(\alpha_{\rm u})$. But, in actual fact, this behaviour should only be taken in "managed currency" systems. There is no point in considering (1.8) in convertible currency systems.

In accordance with (1.5) we can admit that in convertible currency systems prices need not necessarily fall. For that, it is enough that α_C is sufficiently high. But this value in such systems may be taken as random⁵³. If it depends on the production of a precious metal and the relative price structure in large economies, then in small economies we must add the international circulation of precious metals that is established in these economies. This behaviour will dictate an increased likelihood of the absence of a unit root in the behaviour of prices in small economies that are relatively open to large economies.

We may look at the case of economies whose currency is non-convertible. In this case we have the hypothesis of "managed currency" behaviour. The concept of exogenous money supply $\overline{m_t}$ is now introduced, and the equality of equilibrium between money demand and supply, $m_t = \overline{m_t}$. Equations (1.5) and (1.7) thus undergo a slight change

$$p_{t} = \frac{\beta_{C}}{1 - \beta_{1} \cdot \gamma} + \left(\frac{1}{\alpha_{1}} \cdot \overline{m}_{t} - \frac{\alpha_{0}}{\alpha_{1}} \cdot m_{t-1} - \frac{\alpha_{C}}{\alpha_{1}}\right)$$
(1.9)

This behaviour highlights the positive tendency in the growth of prices as a result of decisions on the money supply that over-value full employment product growth or that over-correct foreseeable reductions in the velocity of money circulation (or by default increases in this velocity). An economy with policies geared to maintaining full employment and which penalizes restrictions on liquidity, could lead to a continuous rise in prices, as mentioned above.

We find from (1.6), (1.7) and (1.9) that the behaviour of prices is substantially different in the two systems discussed here⁵⁴. It is interesting to note that in the case of non-convertible currency we move straightaway from prices to a regular behaviour of the rate of inflation.

As mentioned above, we conclude that there is no point in taking inflation rate characteristics, in terms of mean values and standard deviation, to compare the per-

⁵³ Which does not mean that some authors have not tried to endogenize the behaviour of the monetary supply of precious metals. See the studies by Barro (1979), Rockoff (1984) and McCallum (1989). Despite the result found by Barsky (1987).

formances of the two systems⁵⁵. On the contrary, we should compare periods (or economies) within a convertible currency system using the statistical characteristics of prices and, for a non-convertible currency system, we should use the inflation rate characteristics.

We have used simulated values to illustrate the consequences of not respecting this principle. We simulated a series of 150 observations, using only the last 101 values (from 50 to 100). The series of random values, u_t , was created as the probabilistic value in accordance with the Normal (0,1), for the values that are generated by a uniform distribution⁵⁶. The price series in the convertible currency system is given by $P_t^C = u_t$, and in a non-convertible currency system by $P_t^{NC} = P_{t-1}^{NC} + u_t + 0.4 \cdot T_t$, where $P_1^{NC} = 1$. The price series show mean values equal to 100. We repeated the simulation 500 times, so that the mean price or inflation rate is the mean of these means, and the standard deviation the mean of the standard deviations. The coefficient of variation is given by the division of this last by the value obtained for the mean. The values are found in Table 1.

Table 1: Simulated Results

_	Mean	Standard De- viation	Coefficient of Variation
P^C	100	1.00	0.010
$\dot{m{P}}^C$	≈ 0	0.014	123.38
$P^{C} P^{NC}$	100	34.00	0.34
\dot{P}^{NC}	0.013	0.004	0.301

As we can see, the system to be regarded as the most stable depends on the kind of variable chosen for comparison. If we take the inflation rate, though with a lower mean of inflation rates, the convertible currency system shows the highest value for the coefficient of variation. The relative uncertainty is thus much greater in convertible systems. Precisely the opposite is found if we take prices. The most stable system now is that of currency convertibility. It does not make sense to compare the gold standard with the later systems on the basis of the same variable, that is, the inflation rate, as

⁵⁵ Lee Craig and Spencer (1995) draw attention to the phenomenon of international integration of prices under the gold standard, linking it to a lower rate of inflation. This integration does not take the same form with national non-convertible currency.

⁵⁶ In terms of the RATS econometric program, u = %invnormal (\%uniform(0,1)).

Bordo and Kydland (1995) and Bordo and Kydland (1997) did for some countries, following the earlier results obtained by Basrky (1987). In the same way as the test by Alogoskoufis and Smith (1991) and Alogoskoufis (1992) on the growth of the persistence of the gold standard inflation for the following systems is deprived of meaning.

5. The Gold Standard in Portugal: some indicators

5.1. General Indicators

The characterization of the gold standard period in Portugal is displayed in a comparative form in Tables 2 and 3. We have included in these tables the Bretton Woods period from 1949 to 1972, and the subsequent period up to the EMU, from 1973 to 1998. The values included are the mean (μ) of the variable indicated there and the standard deviation (σ) of that variable.

Table 2: Values for Prices and Inflation

	010 2. 1 41405 101	THEOD and minute	011
Period	μ. P	σ_{P}	σ_P
1855-1891	0.0019	0.0604	0.0600
1855-1913	0.0039	0.0508	0.0850
1949-1972	0.0233	0.0228	0.1622
1973-1998	0.1299	0.0612	1.0840

Table 3: Values for Product and Money

Period	$\overset{\mu}{Q}$	${}^{\sigma}\overset{\cdot}{Q}$	$\stackrel{\mu}{M}$	$\overset{\circ}{M}$
1855-1891	0.0195	0.0663	0.0327	0.0467
1855-1913	0.0142	0.0566	0.0287	0.0433
1949-1972	0.0492	0.0317	0.0694	0.0464
1973-1998	0.0275	0.0342	0.1439	0.0703

The results are not very different from those found in Cooper (1982), Bordo (1993), Bordo and Santos (1995) and Bordo and Jonung (2001). Although the rate of inflation was lower during the first period (0.2%), the standard deviation for inflation reached a higher value during the gold standard than during Bretton Woods.

However, as we have said, the comparison in terms of nominal stability⁵⁷, where the gold standard is concerned, should be made using prices, and not the inflation rate. Bearing this in mind, we can see how the gold standard period was one of great price

stability. Its standard deviation was 1/3 of that occurring during B-W. As we expected, product growth was substantially greater during B-W, at almost 5% as against nearly 2%, during the gold standard. There was also less product stability during this period⁵⁸. With respect to the money supply, we should note lower growth under the gold standard and instability of such growth in the period following Bretton Woods. In short, we may conclude that the nominal stability during the gold standard contrasts with the real stability of the Bretton Woods period.

5.2. Series Stationarity Study

Before moving on to the study of the modelling of the gold standard period, we should examine the characteristic of stationarity of the series involved. Besides the most current augmented Dickey-Fuller tests for unit root⁵⁹, in which we follow the methodology proposed by Hamilton (1994), we performed other calculations, namely: the KPSS stationarity test⁶⁰; finding the limit values for ρ from the t_{ADF} test, at the level of 90%, in accordance with Stock (1991); Bhargava's R₁ e R₂ ratios (1986), with the random walk null hypothesis against the alternative of stationarity, with and without a constant, respectively; and, finally, the corrected ADF test, DFGLS, in accordance with Graham et al. (1996) and DFGLU, in accordance with Elliot (1999). In the KPSS test we used the lags obtained in the first ADF test that eliminate the auto-correlation problem by means of the LM test. The asterisks have the usual meaning of rejection of H0, *** at 1%, ** at 5% and * at 10%, except for the KPSS test, where *** means nonrejection of stationarity at 10%.

The results are given in Tables 4 and 5, below.

⁵⁷ Accepting that prices are stationary.

⁵⁸ Reis (2000) mentions the phenomenon of real instability in periphery countries during the gold standard as reflecting the asymmetry of this system.

⁵⁹ Statistics $t_{0} = 1$ and N· (ρ - 1), where N is the number of observations. Cf. Dickey and Fuller (1979), Phillips (1987) and Phillips and Perron (1988).

⁶⁰ Cf. D. Kwiatkowski and Shin (1992).

Table 4: Unit Root and Stationarity Tests, 1854-91

Test	Product	Prices	Money
$t_{ ho=1}$	-4.107** (T)	-4.317***	- 2.323 (T)
$N \cdot (\rho - 1)$	-23.67**(T)	- 21.79***	-23.22**(T)
KPSS	0.083***(T)	0.113***	0.053***(T)
$Stock\left(ho _{m,M} ight)$	[-, 0.876]	[-, 0.839]	[0.853, 1.035]
R_1	-	0.9898**	0.2319
R_2	1.000**	-	-
DFGLS	-2.790*	- 3.204***	-1.742
DFGLSU	-3.022*	- 3.404***	-1.842

Table 5: Unit Root and Stationarity Tests., 1854-1913

Test	Product	Prices	Money
$t_{ ho=1}$	-2.385(T)	-3.92**(T)	- 2.331 (T)
$N \cdot (\rho - 1)$	-11.56(T)	-23.77**(T)	-7.99(T)
KPSS	1.015(T)	0.282(T)	0.621(T)
$Stock\left(\rho_{m},M\right)$	[0.846, 1.035]	[-, 0.904]	[0.832, 1.018]
R_{I}	-	0.353	0.2079
R_2	0.3321	-	-
DFGLS	-1.625	- 3.170**	-0.151
DFGLSU	-2.103	- 3.265**	-2.166

Regarding Product and Prices in the 1854-91 period, all the tests indicate that we should accept the stationarity of the respective series. The results are not quite so clear with respect to Money: one test excludes the presence of a unit root and another does not exclude stationarity. All the others correspond to a rejection of stationarity. One reason for these results may lie in the limit value to the right of ρ , a value very close to the unit.

As we said at the outset, we have a second gold standard period that lasted from 1891 to 1913. In this period of "extended gold standard", only Prices can be taken as stationary. Product and Money are clearly not stationary. During this period, Prices still have the characteristic appropriate for the convertible currency system.

In the light of these results, in terms of the construction of VAR models, we may opt for a model with variables on levels, for the first period. For the second, we may choose a VAR model with variables on levels or with variables on first differences⁶¹ including, where necessary, an ECM term⁶². Since we are also interested in comparing the results, we have chosen a VAR model on levels for the second period. As we shall see, special care is taken with the stationarity of the models obtained.

GEMF- FEUC 22

.

⁶¹ Since the first difference for Product and Money are stationary variables.

⁶² Which means that we are estimating a VECM model.

6. A VAR model for 1854-91 and 1854-1913

Moving on to the study of a VAR model with Product (Q), Prices (P) and Money (M)⁶³, the model considered is of the type

$$\mathbf{A}(L) \cdot \mathbf{x}_{t} = \mathbf{A}_{0} + \mathbf{e}_{t} \tag{2.1}$$

where

$$\mathbf{x}_{t} = \begin{bmatrix} Q \\ P \\ M \end{bmatrix} \tag{2.2}$$

is the vector of the endogenous variables, \mathbf{A} (L) the matrix of coefficients of the phase differences of \mathbf{x}_t , \mathbf{A}_0 the vector of the model's constants, and \mathbf{e}_t the vector of errors with the normal I.I.D. characteristics.

To select the order for the VAR model we used Akaike, $(AIC = N \cdot log | \Omega | + 2 \cdot (k_{UR} \cdot K))^{64}$ and Schwarz $(SBC = N \cdot log | \Omega | + k_{UR} \cdot K \cdot log(N))$ indicators, as well as a likelihood ratio test (LR) in accordance with the correction proposed by Sims (1980). The values obtained are given in Table 6. The value in brackets in the "LR" column is the significance level of the value of χ^2 of order 9.

Lags AIC **SBC** LR **AIC SBC** LR -569.6 -510.3 -1001.0 -922.1 4 -571.7 -526.09.936 (0.356) -1005.9 -945.1 10.111 (0.341) 3 -585.7 -539.1 -1013.8 -952.5 -595.2 -562.5 -1020.1 -977.2 6.085 (0.731) 9.658 (0.379) -599.4 -566.1 -1019.5 -976.2 -610.5 -591.5 6.855 (0.652) -1034.5 -1009.7 2.206 (0.988) 1

Table 6: Selection of the VAR order 1854-1891 and 1854-1913

As we can see, those two indicators and the LR test point in the same direction: reject K = 4 against K = 3, K = 3 against K = 2 and finally K = 2 against K = 1. The model that we are going to retain is thus of order 1. As Table 7 shows, the root modules are below the unit, and so the model is stationary.

of the unconstrained model and the VAR order, respectively.

GEMF- FEUC 23

_

 $^{^{63}}$ Q represents the per capita GDP at 1990 prices; P the implicit deflator of GDP 100 in 1990; and M represents the per capita M1 monetary stock. All the variables have been converted into logarithms. 64 Where N, k_{UR} and K represent the number of observations, the number of parameters for each equation

Table 7: Roots of the Characteristic Polynomial, 1854-1891 and 1854-1913

Root	Module	Root	Module
0.95544	0.95544	0.97275	0.97275
0.33190 - 0.023i	0.3327	0.80776	0.80776
0.33190 + 0.023i	0.3327	0.39223	0.39223

Employing the Choleski decomposition, we estimated the error variance decomposition of each variable in terms of their individual contribution. The results for the fiftieth observation are given in Table 8.

Table 8: Variance Decomposition – 50th Observation

Influence of:	Q	P	M	Q	P	M
Product	88.2	9.3	2.5	79.8	18.3	1.9
Prices	81.2	17.8	1.0	62.8	31.3	5.9
Money	55.8	6.0	38.2	43.2	3.2	53.6

We have to stress the influence of Product and Prices on Product and Prices. Money plays little part in explaining the errors of these variables. Note, too, the importance of Money and Product on Money itself. This behaviour may be explained by the fact that, in fact, the money is based on the production of metal and on fiduciary behaviour, which latter is dictated by the evolution of production.

6.1. The Study of Shocks on the Model Variables

Continuing with the Choleski decomposition, we show in Figures 1 and 2 below the effects of shocks (standard deviation of each estimation) on each variable⁶⁵.

As the models estimated are stationary (Table 7), the impulses resulting from shocks tend to become null with the passage of time. Analysis of these models should therefore lead us to choose a maximum period for which we can carry out a study on the effects of such shocks. For this we have chosen a period of ten years.

Graphic analysis of the effects of shocks shows some similarities, but also differences, in the two models.

A shock to a Product:

— has immediate deflationary effects, but after 3 or 4 years the effect is virtually null;

⁶⁵ We used the RATS monteva2.prg program, which applies the methodology indicated in Sims and Zha (1999). Below, another RATS program is used, montezha.prg, applying the same methodology to the case of an above-identified model.

— has long-lasting effects on Product and Money. After 10 years Product and Money still register 1/3 and 36% of the percentage value of the shock on the Product, in the first model, and 27% and 30% in the second model⁶⁶.

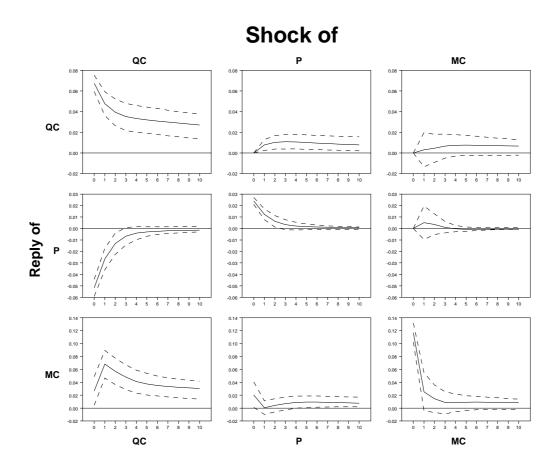


Figure 1: Standard Deviation Shocks (Choleski), 1854-91

We can see what is happening when there is a shock to Prices:

- its effects on Product and Money are important. After 10 years these variables still registered 39% and 42% of the percentage value of the shock on Prices, in the first model, and 44% and 20%, in the second model;
- its effects on Prices themselves are very different in the two models. In the first model, at the end of the 10 year period, the effect is 0.16% of the initial shock, and

GEMF- FEUC 25

-

⁶⁶ This result differs from that obtained by Bordo (1993) using a VAR model with an inflation rate and product variation rate, where supply shocks also affect inflation. For an explanation of this "strange result", see Keating and Nye (1991) and Bayoumi and Eichengreen (1992). Bayoumi and Bordo (1998), too, failed to get the results expected for the case of the USA, contrary to what happened for the United Kingdom.

in the second it is 22%. We may say, then, that in one case the effects were nullified quickly, while in the other this took longer.

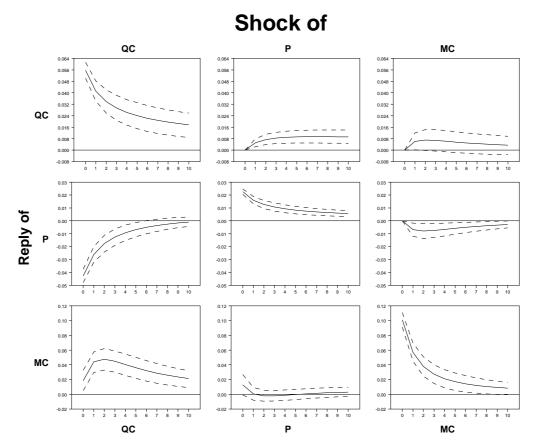


Figure 2: Standard Deviation Shocks (Choleski), 1854-1913

Finally, we can look at the reactions to a monetary shock:

— in both models, the effects on Prices vanish very quickly, while on Product and Money they are more persistent. After 10 years, the effects on these last two variables are 4.1% and 4.5% of the initial percentage shock on Money, in the first model, and 2% and 5%, in the case of the second model, respectively;

— the deflationary effect of a growth of money, in the second model, is odd, to say the least, especially in the years close to the shock.

The results found for shocks to products can also be regarded as increases in the demand for coined metal, and the results obtained here are in agreement with the analysis by Barro (1979) and McCallum (1989), for the short-term, and also with Rockoff (1984), from the long-term perspective.

Two differences in the behaviour of the two models should be stressed: the effects of Price shock on Prices themselves, and the effects of a Money shock on Prices. In the model restricted to the gold standard: the effects on Prices of a shock to Prices themselves are quickly annulled – which does not happen in the other model; and a shock to Money has positive effects on Prices, which, however, tend to disappear quickly – while in the other model, we find deflationary effects⁶⁷. Another feature of shocks, in either model, relates to the fact that, in the first model, Product variations are always accompanied by slightly higher Money variations, which does not happen in the second model. This behaviour ought to mean that in a small economy, like that of Portugal, the positive evolution of a Product is accompanied by a Money evolution motivated by a requirement related to circulation or even reserves (or net wealth held).

Having analysed the impulses on variables, in the two models, it seems to us that they indicate a confirmation of gold standard behaviours in the case of the first model, that is, in the case of the model restricted to the exclusive gold standard period. This is why our analysis now on focuses solely on this period, and thus on the first model.

The results obtained above enable us to give some general characteristics for the gold standard period in Portugal. In this period, Product, Prices and Money are stationary variables. This means that no matter what the shock to each of them, it would end up being annulled, and thus it would leave no permanent effects. In terms of macroeconomic behaviour, we found that the shocks to the Product have very persistent effects on the Product itself and on the Money. Prices, too, have positive effects on Product and Money, although less important than shocks to the Product. Finally, the effects of shocks in the Money supply are not felt in Prices, and are felt in the product and itself, but extremely weakly. The endogeneity of money and the behaviour of prices in a reality that is international are thus emphasized in this model of the Portuguese economy for the period 1854-1891.

6.2. Analysis of Supply, Demand and Monetary Shocks

These results may be regarded as confirming the classical hypothesis of supply shocks $(\varepsilon_{S,t})$ which overwhelmingly affect the product and demand shocks $(\varepsilon_{D,t})$, or

⁶⁷ Bordo and Redish (1993) draw attention to deflationary policies in periods of non-convertibility as a way of resolving credibility problems.

monetary shocks $(\varepsilon_{M,t})$, which are exerted on prices and not on production. The errors of equation (2.1), instead of presenting the usual structure in a Choleski decomposition,

$$\begin{bmatrix} e_{Q,t} \\ e_{P,t} \\ e_{M,t} \end{bmatrix} = \begin{bmatrix} g_{11} & 0 & 0 \\ g_{21} & g_{22} & 0 \\ g_{31} & g_{32} & g_{33} \end{bmatrix} \cdot \begin{bmatrix} \varepsilon_{Q,t} \\ \varepsilon_{P,t} \\ \varepsilon_{M,t} \end{bmatrix}$$
(2.3)

may take another form⁶⁸, where we define supply shocks as being exerted solely on production, demand shocks on prices, and nominal shocks that are exerted via a monetary equilibrium equation. The Equation (2.4) expresses this behaviour,

$$\begin{bmatrix} e_{Q,t} \\ e_{P,t} \\ e_{M,t} \end{bmatrix} = \begin{bmatrix} 1 & 0 & 0 \\ 0 & 1 & 0 \\ g_{31} & g_{32} & 1 \end{bmatrix} \cdot \begin{bmatrix} \varepsilon_{S,t} \\ \varepsilon_{D,t} \\ \varepsilon_{M,t} \end{bmatrix}$$

$$(2.4)$$

This definition of shocks has become generally accepted. But although the idea is promising, it cannot be sustained. Equation (2.4) implies an over-identification of order 1 of the matrix **G** which is clearly rejected by a probability ratio test: $\chi^2 = 63.465$.

Within the possible definitions of shocks, and bearing in mind the results obtained earlier, we eventually chose a model where the matrix $\mathbf{G} = \mathbf{G}^*$ took the following form

$$\begin{bmatrix} e_{Q,t} \\ e_{P,t} \\ e_{M,t} \end{bmatrix} = \begin{bmatrix} 1 & g_{12} & g_{13} \\ 0 & 1 & 0 \\ 0 & 0 & 1 \end{bmatrix} \cdot \begin{bmatrix} \varepsilon_{S,t} \\ \varepsilon_{D,t} \\ \varepsilon_{M,t} \end{bmatrix}$$
(2.5)

The likelihood ratio test leads to the non-rejection of the null hypothesis for a constraint implied in Equation (2.5), its value was $\chi^2 = 0.598$ (0.439), where the respective significance level is in brackets.

Using the above decomposition, we again supposed shocks of the magnitude of the standard deviations associated with the estimation of the model. The results are given in Figure 3.

⁶⁸ Sims-Bernanke decomposition. Cf. Bernanke (1986).

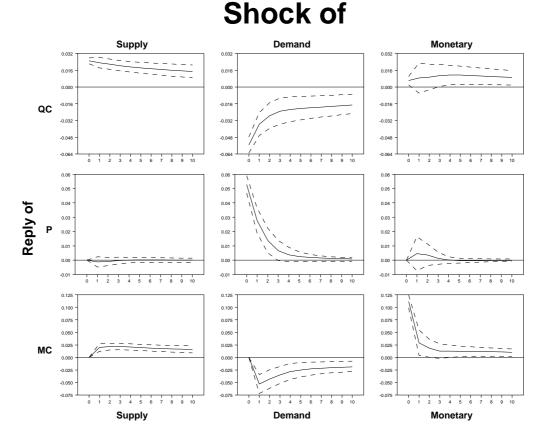


Figure 3: Standard Deviation Shocks (Sims-Bernanke), 1854-91

We given a brief description of the results obtained. Supply shocks do not affect Prices⁶⁹ and have lasting positive effects on Product and Money. After 10 years, the effects on production and Money are still 60% and 64% of the initial percentage supply shock. Demand shocks have deflationary effects on the Product and Money which are disappear relatively quickly. The effects of a demand shock on Prices meant that by the 3rd year less than 1/10 of the initial shock was registered, and the effects disappeared swiftly⁷⁰. Monetary shocks have positive effects on all the variables in the model, although these effects quickly disappeared with time⁷¹. The maximum effect on production occurred after 3 years and represents 9.5% of the initial monetary shock. It is interesting to see that a joint supply and demand shock is neutral. If the results are deflationary on the Product, in the first 3 years, and on Prices, in the first 4 years, these

Cf. Dowd (1993).

GEMF- FEUC 29

_

⁶⁹ It might be better to say that their effect is small and fleeting. Falling into what we could call an example of beneficial deflation.

Dibooglu (1998), using a model of a similar type to that used here, supports the temporary growth of the effectiveness of demand shocks, which eventually accompanied the evolution of monetary systems.
 Which seems to support those who defend convertible systems as a way of achieving price stability.

quickly converge to symmetrical values, nullifying any effect of these shocks in the medium term.

Better confirmation of the appropriate application of the principles of the classical economics of the gold standard would be impossible to find. But this does not mean that we would uphold the old notion of the equilibrium and smoothness of such a system⁷². In our ideas and, why not say so, too, in our culture, demand policies and monetary policies hold an important position. Indeed, they either had harmful effects under the gold standard, or they had no significant impact at all. It seems to us that Mundell (1995) and Bordo and Eichengreen (1998) are equally correct when they attribute the disasters of inappropriate policies to the policies themselves, or to the actual system. The gold standard did not allow the use of the policies we have seen above. It was able to exist because it corresponded to the political consensus of those represented in the governments that really held power⁷³.

7. Conclusion

Thirty-seven years of convertibility, apart from the three-month moratorium in 1876, demonstrate, for a peripheral country like Portugal, that the adoption of the gold standard in 1854, alone in following the example of Great Britain, was the right decision, and a practical one, given the chaos of the country's monetary situation. Even though the factors that motivated it were obviously different from those which, two decades later, led most other countries to adhere to the disciplinary rigour of that monetary system.

Remittances from emigrants and the ability to borrow on the markets enabled Portugal to become a net importer of gold, which was a crucial factor for maintaining the gold convertibility of the Portuguese currency. All this came to an end in 1891, when the country was unable to secure loans abroad and its monetary reserves were extremely depleted, largely thanks to the crisis in Brazil, the source of most of the emigrants' earnings, and the monetary authorities had no choice but to adopt a system of a flexible exchange rate for non-convertible paper money.

Portugal returned to gold in 1931, but at a devalued parity. In any case, this return lasted a brief 82 days. As had happened in 1891, suspension of convertibility again resulted from an international financial crisis. This act demonstrated the willing-

⁷² The classical position of Bloomfield (1959) on these aspects is well known.

ness of the authorities to peg the monetary unit to international benchmark currencies in an effort to achieve a situation of macroeconomic stability. But times had changed and so had the requirements of economic policy. Our work has shown that it would have been impossible for that system to continue.

The gold standard period for Portugal was, therefore, from 1854 to 1891, although certain of its macroeconomic characteristics remained in place until 1913. The performance of the system in Portugal, compared with subsequent systems, was not much different, on the whole, form that experienced by other countries.

Prices between 1854 and 1891 were stationary, that is to say, they exhibited the characteristics that was expected of the gold standard at the outset. In an international market like the gold standard, a small economy, such as that of Portugal, has absolutely no chance of controlling the money supply, and international competition would drive towards single prices. We can thus see the absence of inertia in the actual behaviour of prices, which was not observed for the large important economies in the international context. Similarly, we can find in the modelling of supply, demand and monetary shocks, an illustration of the "classical" position of economics. But his last outcome also represents the reason why the gold standard could not exist after 1945. A world that began to demand State intervention through demand policies and monetary policy initiatives with the aim of achieving full employment is not compatible with the gold standard.

References

- Aceña, P. M., and J. Reis (2000), "Introduction" in Monetary Standards in the Periphery, Paper, Silver and Gold, 1854-1933, ed. by Aceña, P. M., and J. Reis, pp. 1-17, Macmillan Press, London.
- Alogoskoufis, G. S. (1992), "Monetary Accomodation, Exchange Rate Regimes and Inflation Persistence", Economic Journal, 102, 461-80.
- Alogoskoufis, G. S., and R. Smith (1991), "The Phillips Curve, the Persistence of Inflation and the Lucas Critique: Evidence from Exchange-Rate Regimes", American Economic Review, 81, 1254-73.
- Andrade, J. S. (2003), "Régimes Monétaires et Théorie Quantitative du Produit Nominal (1854-1998)", Estudos do GEMF, Faculdade de Economia da Univ. de Coimbra.
- Banco de Portugal (1932), Relatório do Conselho de Administração do Banco de Portugal, Gerência do 20 Semestre de 1931. Imprensa Nacional, Lisboa.

⁷³ Cf. Frieden (1992).

- Barghava, A. (1986), "On the Theory of Testing for Unit Roots in Observed Time Series", Review of Economic Studies, LIII 369-84.
- Barro, R. (1979), "Money and the Price Level Under the Gold Standard", Economic Journal, 89, 13-33.
- Barsky, R. (1987), "The Fisher Hypothesis and the Forecastability and Persistence of Inflation", Journal of Monetary Economics, 19, 3-24.
- Batista, D., C. Martins, M. Pinheiro, and P. Reis (1997), "New Estimates for Portugal's GDP, 1910-1958", História Económica, Banco de Portugal, 7.
- Bayoumi, T., and B. Eichengreen (1992), "Economic Performance Under Alternative Exchange Rate Regimes: Some Historical Evidence", Discussion paper, Univ. of California at Berkeley, Berkeley.
- Bayoumi, T., and M. Bordo (1998), "Getting pegged: comparing the 1879 and 1925 resumptions", Oxford Economic Papers, 50, 122-49.
- Bernanke, B. (1986), "Alternative Explanations of Money-Income Correlation", Carnegie-Rochester Conference Series on Public Policy, 25, 49-100.
- Bloomfield, A. (1959), Monetary Policy under the International Gold Standard: 1880-1914. Federal Reserve Bank of New York, Nova Iorque.
- Bordo, M. (1993), "The Gold Standard, Bretton Woods and Other Monetary Regimes: A Historical Appraisal", FRB of St.L, Economic Review, 75, 123-91.
- Bordo, M., and A. Redish (1993), "Maximizing Seignorage Revenue during Temporary Suspensions of Convertibility: A Note", Oxford Economic Papers, 45, 157-68.
- Bordo, M., and A. Schwartz (1995), "Taxas de Câmbio Fixas Enquanto Regra Contingente em Países Centrais e Periféricos - Evidência do Período 1880-1990", in Convertibilidade Cambial, Conferência Comemorativa do 140º Aniversário da Adesão de Portugal ao Padrão Ouro, ed. by J. B. Macedo, B. Eichengreen, and J. Reis, pp. 27-100. Banco de Portugal e Fundação Luso-Americana para o Desenvolvimento, Lisboa.
- (1997), "Monetary Policy Regimes and Economic Performance: The Historical Record", Working Paper 6201, National Bureau of Economic Research.
- Bordo, M., and B. Eichengreen (1998), "The Rise and Fall of a Barbarous Relic: the role of gold in the international monetary system", Working Paper 6436, National Bureau of Economic Research.
- Bordo, M., and F. Kydland (1995), "The Gold Standard as a Commitment Mechanism", in Economic Perspectives on the Gold Standard, ed. by B. E. T. Bayoumi, and M. Taylor. Cambridge University Press, Cambridge.
- (1997), "The Gold Standard as a Rule (1995)", in The Gold Standard in Theory and History, ed. by B. Eichengreen, and M. Flandreau, pp. 99-128. Routledge, London, 2nd edition.
- Bordo, M., and F. T. dos Santos (1995), "Portugal and the Bretton Woods International Monetary System", in International Monetary System in Historical Perspective, ed. by J. Reis, pp. 181-208. Macmillan, London.
- Bordo, M., and H. Rockoff (1996), "The Gold Standard as a Good Housekeeping Seal of Approval", Journal of Economic History, 56, 389-428.
- Bordo, M., and L. Jonung (2001), "A Return to the Convertibility Principle? Monetary and Fiscal Regimes in Historical perspective, the International Evidence", in Monetary Theory as a Basis for Monetary Policy, ed. by A. Leijonhufvud. Macmillan, London.
- Bordo, M., and R. MacDonald (1997), "Violations of the "Rules of the Game" and the Credibility of the Classical Gold Standard, 1880-1914", Working Paper 6115, National Bureau of Economic Research.

- Bourget, J., A. Figliuzzi, and Y. Zenou (2002), Monnaies et systuemes monétaires. Bréal, Rosny, 9th edition.
- Cooper, R. (1982), "The Gold Standard: Historical Facts and Future Prospects", Brookings Papers on Economic Activity, I, 1-45.
- Crabbe, L. (1989), "The International Gold Standard and U. S. Monetary Policy from World War I to the New Deal", Federal Reserve Bulletin, 423-42.
- D. Kwiatkowski, P. C. B. Phillips, P. S., and S. Shin (1992), "Testing the Null Hypothesis of Stationarity Against the Alternative of a Unit Root: How Sure Are We That Economic Time Series Have a Unit Root?", Journal of Econometrics, 54, 159-78.
- Dibooglu, S. (1998), "The Incidence and Effects of Macroeconomic Disturbances under Alternative Exchange Rate Systems: Evidence since the Classical Gold Standard", International Review of Economics and Finance, 7, 225-41.
- Dickey, D., and W. Fuller (1979), "Distribution of the Estimators for Time Series Regressions with a Unit Root", Journal of the American Statistical Association, 74, 427-31.
- Dowd, K. (1993), "The Viability of an "Indirectly Convertible" Gold Standard: Reply", Southern Economic Journal, 60, 501-4.
- Eichengreen, B. (1994), International Monetary Arrangements for the 21st Century. The Brookings Institution, Washington, D.C.
- ——— (1999), A Globalização do Capital, Uma História do Sistema Monetário Internacional. Editorial Bizâncio, Lisboa, tradução da obra original Globalizing Capital, A History of the Internacional Monetary System. Princeton University Press, 1996.
- Eichengreen, B., and M. Flandreau (1995), "A Geografia do Padrão Ouro", in Convertibilidade Cambial, Conferência Comemorativa do 140º Aniversário da Adesão de Portugal ao Padrão Ouro, ed. by J. B. de Macedo, B. Eichengreen, and J. Reis, pp. 145-85. Banco de Portugal e Fundação Luso-Americana para o Desenvolvimento, Lisboa.
- Elliot, G. (1999), "Efficient Tests for a Unit Root When the Initial Observation is Drawn from its Unconditional Distribution", International Economic Review, 40, 767-83.
- Esteves, R., and F. Ferramosca (2000), "O Mecanismo dos Câmbios em Padrão Ouro. Estabilidade Cambial e Violações dos Pontos de Ouro, 1854-1891", Working paper, Faculdade de Economia da Univ. do Porto.
- Flandreau, M. (1996), "The French Crime of 1873: An Essay on the Emergence of the International Gold Standard, 1870-1880", Journal of Economic History, 56, 862-
- Frieden, J. A. (1992), "The Dynamics of International Monetary Systems: International and domestic Factors in the Rise, Reign, and Demise of the Classical Gold Standard", in Coping with Complexity in the International System, ed. by J. Snyder, and R. Jervis, pp. 137-162. Westview Press, Boulder, Colorado.
- Gallarotti, G. (1995), The Anatomy of an International Monetary Regime: The Classical Gold Standard 1880-1904. Oxford University Press, Nova Iorque.
- Graham Elliott, T. Rothenberg and J. Stock (1996), "Efficient Tests for an Autoregressive Unit Root", Econometrica, 64, 813-36.
- Grossman, H., and J. B. V. Huyck (1988), "Sovereign Debt as a Contingent Claim: Excusable Default, Repudiation, and Reputation", American Economic Review, 78,
- Hamilton, J. (1994), *Time Series Analysis*. Princeton University Press, Princeton.

- Henriksen, I., and N. Koergard (1995), "The Scandinavian Currency Union 1875-1914", in International Monetary System in historical Perspective, ed. by J. Reis, pp. 91-112. Macmillan, London.
- Hetzel, R. (2002), "German Monetary History in the First Half of the Twentieth Century", Federal Reserve Bank of Richmond Economic Quarterly, 88, 1-35.
- Keating, J., and J. Nye (1991), "Permanent and Transitory Shocks in Real Output: Estimates from Nineteenth Century and Postwar Economics", Working Paper 160, Washington University, Washington.
- Kock, M. H. (1982), A Banca Cental. Translation of 1974 4th edition, with Notes by Álvaro Ramos Pereira, Banco de Portugal, Lisboa.
- Lee Craig, D. F., and T. Spencer (1995), "Inflation and Money Growth under the International Gold Standard, 1850-1913", Journal of Macroeconomics, 17, 207-26.
- Macedo, J. B., B. Eichengreen, and J. Reis (1995), "Convertibilidade e Estabilidade Cambial Numa Perspectiva Histórica", in Convertibilidade Cambial, Conferência Comemorativa do 140º Aniversário da Adesão de Portugal ao Padrão Ouro, ed. by J. B. de Macedo, B. Eichengreen, and J. Reis, pp. 19-26. Banco de Portugal e Fundação Luso-Americana para o Desenvolvimento, Lisboa.
- Mata, E. (1987), Câmbios e Política Cambial na Economia Portuguesa 1891-1931. Sá da Costa, Lisboa.
- Mata, E., and N. Valério (1993), História Económica de Portugal Uma Perspectiva Global. Editorial Presença, Lisboa.
- (1995), "Estabilidade Monetária, Disciplina Orçamental e Desempenho Económico em Portugal Desde 1854", in Convertibilidade Cambial, Conferência Comemorativa do 140º Aniversário da Adesão de Portugal ao Padrão Ouro, ed. by J. B. de Macedo, B. Eichengreen, and J. Reis, pp. 259-84. Banco de Portugal e Fundação Luso-Americana para o Desenvolvimento, Lisboa.
- McCallum, B. (1989), Monetary Policy: Theory and Policy. Macmillan Pub. Co., Nova
- Meissner, C. M. (2002), "A New World Order: Explaining the Emergence of the Classical Gold Standard", Working Paper 9233, National Bureau of Economic Research.
- Mendonça, A. (1996), "The Introduction of the Gold Standard in Portugal", in Ensaios de Homenagem a Manuel Jacinto Nunes, ed. by I. U.T.L. U.T.L., Lisboa.
- Mundell, R. (1995), "The Future of the Exchange Rate System", Economic Notes, 24, 453-78.
- Nunes, A. B., E. Mata, and N. Valério (1989), "Portuguese Economic Growth, 1833-1985", Journal of European Economic History, 18, 291-330.
- Phillips, P. (1987), "Time Series Regression with a Unit Root", Econometrica, 55, 277-301.
- Phillips, P., and P. Perron (1988), "Testing for a Unit Root in Time Series Regression", Biometrika, 75, 335-46.
- Redish, A. (1990), "The Evolution of the Gold Standard in England", Journal of Economic History, 50, 789-805.
- Reis, J. (1990), "A Evolução da Oferta Monetária Portuguesa 1854-1912", Série história económica, Banco de Portugal.
- (1995), "Portugal: O Primeiro a Aderir ao Padrão-Ouro, Julho 1854", in Convertibilidade Cambial, Conferência Comemorativa do 140º Aniversário da Adesão de Portugal ao Padrão Ouro, ed. by J. B. de Macedo, B. Eichengreen, and J. Reis, pp. 203-29. Banco de Portugal e Fundação Luso-Americana para o Desenvolvimento, Lisboa.

- (2000), "The Gold Standard in Portugal, 1854-91", in Monetary Standards in the Periphery, Paper, Silver and Gold, 1854-1933, ed. by P. M. Aceña, and J. Reis, pp. 69-111. Macmillan, London.
- (2002), "An "Art", not a "Science"?, Central Bank Management in Portugal under the Gold Standard, 1854-1891", Working Paper, May, Banco de Portugal.
- Rockoff, H. (1984), "Some Evidence on the Real Price of Gold, Its Costs of Production, and Commodity Prices", in A Retrospective on the Classical Gold Standard, 1821-1931, ed. by M. Bordo, and A. Schwartz, pp. 613-44. Chicago University Press, Chicago.
- Santos, F. T. (1995), "O Último a Aderir ao Padrão-Ouro, Julho-Setembro 1931", in Convertibilidade Cambial, Conferência Comemorativa do 140º Aniversário da Adesão de Portugal ao Padrão Ouro, ed. by J. B. de Macedo, B. Eichengreen, and J. Reis, pp. 235-58. Banco de Portugal e Fundação Luso-Americana para o Desenvolvimento, Lisboa.
- Sims, C. (1980), "Macroeconomics and Reality", Econometrica, 48, 1-48.
- Sims, C., and T. Zha (1999), "Error Bands for Impulse Responses", Econometrica, 67,
- Sousa, R. (1991), "Money Supply in Portugal 1834-1891", Estudos de Economia, 12, 19-41.
- Stock, J. (1991), "Confidence Intervals for the Largest Autoregressive Root in U.S. Macroeconomic Time Series", Journal of Monetary Economics, 28, 435-59.

ESTUDOS DO G.E.M.F.

(Available on-line at http://gemf.fe.uc.pt)

- N.º 1 How the Gold Standard Functioned in Portugal: an analysis of some macroeconomic aspects
 - António Portugal Duarte e João Sousa Andrade

- N.º 7 Testing Gibrat's Law: Empirical Evidence from a Panel of Portuguese Manufacturing Firms
 - Blandina Oliveira e Adelino Fortunato
- N.º 6 Régimes Monétaires et Théorie Quantitative du Produit Nominal au Portugal (1854-1998)
 - João Sousa Andrade
- N.º 5 Causas do Atraso na Estabilização da Inflação: Abordagem Teórica e Empírica Vítor Castro
- N.º 4 The Effects of Households' and Firms' Borrowing Constraints on Economic Growth
 - Maria da Conceição Costa Pereira
- N.º 3 Second Order Filter Distribution Approximations for Financial Time Series with Extreme Outliers
 - J. Q. Smith e António A. F. Santos
- N.º 2 Output Smoothing in EMU and OECD: Can We Forego Government Contribution? A risk sharing approach
 - Carlos Fonseca Marinheiro
- N.º 1 Um modelo VAR para uma Avaliação Macroeconómica de Efeitos da Integração Europeia da Economia Portuguesa
 - João Sousa Andrade

2002

- N.º 8 Discrimination des facteurs potentiels de croissance et type de convergence de l'économie portugaise dans l'UE à travers la spécification de la fonction de production macro-économique. Une étude appliquée de données de panel et de séries temporelles
 - Marta Simões e Maria Adelaide Duarte
- N.º 7 Privatisation in Portugal: employee owners or just happy employees?
 -Luís Moura Ramos e Rita Martins
- N.º 6 The Portuguese Money Market: An analysis of the daily session Fátima Teresa Sol Murta
- N.º 5 As teorias de ciclo políticos e o caso português
 - Rodrigo Martins
- $N.^{\circ}4$ Fundos de acções internacionais: uma avaliação de desempenho
 - Nuno M. Silva
- $N.^{\circ}$ 3 The consistency of optimal policy rules in stochastic rational expectations models
 - David Backus and John Driffill
- $N.^{\circ}$ 2 The term structure of the spreads between Portuguese and German interest rates during stage II of EMU
 - José Soares da Fonseca
- $N.^{\circ}\,1$ O processo desinflacionista português: análise de alguns custos e benefícios
 - António Portugal Duarte

- $N.^{\circ}\,14$ Equity prices and monetary policy: an overview with an exploratory model
 - Fernando Alexandre e Pedro Bação
- N.º 13 A convergência das taxas de juro portuguesas para os níveis europeus durante a segunda metade da década de noventa
 - José Soares da Fonseca

- N.º 12 Le rôle de l'investissement dans l'éducation sur la croissance selon différentes spécifications du capital humain.
 - Adelaide Duarte e Marta Simões
- N.º 11 Ricardian Equivalence: An Empirical Application to the Portuguese Economy Carlos Fonseca Marinheiro
- N.º 10 A Especificação da Função de Produção Macro-Económica em Estudos de Crescimento Económico.
 - Maria Adelaide Duarte e Marta Simões
- N.º 9 Eficácia da Análise Técnica no Mercado Accionista Português Nuno Silva
- N.º 8 The Risk Premiums in the Portuguese Treasury Bills Interest Rates: Estimation by a cointegration method
 José Soares da Fonseca
- N.º 7 Principais factores de crescimento da economia portuguesa no espaço europeu Maria Adelaide Duarte e Marta Simões
- N.º 6 Inflation Targeting and Exchange Rate Co-ordination Fernando Alexandre, John Driffill e Fabio Spagnolo
- N.º 5 Labour Market Transition in Portugal, Spain, and Poland: A Comparative Perspective
 - Paulino Teixeira
- N.º 4 Paridade do Poder de Compra e das Taxas de Juro: Um estudo aplicado a três países da UEM
 - António Portugal Duarte
- N.º 3 Technology, Employment and Wages
 - John T. Addison e Paulino Teixeira
- N.º 2 Human capital investment through education and economic growth. A panel data analysis based on a group of Latin American countries
 - Maria Adelaide Duarte e Marta Simões
- N.º 1 Risk Premiums in the Porutguese Treasury Bills Interest Rates from 1990 to 1998. An ARCH-M Approach
 - José Soares da Fonseca

- N.º 8 Identificação de Vectores de Cointegração: Análise de Alguns Exemplos
 - Pedro Miguel Avelino Bação
- N.º 7 Imunização e M-quadrado: Que relação?
 - Jorge Cunha

Estudos a	lo GEMF
N.º 6	Eficiência Informacional nos Futuros Lisbor 3M - Nuno M. Silva
N.º 5	Estimation of Default Probabilities Using Incomplete Contracts Data - J. Santos Silva e J. Murteira
N.º 4	Un Essaie d'Application de la Théorie Quantitative de la Monnaie à l'économie portugaise, 1854-1998 - João Sousa Andrade
N.º 3	Le Taux de Chômage Naturel comme un Indicateur de Politique Economique? Une application à l'économie portugaise - Adelaide Duarte e João Sousa Andrade
N.º 2	La Convergence Réelle Selon la Théorie de la Croissance: Quelles Explications pour l'Union Européenne? - Marta Cristina Nunes Simões
N.º 1	Política de Estabilização e Independência dos Bancos Centrais - João Sousa Andrade
1999	
N.º 9	Nota sobre a Estimação de Vectores de Cointegração com os Programas CATS in RATS, PCFIML e EVIEWS - Pedro Miguel Avelino Bação
N.º 8	A Abertura do Mercado de Telecomunicações Celulares ao Terceiro Operador: Uma Decisão Racional? - Carlos Carreira
N.º 7	Is Portugal Really so Arteriosclerotic? Results from a Cross-Country Analysis of Labour Adjustment - John T. Addison e Paulino Teixeira
N.º 6	The Effect of Dismissals Protection on Employment: More on a Vexed Theme - John T. Addison, Paulino Teixeira e Jean-Luc Grosso
N.º 5	A Cobertura Estática e Dinâmica através do Contrato de Futuros PSI-20. Estimação das Rácios e Eficácia Ex Post e Ex Ante - Helder Miguel C. V. Sebastião
N.º 4	Mobilização de Poupança, Financiamento e Internacionalização de Carteiras - João Sousa Andrade
N.º 3	Natural Resources and Environment

- Adelaide Duarte

 $N.^{\underline{o}}$ 2

L'Analyse Positive de la Politique Monétaire - Chistian Aubin

N.º 1	Economias de Escala e de Gama nos Hospitais Públicos Portugueses: Uma
	Aplicação da Função de Custo Variável Translog

- Carlos Carreira

1998

N.º 11	Equilíbrio Monetário no Longo e Curto Prazos - Uma Aplicação à Economia
	Portuguesa

- João Sousa Andrade
- N.º 10 Algumas Observações Sobre o Método da Economia
 - João Sousa Andrade
- N.º 9 Mudança Tecnológica na Indústria Transformadora: Que Tipo de Viés Afinal?
 - Paulino Teixeira
- N.º 8 Portfolio Insurance and Bond Management in a Vasicek's Term Structure of Interest Rates
 - José Alberto Soares da Fonseca
- N.º 7 Financial Innovation and Money Demand in Portugal: A Preliminary Study Pedro Miguel Avelino Bação
- N.º 6 The Stability Pact and Portuguese Fiscal Policy: the Application of a VAR Model
 - Carlos Fonseca Marinheiro
- N.º 5 *A Moeda Única e o Processo de Difusão da Base Monetária* José Alberto Soares da Fonseca
- N.º 4 La Structure par Termes et la Volatilité des Taux d'intérêt LISBOR José Alberto Soares da Fonseca
- N.º 3 Regras de Comportamento e Reformas Monetárias no Novo SMI João Sousa Andrade
- N.º 2 *Um Estudo da Flexibilidade dos Salários: o Caso Espanhol e Português* Adelaide Duarte e João Sousa Andrade
- N.º 1 Moeda Única e Internacionalização: Apresentação do Tema João Sousa Andrade

- N.º 9 Inovação e Aplicações Financeiras em Portugal
 - Pedro Miguel Avelino Bação
- N.º 8 Estudo do Efeito Liquidez Aplicado à Economia Portuguesa
 - João Sousa Andrade

N.º 7	An Introduction to Conditional Expectations and Stationarity - Rui Manuel de Almeida
N.º 6	Definição de Moeda e Efeito Berlusconi - João Sousa Andrade
N.º 5	A Estimação do Risco na Escolha dos Portafólios: Uma Visão Selectiva - António Alberto Ferreira dos Santos
N.º 4	A Previsão Não Paramétrica de Taxas de Rentabilidade - Pedro Manuel Cortesão Godinho
N.º 3	Propriedades Assimptóticas de Densidades - Rui Manuel de Almeida
N.º 2	Co-Integration and VAR Analysis of the Term Structure of Interest Rates: an empirical study of the Portuguese money and bond markets -João Sousa Andrade e José Soares da Fonseca
N.º 1	Repartição e Capitalização. Duas Modalidades Complementares de Financiamento das Reformas - Maria Clara Murteira
1996	
N.º 8	A Crise e o Ressurgimento do Sistema Monetário Europeu - Luis Manuel de Aguiar Dias
N.º 7	Housing Shortage and Housing Investment in Portugal a Preliminary View - Vítor Neves
N.º 6	Housing, Mortgage Finance and the British Economy - Kenneth Gibb e Nile Istephan
N.º 5	The Social Policy of The European Community, Reporting Information to Employees, a U.K. perspective: Historical Analysis and Prognosis - Ken Shackleton
N.º 4	O Teorema da Equivalência Ricardiana: aplicação à economia portuguesa - Carlos Fonseca Marinheiro
N.º 3	O Teorema da Equivalência Ricardiana: discussão teórica - Carlos Fonseca Marinheiro
N.º 2	As taxas de juro no MMI e a Restrição das Reservas Obrigatórias dos Bancos - Fátima Assunção Sol e José Alberto Soares da Fonseca
N.º 1	Uma Análise de Curto Prazo do Consumo, do Produto e dos Salários - João Sousa Andrade