CONTRIBUTED PAPER



Check for updates

Mountain gorillas benefit from social distancing too: Close proximity from tourists affects gorillas' sociality

Raquel F. P. Costa^{1,2} | Valéria Romano^{3,4} André S. Pereira^{5,6} Andrew MacIntosh 7,8 Jordan D. A. Hart⁵ Misato Hayashi^{1,9}

Correspondence

Raquel F. P. Costa, 444-1336 Aichi ken, Takahama shi, Kuretake cho 1-1-14, Japan.

Email: raquel.f.p.costa2022@gmail.com

Funding information

Japan Society for the Promotion of Science, Grant/Award Numbers: #15H05709, #16H06283, 22F22011, JP17H06381 in #4903; Leading Graduate Program in Primatology and Wildlife Science, Kyoto University

Abstract

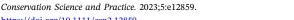
Gorilla tourism supports the protection of its ecosystem, benefiting humans and wildlife populations living therein. Assessing to what degree the presence and proximity of tourists affect wildlife aids long-term benefits. Because wild animals might see human activities as stressors, we hypothesized that the increased presence and proximity of tourists leads to immediate changes in gorilla social cohesion. We constructed social networks from association rates before, during, and after tourist visits, and when tourists were very close $(\leq 3 \text{ m})$ or close (> 3 m) to them. Our analysis focused on this distance threshold (\leq 3 m and >3 m) because the 7 m rule, enforced by the national park, was violated 84% of the time. We showed that gorillas spent more time in closer association after tourists arrived and when tourists were <3 m away from gorillas. Immediate changes were detected in the number of individuals close to each other, the time they spent together and the distance of an individual to all others, indicating that gorillas might increase social cohesion because they perceive tourists as a risk. These results highlight the need to enforce the

Valéria Romano and André S. Pereira contributed equally. The order of these authors was decided by the number of World Cups finals reached by the author's home countries in professional female football.

In a post-pandemic era, as the natural parks re-open to visitors across the globe, our manuscript has the potential to become a landmark work to the understanding of modern forms of conservation, bringing the attention of scientists, local authorities, and tourists to the potential consequences of tourism on wild animals' behavior and on risk for zoonotic spillover. Because we aim to reach specialists and non-specialists alike, we wrote the manuscript in a way suitable for a broad audience.

This is an open access article under the terms of the Creative Commons Attribution License, which permits use, distribution and reproduction in any medium, provided the original work is properly cited.

© 2022 The Authors. Conservation Science and Practice published by Wiley Periodicals LLC on behalf of Society for Conservation Biology.



¹Research Department, Japan Monkey Center, Inuyama, Aichi, Japan

²Primate Cognition Research Group, Centre for Philosophy of Science of the University of Lisbon, Lisbon, Portugal

³Université de Strasbourg, CNRS, IPHC UMR 7178, Strasbourg, France

⁴IMBE, Aix Marseille Univ., Avignon Univ., CNRS, IRD, Marseille, France

⁵Centre for Research in Animal Behaviour, University of Exeter, Exeter, UK

⁶Research Centre for Anthropology and Health, Department of Life Sciences, University of Coimbra, Coimbra, Portugal

⁷Inuyama Campus, Kyoto University Wildlife Research Center, Inuyama, Japan

⁸Institute for Liberal Arts and Sciences, Kyoto University, Kyoto, Japan

⁹Chubu Gakuin University, Kakamigahara, Japan

tourism guidelines (maximum of eight people per group, including park staff; minimum distance of 7 m) to ensure the sustainable success of gorilla tourism.

KEYWORDS

coping mechanism, gorilla tourism, habituated wild gorillas, human-animal interactions, risk of zoonoses transmission, risk perceiving, social cohesion, social network analysis, tourism guidelines compliance, wildlife conservation

1 | INTRODUCTION

Gorilla tourism have not only promoted the recovery of the endangered mountain gorillas (Gorilla beringei beringei) but also benefited coexisting species (Granjon et al., 2020; Tumusiime & Vedeld, 2012). These included other threatened species of primates (Pan troglodytes, Cercopithecus lhoesti, and Perodicticus potto), critically endangered megafauna (Loxodonta africana), 22 endemic Albertine species of bird and butterflies, some also endangered (Pseudocalyptomena graueri, Bradypterus graueri, Papilio leucotaenia) (UNESCO, n.d.). Yet, direct human-gorilla interactions may increase the risk of pathogen transmission (Gilardi et al., 2015), which can lead to fatal episodes among gorillas (Mazet et al., 2020), as well as behavioral and social changes (Mabano, 2013). Great ape tourism guidelines advise that tourist group sizes should not exceed eight people (including tourists and park staff) and that tourists should respect a minimum of 7 m distance from the animals (Macfie & Williamson, 2010). However, tourists often keep distances shorter than 7 m from the animals (Weber et al., 2020).

In many species, human-driven effects on animal social networks (i.e., the patterns and distributions of social interactions among individuals) have been linked to individual fitness, such as changes in reproductive patterns, communication, foraging efficiency, antipredator behavior, and disease outbreaks (Banks et al., 2007; Bond et al., 2020; Maldonado-Chaparro et al., 2018; Shannon et al., 2013; Whittier et al., 2021). Understanding to what extent the presence and proximity of tourists influences the social structure (i.e., social networks) of wild animals creates the roots for developing and enforcing protocols aiming to preserve natural social and demographic processes (Bond et al., 2020).

Human proximity can influence the social structure of animal groups in different ways. When animals are willing to take risks and seek interactions with humans, for example, due to likely chances of food provisioning (Balasubramaniam et al., 2021; Maréchal et al., 2016), human presence might trigger decreased interindividual proximity (i.e., reduced social cohesion)

(Balasubramaniam et al., 2021). However, when provisioning is unlikely or individuals do not risk interacting with humans, primates, and cetaceans have been shown to increase inter-individual proximity in response to human activities (e.g., tourism, fishing, sonar exposure, local population shared landscapes) and when directly encountering humans (Guan et al., 2012; Marty et al., 2019; Visser et al., 2016; see Bateman & Fleming, 2017 for a review). At the ultimate level, an increase in social cohesion might constitute an adaptive response to perceived risk (Samuni et al., 2020). At the proximate level, it might provide a coping mechanism to relieve the stress associated with the presence of tourists (Maréchal et al., 2016; Marty et al., 2019). Yet, we still need to understand the triggers of immediate behavioral changes.

In this study, we investigate to what extent tourists' presence and proximity drive immediate changes in gorilla social networks. Gorillas have been shown to either avoid or act aggressively towards tourists and to exhibit signs of stress when in their presence (Costa, 2020; Mabano, 2013; Muyambi, 2005; Steklis et al., 2004). Therefore, we hypothesize that gorillas increase their social cohesion during tourist visits and in conditions where tourists are in extreme proximity to the gorillas, approaching them at less than half of the allowed minimum distance. We predict that: (1) gorillas increase their number of close associates, (2) the amount of time they spend in close association with others, and (3) their overall connectedness within the group's social network. Given the dyadic and global nature of our hypotheses, we use well-established social network analysis, which are particularly useful for answering questions related to social structure at the global and dyadic level (Krause et al., 2015).

2 | METHODOLOGY

2.1 | Ethics

Permission to conduct the study was approved by the Uganda Wildlife Authority (#UWA/COD/96/05) and by

the Uganda National Council for Science and Technology (#NS29ES).

2.2 | Study site and subjects

We focused on a group of mountain gorillas (*Gorilla beringei beringei*) in the Bwindi Impenetrable National Park, Uganda. R.C. collected data 5–6 days per week for a period of 9 months (3×3 -month field seasons) between December 2017 and February 2019, following a 2-month pilot study. According to the rules of the National Park, the habituated gorillas could be followed for 4 uninterrupted hours each day, which included 1 h of tourist visit. The group (N=15) included 4 adult males (silverback: 12+ years old, blackback: 8-12 years old), 7 adult females (8+ years old), and 4 infants (0-3.5 years old)—following the age/sex classification system for mountain gorillas (Williamson & Geral-Steklis, 2001).

2.3 | Data collection

Observations took place between 7:20 and 16:30, and were divided into three conditions: (i) before, (ii) during, and (iii) after a tourist visit. The before condition ceased as soon as tourists arrived in the vicinity of the gorillas, while the after condition started when tourists were no longer seen or heard by the observer. R.C. conducted 10-min focal follows, continuously recording the number of gorillas within arm's reach (approximately 1 m) of the focal individual. Close inter-individual proximity is often used as an index of cohesiveness in mountain gorillas (e.g., Stoinski et al., 2003) and has been deemed as a conservative criterion to capture social tolerance of conspecifics (Balasubramaniam et al., 2021). All subjects were followed a similar number and amount of time (see Table S1). When a focal individual was not visible for more than 20% of the observation session, the session was discarded.

In the *during* condition, we also continuously recorded the distance between the focal gorilla and the closest person within the tourist group, as well as the number of tourists in each visit. Tourist group sizes included the park staff that was escorting tourists (porters, guides, trackers) to reflect the recommendation of six tourists and two park staff per group. Initially, we defined the distance condition (<3 m, 3–7 m, >7 m) and tourist group size (small: ≤8 individuals; large: ≥9 individuals). During focal sampling, distance was recorded whenever a change in category occurred, which allowed us to calculate the time spent at each distance category. Distance estimation proficiency was achieved by RC following a number of practice

sessions using a measuring tape. Distance conditions were based on the current 7 m rule (Homsy, 1999; Macfie & Williamson, 2010) and the average of the real distance tourists maintain from gorillas in Bwindi (Sandbrook & Semple, 2006). However, a preliminary analysis of our data showed that tourists spent 59% of the time within 3 m of the animals (Costa, 2020). This meant that the distance condition data were strongly unbalanced between the pre-defined distance conditions, so instead we compared the distance conditions of ≤ 3 m and > 3 m. This comparison does not imply in the alleviation of the 7 m rule—as it is also important for avoiding the increased risk of pathogen transmission (Homsy, 1999). Instead, it only confirms the tourism pressure on gorillas, and allows us to test the effect of the real tourists-gorilla proximity (i.e., exercised by tourists) on gorilla's behavior. Finally, a preliminary analysis showed that only 4% of tourist visits complied with the eight-individual maximum rule (Costa, 2020). Consequently, we only analyzed data from

2.4 | Data analysis

large tourist groups.

We used social network analysis to estimate associations among gorillas. Social networks are representations of social systems that describe individuals as "nodes" connected to other individuals by "edges" (Sosa et al., 2020). The pattern of social connections among individuals can be estimated by network metrics. We chose the metrics that best allowed us to test our predictions, namely node degree, node strength, and node closeness (degree, strength, and closeness, hereafter).

Degree is equal to the number of connections an individual has, describing how many social partners they have, and strength is an extension of degree that weights each connection (Sosa et al., 2020). Because these metrics measure the number of partners and the strength of association of an individual, they were used to test our first two predictions: that gorillas will increase (a) their number of close associates and (b) the amount of time they spend in close association with others during tourist visits and during close proximity to tourists. Closeness is defined as the mean length of the shortest paths an individual has to all other individuals in the network (Kasper & Voelkl, 2009). Closeness is often used to describe how well an individual is embedded into their social system and is thus appropriate to test our last prediction: that the overall connectedness within the gorilla network is higher during tourist visits and during close proximity to tourists. We created undirected weighted networks based on association rates among individuals. For each condition, we calculated each dyad's association

25784854, 2023, 1, Downloaded from https://conbio

onlinelibrary.wiley.com/doi/10.1111/csp2.12859 by Universidade De Coimbra, Wiley Online Library on [17/04/2024]. See the Terms and Conditions (https://online

conditions) on Wiley Online Library for rules of use; OA articles are governed by the applicable Creative Commons License

TABLE 1 Summary of results for each metric comparing the period conditions [(i) before, (ii) during, and (iii) after] and distance conditions [≤3 m and >3 m]. We report 95% CI and BF to assess the relationship between the dependent variable and the predictor

Hypothesis	BF10	BF01	Estimate	CI low	CI high
Degree					
Before vs. $during = 0$	3.86	2.59×10^{-1}	-1.00	-1.64	3.97×10^{-1}
During vs. after $= 0$	3.86×10^{-2}	2.59×10^{1}	1.37×10^{-1}	-4.48×10^{-1}	7.72×10^{-1}
Before vs. after $= 0$	1.43	6.97×10^{-1}	-8.67×10^{-1}	-1.47	-2.18×10^{-1}
$\leq 3 \text{ m vs.} > 3 \text{ m} = 0$	3.24×10^{-1}	3.08	6.69×10^{-1}	-9.20×10^{-3}	1.31
Strength					
Before vs. $during = 0$	1.24×10^{25}	8.08×10^{-26}	-3.77×10^{-1}	-4.72×10^{-1}	-2.80×10^{-1}
During vs. after $= 0$	6.72×10^{-3}	1.49×10^2	2.61×10^{-2}	-6.95×10^{-2}	1.16×10^{-1}
Before vs. after $= 0$	-9.32×10^{16}	-1.07×10^{-17}	-3.51×10^{-1}	-4.45×10^{-1}	-2.54×10^{-1}
$\leq 3 \text{ m vs.} > 3 \text{ m} = 0$	1.59×10^7	6.30×10^{-8}	3.29×10^{-1}	2.16×10^{-1}	4.49×10^{-1}
Closeness					
Before vs. $during = 0$	1.61×10^{65}	6.22×10^{-66}	-6.13×10^{-3}	-8.21×10^{-3}	-4.09×10^{-3}
During vs. after $= 0$	1.80×10^{-2}	5.57×10^{1}	8.06×10^{-4}	-1.39×10^{-3}	2.85×10^{-3}
Before vs. after $= 0$	3.75×10^{1}	2.67×10^{-2}	-5.32×10^{-3}	-7.39×10^{-3}	-3.27×10^{-3}
$\leq 3 \text{ m vs.} > 3 \text{ m} = 0$	4.81	2.08×10^{-1}	4.69×10^{-3}	2.11×10^{-3}	7.29×10^{-3}

Abbreviations: CI, credible interval; BF, Bayes Factors.

	Degree	Strength	Closeness
Before	11.8 ± 2.23	$5.47\times10^{-1}\pm2.78\times10^{-1}$	$6.57 \times 10^{-2} \pm 7.48 \times 10^{-3}$
During	12.8 ± 1.47	$9.24\times 10^{-1} \pm 4.14\times 10^{-1}$	$7.18 \times 10^{-2} \pm 6.79 \times 10^{-3}$
After	12.7 ± 1.92	$8.98 \times 101 \pm 4.33 \times 101$	$7.10 \times 10^{-2} \pm 7.54 \times 10^{-3}$
≤3 m	12.5 ± 1.75	$1.07 \pm 4.57 \times 10^{-1}$	$7.19 \times 10^{-2} \pm 7.86 \times 10^{-3}$
>3 m	11.9 ± 2.31	$0.743 \pm 3.79 \times 10^{-1}$	$6.72\times10^{-2}\pm8.09\times10^{-3}$

TABLE 2 Average and standard deviation for the metrics degree, strength, and closeness of centrality in the period conditions [(i) before, (ii) during, and (iii) after] and distance conditions [≤3 m and >3 m]

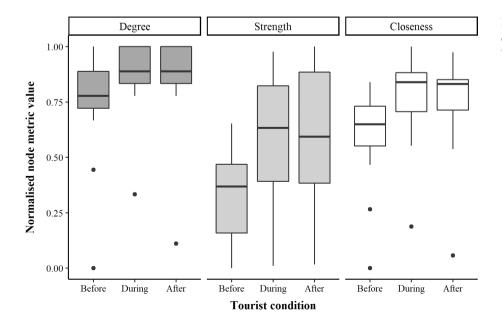


FIGURE 1 Group's average node degree, strength and closeness observed before, during and after tourist visits

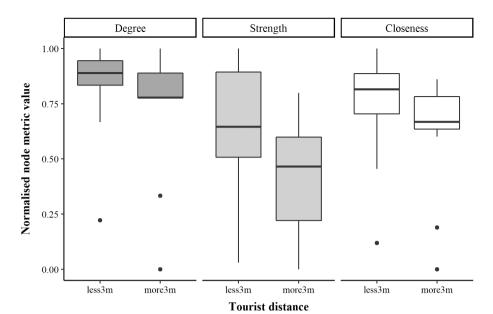
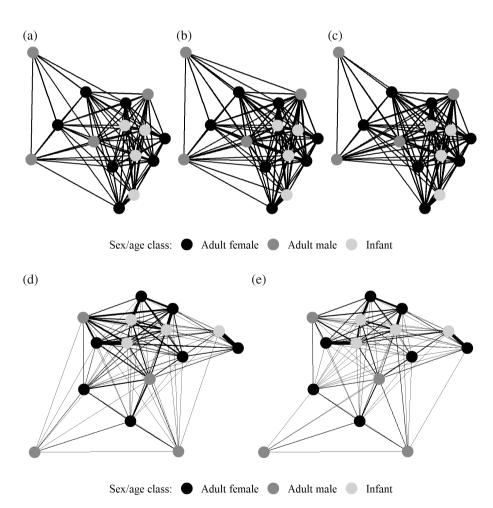


FIGURE 3 Social networks of wild mountain gorillas (a) before, (b) during, and (c) after tourist visits, as well as (d) within 3 m and (e) beyond 3 m from the tourists during visits by age-class. Yellow nodes represent adult females, pink nodes represent adult males and purple nodes represent infants (unknown sex). The lines represent the connections between individuals and its thickness is related to the individual strength. Networks were constructed using R package "ggraph"



rate as the number of seconds spent within arm's reach divided by the sum of the total hours of observation of each dyad member.

Although permutations have long been used in social network analysis, recent work has shown they do not

account for non-independence better than parametric regression (Weiss et al., 2021; Hart et al., 2022) and are unable to accurately estimate effect sizes in the presence of confounds (Franks et al., 2021). We used a Bayesian approach to quantify support for and against our

COSTA ET AL.

25784854, 2023, 1, Downloaded from https://combio.onlinelibrary.wiley.com/doi/10.1111/sp2.12859 by Universidade De Coimbra, Wiley Online Library on [17/04/2024]. See the Terms and Conditions (https://onlinelibrary.wiley.com/term

and-conditions) on Wiley Online Library for rules of use; OA articles are governed by the applicable Creative Commons License

hypothesis. We used the package "brms" (Bürkner, 2017; Bürkner, 2018) to build two Bayesian regression models for each network metric. We used a Gaussian family distribution for all regression models. In all cases, network metrics were included as the dependent variable and individual ID as a random effect. For each metric we ran two models. In one model we included period (conditions: (i) before, (ii) during, and (iii) after) as a fixed effect and in the other, we included distance (conditions of ≤ 3 m and > 3 m) as the population-level effect. For all models, we used weakly informative priors (Appendix S1). For all models, we used the function hypothesis() to set two-sided hypothesis between all levels of the population-level effect and compute its respective Bayes Factors (BF) subscripts of BF01, BF10, and the High Density Interval (HDI). We confirmed if the models converged and if the chains mixed visually and by checking the Gelman-Rubin R-hat statistic (Gelman & Rubin, 1992). We also used the function "pp_check" from "brms" to run posterior predictive checks by generating data under the fitted model and then comparing these to the observed data (Gelman & Hill, 2007). We report the 95% credible interval (CI) and BF to assess the relationship between the dependent variable and the predictor. We calculated the CI via the HDI method, which provides a clear interpretation of the CI given that all values inside the CI calculated with this method have higher probability density than any value outside the CI, and therefore, the CI includes the most credible values. We considered that there was a relationship between the dependent variable and the predictor when the CI of the posterior distribution of the predictor did not span 0, indicating that the estimated effect of the predictor is systematically different from 0. The BF was computed via the Savage-Dickey density ratio method (Morey et al., 2016). When the null hypothesis was more likely than the alternative hypothesis, we reported the BF01, which showed how much more likely the null hypothesis was than the alternative hypothesis. When the alternative hypothesis was more likely than the null hypothesis, we reported the BF10, which was calculated as 1/BF01 require to repeat the analysis is provided in the supplementary material and showed how much more likely the alternative hypothesis was than the null hypothesis. When there is extremely strong evidence for one hypothesis over another, the BF cannot be computed precisely using numerical methods. For this reason, we reported values of BF above 10^{10} as BF > 10^{10} . All analyses were carried out in R (R Core Team, 2019).

3 | RESULTS

In total, 577 observation hours were collected (189 total observation days, mean \pm SD = 18.33 \pm 4.36 focal

sessions per day) (see Table S1 for individual distribution of sessions). The human–gorilla distance varied within focal sessions, but overall, the distance between the closest tourist and the focal gorilla was ≤ 3 m 59% of the time, 3-7 m 26% of the time, and >7 m 15% of the time.

Compared to before tourists arrived, we found that tourist presence was associated with an increase in degree, strength, and closeness centrality. This behavioral response persisted after tourist left, with no significant difference between the during and after visit conditions in degree, strength, and closeness centrality. When comparing the before and after visit conditions, results show a higher inter-individual proximity in the latter: also in degree, strength, and closeness centrality (Tables 1 and 2; Figure 1).

During tourist visits, increased tourist proximity (≤ 3 m) was correlated with increased strength and node closeness. Contrary to our prediction, we found no evidence for an effect of tourist proximity on degree, suggesting that gorillas did not increase their number of social partners when tourists were closer than ≤ 3 m compared to >3 m (Tables 1 and 2; Figure 2). The visual representation of the social networks across the different conditions can be found in Figure 3.

4 | DISCUSSION

Proximity between individuals may depend upon perceived levels of risk in the environment (LaBarge et al., 2020). Elsewhere, mountain gorillas have been shown to present stress signs (e.g., increased scratching) and social buffering (e.g., increased pro-social interactions) during tourist visits (Costa, 2020; Mabano, 2013; Muyambi, 2005; Steklis et al., 2004), particularly at close distance to large tourist groups. Gorillas have been observed to behave agonistically towards tourists and to avoid them when tourists came closer to the gorillas (e.g., withdraw when approached by tourists) (Costa, 2020). From this perspective, the response of mountain gorillas to the presence and excessive proximity of tourists suggests that gorillas might perceive tourists as a risk—as animals might increase inter-group proximity to optimize their vigilance in the presence of tourists (Bateman & Fleming, 2017). Gorillas maintained those increased proximity levels even after the departure of tourists. Maintaining increased levels of proximity might increase the likelihood of receiving social support or protection should the risk return (Mirville et al., 2020), or of receiving social information that predicts or mitigates the return of such risk (Evans & Morand-Ferron, 2019). This mechanism has already been suggested for Barbary macaques (Maréchal et al., 2016), long-tailed macaques (Balasubramaniam et al., 2021; Marty et al., 2019), and

rhesus and bonnet macaques (Balasubramaniam et al., 2021) at popular tourist sites. A previous study on mountain gorillas suggested that increased inter-individual proximity and affiliation after intergroup encounters might reflect a strategy for reducing post-conflict tension (Mirville et al., 2020). It is possible that, at a proximate level, increased proximity between group members is driven by a stress reduction mechanism. Indeed, studies show that close inter-individual proximity may have a calming effect because affiliative interactions activate hormones, such as oxytocin and vasopressin (Platt et al., 2016; Wu, 2021).

Considering that tourists spend most of their time in close proximity to gorillas, there is the increased risk of zoonotic disease transmission (Whittier et al., 2021). Tourists visiting wild mountain gorillas do not always recognize or admit their symptoms (Hanes et al., 2018). They may also be asymptomatic, and thus unaware of the risk they pose to the vulnerable wild gorillas. In large groups of tourists, above eight people per group, tourists clump together, at increasingly shorter distances to gorillas (Costa, 2020). In response, gorillas form more cohesive and connected aggregations—as indicated by the observed changes in node strength. Elsewhere, transmission of respiratory infections within gorilla groups was shown to be rapid, possibly because of the strong connections between individuals (Morrison et al., 2021). The compounding effects of shorter distances between potentially infectious humans and more cohesive gorillas' aggregations may impose greater risks of cross-species pathogen transmission (Whittier et al., 2021). Although speculative, our findings also hint at the possible role that individuals might have in infectious agent transmission. It is possible that, if group members that are usually peripheral (i.e., blackbacks) are integrated into more spatially central positions (see Table S1), they could transmit or be exposed, at higher rates, to pathogens navigating the core group, which would increase opportunities for pathogen spread. Ultimately, more data is needed to properly assess this possibility.

We are aware this study has limitations that ought to be addressed in forthcoming research. First, because of limitations of field work, we sampled a single gorilla group. Future studies could increase sample size with groups at different levels of habituation to visitors (fully habituated vs. under the habituation process). Second, we were unable to test the effect of the violation of the 7 m distance rule and the eight people maximum rule on gorillas' behavior. Our current results must not be interpreted as a suggestion that the 7 m rule can be reduced to a minimum distance of 3 m. Rather, it should be interpreted as evidence that gorilla behavior is indeed influenced by the excessive proximity of tourists, supporting a stronger enforcement of the 7 m rule. Likewise, we were

unable to test the effect of tourist group size because only 4% of visits complied with the rule (eight people or fewer). Finally, it is possible that trends observed are, in part, due to the fact that we were limited to collect data on the following order of events: before, during, and after tourist visits. Such patterns might be reflected in natural within-day variation in the cohesion of the gorillas that we could not control for. However, our response variables are derivative network measures, so controlling for observation time in different periods of the day in the model is non-trivial.

4.1 | Implications for conservation

Gorilla tourism provides benefits to other parks and communities across the country that would otherwise not have touristic activities (Tumusiime & Vedeld, 2012). To ensure the sustainable success of gorilla tourism, we recommend revisiting the original rules of Homsy (1999) and Macfie and Williamson (2010) to enforce the maximum number of people per tourist group (six tourists and two guiding park staff). We were not able to test the different social responses to tourists at <7 and >7 m, because the 7 m rule was seldom enforced. We again repeat that our result must not be interpreted as a suggestion that the 7 m rule can be reduced to a minimum distance of 3 m. Our results highlight that gorillas are affected by the proximity of tourists and should be taken as critical evidence to ensure a stronger enforcement of the 7 m rule, which is also in place to reduce the risk of pathogen spread. The SARS-CoV-2 pandemic did not only bring to the public's attention the risk for new zoonosis but also highlighted the vulnerability of captive and wild gorillas to interspecies transmission (Mazet et al., 2020; van Hamme et al., 2021). In addition to the immediate threat to the animals, repeated infections facilitated by continuous contact with humans due to tourism (Mazet et al., 2020; Whittier et al., 2021) may lead to the emergence of new variants of this or other viruses or new enzootic reservoirs. Although recent models suggest that inter-group pathogen transmission is unlikely (Morrison et al., 2021; Whittier et al., 2021), we should limit the number of habituated groups per area or even suspend habituation of more groups of mountain gorillas to ensure that a part of the wild populations is free of pathogens and parasites of human origin (Hansen et al., 2022). This would also preserve natural social and demographic processes (Bond et al., 2020).

People have a strong desire to engage in nature-based tourism, which was maintained after SARS-Cov-2 travel restrictions (Usui et al., 2021). To ensure that the rules

are respected during tourist visits, park staff could deliver more effective messages on the reason underpinning the established rules (Gessa & Rothman, 2021). Furthermore, tourists are willing to increase their donations to aid wildlife conservation (Murphy et al., 2018) so it is possible to plan an increase in the permit prices. By maintaining the number of tourists complacent with the eight person per group policy, without losing the necessary economic gains that help protect the species, we should be able to ensure that part of the population of mountain gorillas remains wild, free of tourism interference and potential zoonotic disease risk.

ACKNOWLEDGMENTS

This study was funded by the Leading Graduate Program in Primatology and Wildlife Science, Kyoto University, and by the JSPS fellowship # 22F22011 to Raquel Costa, by Grants-in-Aid for Scientific Research from the Japan Society for the Promotion of Science (JSPS/MEXT KAKENHI) #16H06283 to Tetsuro Matsuzawa, #15H05709 to Masaki Tomonaga, JP17H06381 in #4903 (Evolinguistics) and by JSPS Core-to-Core A. Advanced Research Networks CCSN to Tetsuro Matsuzawa.

A special appreciation goes to Prof. Jessica Rothman for her support. We thank Lauren JN Brent for helpful comments and discussions about this work. We deeply appreciate the demographic data provided by researchers in the Max Planck Institute on this gorilla family. We are grateful to Conservation Through Public Health staff members and volunteers in Uganda. Our deep gratitude goes to the Uganda Wildlife Authority (UWA) and the Uganda National Council for Science and Technology for permitting to conduct this research. We also want to express our gratitude to UWA for the commitment to conserving the mountain gorillas and the forest, together with the support of the local community. We are forever in debt to UWA trackers for their patience and help during the fieldwork. We are also thankful to the Mukono and Nkwenda local communities for their hospitality. The authors declare that they have no known competing financial interests or personal relationships that could have appeared to influence the work reported in this paper. The data sets analyzed in the current study are available from the corresponding author on reasonable request.

DATA AVAILABILITY STATEMENT

The data sets analyzed in the current study are available from the corresponding author on reasonable request.

ORCID

Raquel F. P. Costa https://orcid.org/0000-0003-2631-4027

REFERENCES

- Balasubramaniam, K. N., Kaburu, S. S., Marty, P. R., Beisner, B. A., Bliss-Moreau, E., Arlet, M. E., Ruppert, N., Ismail, A., Sah, S. A. M., Mohan, L., Rattan, S., Kodandaramaiah, U., & McCowan, B. (2021). Implementing social network analysis to understand the socioecology of wildlife co-occurrence and joint interactions with humans in anthropogenic environments. *Journal of Animal Ecology*, 90(12), 2819–2833.
- Bateman, P. W., & Fleming, P. A. (2017). Are negative effects of tourist activities on wildlife over-reported? A review of assessment methods and empirical results. *Biology Conservation*, 211, 10–19.
- Banks, S. C., Piggott, M. P., Stow, A. J., & Taylor, A. C. (2007). Sex and sociality in a disconnected world: A review of the impacts of habitat fragmentation on animal social interactions. *Canadian Journal of Zoology*, 85(10), 1065–1079.
- Bond, M. L., König, B., Lee, D. E., Ozgul, A., & Farine, D. R. (2020). Proximity to humans affects local social structure in a giraffe metapopulation. *Journal of Animal Ecology*, 90(1), 212–221.
- Bürkner, P. C. (2017). brms: An R package for Bayesian multilevel models using Stan. *Journal Statistical Software*, 80, 1–28.
- Bürkner, P. C. (2018). Advanced Bayesian multilevel modeling with the R package brms. *The R Journal*, 10, 395–411.
- Costa, R. (2020). Behavioural flexibility in wild mountain gorillas and implications for its conservation: Anthropogenic impacts on species-specific behaviours [Unpublished doctoral dissertation]. Kyoto University.
- Evans, J. C., & Morand-Ferron, J. (2019). The importance of preferential associations and group cohesion: Constraint or optimality. *Behavioral Ecology and Sociobiology*, 73(8), 109.
- Franks, D. W., Weiss, M. N., Silk, M. J., Perryman, R. J., & Croft, D. P. (2021). Calculating effect sizes in animal social network analysis. *Methods in Ecology and Evolution*, 12(1), 33–41.
- Gelman, A., & Hill, J. (2007). Data analysis using regression and multilevel/hierarchical models. Cambridge University Press.
- Gelman, A., & Rubin, D. B. (1992). Inference from iterative simulation using multiple sequences. *Statistical Science*, 7, 457–472.
- Gessa, S. J., & Rothman, J. M. (2021). The importance of message framing in rule compliance by visitors during wildlife tourism. *Conservation Science and Practice*, *3*(10), e515.
- Gilardi, K. V., Gillespie, T. R., Leendertz, F. H., Macfie, E. J., Travis, D. A., Whittier, C. A., & Williamson, E. A. (2015). Best practice guidelines for health monitoring and disease control in great ape populations. IUCN/SSC Primate Specialist Group.
- Granjon, A. C., Robbins, M. M., Arinaitwe, J., Cranfield, M. R., Eckardt, W., Mburanumwe, I., Musana, A., Robbins, A. M., Roy, J., Sollmann, R., Vigilant, L., & Hickey, J. R. (2020). Estimating abundance and growth rates in a wild mountain gorilla population. *Animal Conservation*, 23(4), 455–465.
- Guan, Z. H., Huang, B., Ning, W. H., Ni, Q. Y., & Jiang, X. L. (2012). Proximity association in polygynous western black crested gibbons (*Nomascus concolor jingdongensis*): Network structure and seasonality. *Zoological Research*, 34(E1), E1–E8.
- Hanes, A. C., Kalema-Zikusoka, G., Svensson, M. S., & Hill, C. M. (2018). Assessment of health risks posed by tourists visiting mountain gorillas in Bwindi impenetrable National Park, Uganda. *Primate Conservation*, 32, 123–132.
- Hansen, M. F., Kalan, A. K., Riley, E. P., & Waters, S. (2022). Evaluating the need to habituate: Modern approaches to field

- primatology during the COVID-19 pandemic and beyond. *Primate Conservation*, 36, 1–13.
- Hart, J. D., Weiss, M. N., Brent, L. J., & Franks, D. W. (2022). Common permutation methods in animal social network analysis do not control for non-independence. *Behavioural Ecology & Sociobiology*, 76, 151.
- Homsy, J. (1999). Ape tourism and human diseases: How close should we get. A critical review of rules and regulations Governing Park management and tourism for the Wild Mountain gorilla, Gorilla gorilla beringei. Report to the International Gorilla Conservation Programme.
- Kasper, C., & Voelkl, B. (2009). A social network analysis of primate groups. *Primates*, *50*(4), 343–356.
- Krause, J., James, R., Franks, D. W., & Croft, D. P. (Eds.). (2015). Animal social networks. Oxford University Press.
- LaBarge, L. R., Allan, A. T., Berman, C. M., Margulis, S. W., & Hill, R. A. (2020). Reactive and pre-emptive spatial cohesion in a social primate. *Animal Behaviour*, *163*, 115–126. https://doi.org/10.1016/j.anbehav.2020.03.005
- Mabano, A. (2013). Impact of tourists on mountain gorilla behavior [Unpublished bachelor dissertation]. National University of Rwanda, Rwanda.
- Macfie, E. J., & Williamson, E. A. (2010). Best practice guidelines for great ape tourism. IUCN/SSC Primate Specialist Group.
- Maldonado-Chaparro, A. A., Alarcón-Nieto, G., Klarevas-Irby, J. A., & Farine, D. R. (2018). Experimental disturbances reveal group-level costs of social instability. *Proceedings of the Royal Society B*, 285(1891), 20181577.
- Maréchal, L., MacLarnon, A., Majolo, B., & Semple, S. (2016). Primates' behavioral responses to tourists: Evidence for a trade-off between potential risks and benefits. *Scientific Reports*, 6, 32465.
- Marty, P. R., Beisner, B., Kaburu, S. S., Balasubramaniam, K., Bliss-Moreau, E., Ruppert, N., Sah, S. A. M., Ismail, A., Arlet, M. E., Atwill, E. R., & McCowan, B. (2019). Time constraints imposed by anthropogenic environments alter social behavior in long-tailed macaques. *Animal Behavior*, 150, 157–165.
- Mazet, J. A., Genovese, B. N., Harris, L. A., Cranfield, M., Noheri, J. B., Kinani, J. F., Zimmerman, D., Bahizi, M., Mudakikwa, A., Goldstein, T., & Gilardi, K. V. (2020). Human respiratory syncytial virus detected in mountain gorilla respiratory outbreaks. *EcoHealth*, 17, 1–12.
- Mirville, M. O., Ridley, A. R., Samedi, J. P. M., Vecellio, V., Ndagijimana, F., Stoinski, T. S., & Grueter, C. C. (2020). Intragroup behavioral changes following intergroup conflict in mountain gorillas (Gorilla beringei beringei). International Journal of Primatology, 41, 1–19.
- Morey, R. D., Romeijn, J., & Rouder, J. N. (2016). The philosophy of Bayes factors and the quantification of statistical evidence. *Journal Matemathical Psychology*, 72, 6–18.
- Morrison, R. E., Mushimiyimana, Y., Stoinski, T. S., & Eckardt, W. (2021). Rapid transmission of respiratory infections within but not between mountain gorilla groups. *Scientific Reports*, 11(1), 1–12.
- Murphy, S. E., Campbell, I., & Drew, J. A. (2018). Examination of tourists' willingness to pay under different conservation scenarios; evidence from reef manta ray snorkeling in Fiji. *PLoS One*, *13*(8), e0198279.

- Muyambi, F. (2005). The impact of tourism on the behavior of mountain gorillas. *Gorilla Journal*, *30*, 14–15.
- Platt, M. L., Seyfarth, R. M., & Cheney, D. L. (2016). Adaptations for social cognition in the primate brain. *Philosophical Transac*tions of the Royal Society B: Biological Sciences, 371(1687), 20150096.
- R Core Team. (2019). R: A language and environment for statistical computing. R Foundation for Statistical Computing.
- Samuni, L., Mielke, A., Preis, A., Crockford, C., & Wittig, R. M. (2020). Intergroup competition enhances chimpanzee (Pan troglodytes verus) in-group cohesion. International Journal of Primatology, 41(2), 342–362.
- Sandbrook, C., & Semple, S. (2006). The rules and the reality of mountain gorilla (*Gorilla beringei beringei*) tracking: How close do tourists get? *Oryx*, 40(4), 428–433.
- Shannon, G., Slotow, R., Durant, S. M., Sayialel, K. N., Poole, J., Moss, C., & McComb, K. (2013). Effects of social disruption in elephants persist decades after culling. *Frontiers in Zoology*, 10(1), 1–11.
- Sosa, S., Sueur, C., & Puga-Gonzalez, I. (2020). Network measures in animal social network analysis: Their strengths, limits, interpretations and uses. *Methods in Ecology and Evolution.*, 12(1), 10–21.
- Steklis, H. D., Hodgkinson, C., Fawcett, K., Gerald, S. N., Czekala, N., Llly, A., & Mehlman, P. T. (2004). The impact of tourism on mountain gorillas. *Folia Primatologica*, 75, 40-41.
- Stoinski, T. S., Hoff, M. P., & Maple, T. L. (2003). Proximity patterns of female western lowland gorillas (*Gorilla gorilla gorilla*) during the six months after parturition. *American Journal of Primatology*, 61(2), 61–72.
- Tumusiime, D. M., & Vedeld, P. (2012). False promise or false premise? Using tourism revenue sharing to promote conservation and poverty reduction in Uganda. *Conservation and Society*, 10(1), 15–28.
- UNESCO. (n.d.). World heritage list. Bwindi Impenetrable National Park. Website: http://whc.unesco.org/en/list/682. Accessed 11 Oct 2022
- Usui, R., Sheeran, L. K., Asbury, A. M., & Blackson, M. (2021).
 Impacts of the COVID-19 pandemic on mammals at tourism destinations: A systematic review. *Mammal Review*, 51(4), 492–507.
- Van Hamme, G., Svensson, M. S., Morcatty, T. Q., Nekaris, K. A. I., & Nijman, V. (2021). Keep your distance: Using Instagram posts to evaluate the risk of anthroponotic disease transmission in gorilla ecotourism. *People and Nature*, 3(2), 325–334.
- Visser, F., Curé, C., Kvadsheim, P. H., Lam, F. P. A., Tyack, P. L., & Miller, P. J. (2016). Disturbance-specific social responses in long-finned pilot whales, *Globicephala melas*. *Scientific Reports*, 6(1), 1–11.
- Weber, A., Kalema-Zikusoka, G., & Stevens, N. J. (2020). Lack of rule-adherence during mountain gorilla tourism encounters in Bwindi impenetrable National Park, Uganda, places gorillas at risk from human disease. *Public Health Frontiers*, 8(1), 1–13.
- Weiss, M. N., Franks, D. W., Brent, L. J., Ellis, S., Silk, M. J., & Croft, D. P. (2021). Common datastream permutations of

- animal social network data are not appropriate for hypothesis testing using regression models. *Methods in Ecology and Evolution*, 12(2), 255–265.
- Whittier, C. A., Nutter, F. B., Johnson, P. L., Cross, P., Lloyd-Smith, J. O., Slenning, B. D., & Stoskopf, M. K. (2021). Population structure, intergroup interaction, and human contact govern infectious disease impacts in mountain gorilla populations. *American Journal of Primatology*, 84(4–5), e23350.
- Williamson, E. A., & Gerald-Steklis, N. (2001). Composition of Gorilla gorilla beringei groups monitored by Karisoke Research Center, 2001. African Primates, 5, 48–51.
- Wu, A. (2021). Social buffering of stress—physiological and ethological perspectives. Applied Animal Behaviour Science, 239, 105325.

SUPPORTING INFORMATION

Additional supporting information can be found online in the Supporting Information section at the end of this article.

How to cite this article: Costa, R. F. P., Romano, V., Pereira, A. S., Hart, J. D. A., MacIntosh, A., & Hayashi, M. (2023). Mountain gorillas benefit from social distancing too: Close proximity from tourists affects gorillas' sociality. *Conservation Science and Practice*, *5*(1), e12859. https://doi.org/10.1111/csp2.12859