

# Exploring the Impact of Covid-19-Related Perceptions on Psychological Distress and Quality of Life in an International Gastrointestinal Cohort Over Time Guided by the Common Sense Model

Simon R. Knowles $^1$  • Stephan P. Möller $^1$  • Andreas Stengel $^{2,3}$  • Antonina Mikocka-Walus $^4$  • Nuno Ferreira $^5$  • Inês A. Trindade $^{6,7}$  • Anna Mokrowiecka $^8$  • Johan Burisch $^{9,10}$  • Manuel Barreiro-de Acosta  $^{11}$  • Charles N. Bernstein $^{12}$  • Bobby Lo $^{9,10}$  • David Skvarc $^4$ 

Accepted: 5 January 2023 / Published online: 24 January 2023 © The Author(s) 2023

#### **Abstract**

The aim of this longitudinal study was to examine changes in COVID-19 and illness-related perceptions, gastrointestinal symptoms, coping, catastrophising, psychological distress, and QoL during the COVID-19 pandemic. A total of 831 adults with a gastrointestinal condition completed an online questionnaire at baseline (May—October 2020). Of those, 270 (32.5%) participants (85.2% female, mean age = 47.3 years) provided follow-up data (March—May 2021). Repeated-measures multiple analysis of variance and a cross-lagged panel model were used to test the study hypotheses. Gastrointestinal symptoms and COVID-19 perceptions at follow-up were strongly predicted by their baseline values, while illness perceptions were predicted by baseline gastrointestinal symptoms. Cross-lagged relationships indicated a reciprocal relationship between gastrointestinal symptoms and psychological distress. Moreover, gastrointestinal symptoms had substantial predictive utility, strongly predicting future gastrointestinal symptoms, and to a lesser extent, more negative illness perceptions, greater psychological distress, and greater use of adaptive coping strategies across time.

Keywords Common sense model · Cross-lagged panel model · Gastrointestinal · COVID-19, quality of life

- Simon R. Knowles sknowles@swin.edu.au
- Department of Psychological Sciences, Faculty of Health, Arts and Design, Swinburne University of Technology, Melbourne, Australia
- Department of Psychosomatic Medicine and Psychotherapy, University Hospital Tübingen, Tübingen, Germany
- Charité Center for Internal Medicine and Dermatology, Department for Psychosomatic Medicine, Charité-Universit Atsmedizin Berlin, Corporate Member of Freie Universität Berlin, Humboldt-Universität Zu Berlin, and Berlin Institute of Health, Berlin, Germany
- School of Psychology, Deakin University Geelong, Geelong, Victoria, Australia
- School of Humanities and Social Sciences, University of Nicosia, Nicosia, Cyprus
- Department of Molecular and Clinical Medicine, Institute of Medicine, Sahlgrenska Academy, University of Gothenburg, Gothenburg, Sweden

- Center for Research in Neuropsychology and Cognitive and Behavioural Intervention (CINEICC), Faculty of Psychology and Education Sciences, University of Coimbra, Coimbra, Portugal
- Department of Digestive Tract Diseases, Medical University of Lodz, Lodz, Poland
- Gastrounit, Medical Division, Copenhagen University Hospital - Amager and Hvidovre, University of Copenhagen, Hvidovre, Denmark
- Copenhagen Center for Inflammatory Bowel Disease in Children, Adolescents and Adults, Copenhagen University Hospital - Amager and Hvidovre, Hvidovre Hospital, Hvidovre, Denmark
- <sup>11</sup> IBD Unit. Gastroenterology, University Hospital of Santiago de Compostela, A Coruña, Spain
- University of Manitoba IBD Clinical and Research Centre and Department of Medicine, Max Rady College of Medicine, Rady Faculty of Health Sciences, University of Manitoba, Winnipeg, Canada



## Introduction

Along with their high prevalence, gastrointestinal (GI) conditions are known to cause significant burden and psychological distress. Based on a recent global prevalence study, Sperber and colleagues (Sperber et al., 2021) found that at least 1 in 4 individuals live with a GI condition. Along with their high prevalence, research also indicates that at least 20% and 25% of GI cohorts report comorbid depression and anxiety, respectively (Mikocka- Walus et al., 2019). Moreover, these rates of psychological distress are frequently higher compared to healthy controls (Clappison et al., 2020; Mikocka-Walus et al., 2016; Zamani et al., 2019). The burden of GI symptoms and psychological comorbidity has also been linked to poorer quality of life in multiple GI conditions (e.g., irritable bowel syndrome, inflammatory bowel disease, coeliac disease, and gastroparesis), including when compared to healthy controls (Cassar et al., 2020; Knowles et al., 2018a, 2018b; Knowles et al., 2018a, 2018b; Moller et al., 2021; Quigley & Hungin, 2005; Woodhouse et al., 2017). This burden has been amplified by the current COVID-19 pandemic.

SARS-Cov-2, the virus responsible for the coronavirus disease 2019 (COVID-19), has to date been confirmed in over 275 million people, leading to millions of deaths around the globe (ECDC, 2021). The COVID-19 pandemic and the resulting severe lockdown measures have caused significant disruptions to everyday life. Poorer mental health outcomes in the general population, compared to historical norms for generalised anxiety and depression, have been reported internationally (Nelson et al., 2020). These have been linked to prolonged isolation (Lee et al., 2020; Smith & Lim, 2020; Wong et al., 2020), fear of contracting SARS-Cov-2, as well as uncertainty around employment, and increased domestic violence (IASC, 2020).

Having a chronic disease has been associated with an increased risk of severe COVID-19 infection and death (Sanyaolu et al., 2020; Wang et al., 2021; Zheng et al., 2020). Patients with common GI disorders have been found to report more GI symptoms during the COVID-19 pandemic and increased medication and healthcare utilization than at other times (Gubatan et al., 2021). While specific vulnerabilities to COVID-19 vary between GI disorders, given their different aetiologies and treatments, there is an increased risk of mental illness for those with chronic GI disorders compared to healthy controls in general (Clappison et al., 2020; Mikocka-Walus et al., 2016; Zamani et al., 2019), resulting in a vulnerability to mental health deterioration at the time of severe and ongoing stress such as major disasters (Murphy et al., 2020; Rahman et al., 2020). It is, therefore, unsurprising that those

with a pre-existing mental comorbidity had a higher risk of GI symptom deterioration during the pandemic (Oshima et al., 2021), while fear of COVID-19, illness perceptions, coping style and distress were found to mediate the relationship between GI symptoms and quality of life in a sample with mixed GI diagnoses (B.). Similarly, GI symptoms moderated the association between social isolation and psychological distress at the time of the COVID-19 pandemic (Mikocka-Walus, Skvarc, de Acosta, et al., 2021). At the same time, the relationship between product shortages and psychological distress was moderated by COVID-19 fear (Mikocka-Walus, Skvarc, van Tilburg, et al., 2021).

The process of illness adaptation is complex, however understanding the processes that influence adaptation is essential so that psychological interventions can be more effective. One of the most researched and well-established theoretical models of illness adjustment is the common sense model (CSM; Leventhal et al., 1992). The CSM purports that an individual's adjustment to illness is influenced by a dynamic interplay of factors. Specifically, the CSM suggests that the impact of illness related symptoms (e.g., GI pain) on outcomes (e.g., psychological distress, quality of life [QoL]) is influenced by illness perceptions (e.g., how controllable it is, how long it will continue, how much impact it has on one's emotions), and coping styles (e.g., emotional avoidance, seeking support). To date, the CSM has been successfully applied across many chronic illness cohorts to explore illness adaptation and its impact on patient reported outcomes (e.g., QoL; for review, see Hagger et al., 2017; Hagger & Orbell, 2021), including GI conditions—inflammatory bowel disease (Bree; Bree), irritable bowel syndrome (Knowles et al., 2017), coeliac disease (Möller et al., 2021b), and gastroparesis (Woodhouse et al., 2018). Consistent with wider literature, the GI-based research has demonstrated that illness perceptions and coping styles influence the relationship between illness symptoms and patient reported outcomes (Bree ). Further, studies have also demonstrated that additions to the CSM through the inclusion of additional known GI-relevant factors (e.g., catastrophising, visceral sensitivity) also add to the CSM's prediction of illness adjustment outcomes such as QoL (Knowles et al., 2017; Möller et al., 2021b).

Catastrophising has been primarily studied as a maladaptive coping strategy in the adjustment to chronic pain (Hirsh et al., 2007; Ikemoto et al., 2020). Due to pain being a common symptom across GI disorders (Drewes et al., 2020), catastrophising has received some attention in the GI literature. In the GI context, catastrophising can be defined as a tendency to overemphasise the threat value and, social and functional implications of GI-specific sensations and symptoms (Hunt, Ertel, Coello, & al., 2014). Catastrophising has been reported to be predictive of GI symptom severity, GI specific anxiety and QoL in IBS (Hunt et al., 2014, 2018;



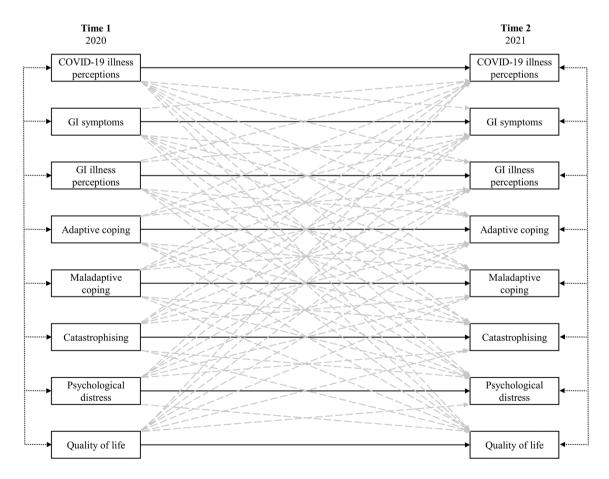
McKinnon et al., 2015; Sherwin et al., 2016); functional disability and QoL in IBD (De Carlo et al., 2019; Wojtowicz et al., 2014); oesophageal pain sensitivity in gastro-oesophageal reflux disease (GORD; Martel et al., 2016); and to mediate improvement in QoL in cognitive behaviour therapy interventions for IBS (Hunt, Miguez, Dukas, Onwude, & White, 2021).

As identified in recent reviews (Hagger & Orbell, 2021; Hagger et al., 2017), the research to date applying the CSM has been limited to largely cross-sectional studies. As a consequence, true causal processes, and evidence for the dynamic feedback processes that underpin the CSM have not been evaluated. To address these known limitations, Hagger and colleagues (Hagger & Orbell, 2021) have proposed that the testing of the CSM in a dynamic way requires a cross-lagged panel design. In such a design, the CSM constructs are measured on two or more times with cross-lagged (i.e., reciprocal) and time-lagged effects being simultaneously evaluated. Heeding this call, in a recent study, Möller and colleagues (Möller et al., 2021a) conducted the first cross-lagged analysis of the CSM pre and during the COVID-19

pandemic recruiting 674 individuals living with coeliac disease. In brief, the study provided evidence for the dynamic nature of the CSM. Along with the strong time-lagged autoregressive paths for each of the CSM components (e.g., pre-pandemic GI symptoms predicting pandemic GI symptoms), the final model also identified evidence for cross-lagged paths (e.g., pre-pandemic illness perception predicting maladaptive coping, distress and QoL). The current study sought to add to the limited research applying a cross-lagged panel analysis of the CSM in an international GI cohort during the COVID-19 pandemic, while also accounting for perceptions relating to COVID-19.

# **Study Aims and Hypotheses**

Guided by the CSM and the findings of our recent study (Möller et al., 2021a), we aimed to examine the interrelationships of COVID-19 perceptions, GI symptoms, GI-illness perceptions, coping, catastrophising, psychological distress, and QoL during the COVID-19 pandemic. Utilising a crosslagged panel model (see Fig. 1), tested via structural equation



**Fig. 1** Cross lagged panel mode. Stability (i.e., autoregressive) effects are shown with solid lines. Grey-dashed lines indicate cross-lagged (i.e., reciprocal) effects. For presentation clarity, intercorrelations

among variable error terms at their respective time points indicated with double-arrow short-dash black lines



modelling (SEM), we hypothesised that after controlling for all autoregressive effects and the effects of other predictors:

- (1) The strongest predictor of a variable at Time 2 would be its Time 1 counterpart (e.g., T1 COVID-19 perceptions—T2 COVID-19 perceptions).
- (2) COVID-19 perceptions and GI symptoms at Time 1 would predict negative illness perceptions at Time 2.
- (3) Negative illness perceptions at Time 1 would predict adaptive and maladaptive coping, catastrophising, psychological distress and poorer QoL at Time 2.
- (4) Maladaptive coping and catastrophising at Time 1 would predict psychological distress and poorer QoL at Time 2.
- (5) Psychological distress and poor QoL at Time 1 would demonstrate reciprocal (i.e., feedback) effects, predicting COVID-19 perceptions, GI symptoms, negative illness perceptions, maladaptive coping and catastrophising at Time 2.

# **Methods**

#### **Procedure**

This study is part of an ongoing, international, and longitudinal research project examining the physical and psychological well-being of people with GI disorders during the COVID-19 pandemic. The detailed study protocol for this research project has been previously published (Ferreira et al., 2021). In summary, individuals with a GI condition from different countries (e.g., Australia, UK, USA, Portugal) were invited to participate in an online study via national GI patient organizations and associated social media postings. Ethical approval to conduct this research was obtained from the University Research Ethics Committee and by local ethics committees where required.

Data were collected on two occasions: baseline (28th May—3rd October 2020) and follow-up (19th March—26th May 2021), with an average time between completion of questionnaires being 8.3 months (SD=1.07). Inclusion criteria included being 18 or older, having a gastrointestinal disorder diagnosis by a physician, and having ability to consent and to communicate in English.

#### Measures

#### Gastrointestinal Symptom Severity

The Gastrointestinal Symptom Rating Scale (GSRS; Svedlund et al., 1988) is a well-established measure to assess the severity of symptoms across a range of GI conditions (Dimenäs et al., 1995). The scale consists of 15-items (e.g., "Have you been bothered by NAUSEA?") assessing a range

of gastrointestinal symptoms (e.g., nausea, diarrhea, abdominal pain, indigestion) over the past week. Items are rated on a 7-point Likert scale (1 = "no symptoms" to 7 = "most pronounced symptoms"). Items are summed with a total score ranging from 15 to 105, with higher scores indicating more intense gastrointestinal symptoms. In the current study, the internal consistency of the GSRS at Time 1 and Time 2 were good (0.91, and 0.89 respectively).

#### **Gastrointestinal Illness Perceptions**

Illness perceptions relating to gastrointestinal conditions were based on a modified Brief Illness Perceptions Questionnaire (BIPQ; Broadbent, Petrie, Main & Weinman, 2006). The 9-item questionnaire exploring emotional and cognitive representations was modified to specifically refer to 'gastrointestinal illness', rather than 'illness'. Consistent with recommendations by Broadbent et al. (2015), a principal axis exploratory factor analysis (EFA) with oblique rotation was conducted to extract a single factor. Four items with a with strong internal consistency (0.88 at Time 1 and Time 2) were identified: 'How much does your illness affect your life?', 'How much do you experience symptoms from your illness?', 'How concerned are you about your illness?', and 'How much does your illness affect you emotionally?'. Each item was assessed on a 11-point rating scale (0 = "not at all" to 10 = "severely affects my life"), and illness perceptions scores were calculated by averaging the 4 items, with higher scores reflecting a poorer emotional and cognitive representation of illness.

#### **COVID-19 Perceptions**

To assess the potential influence of the global COVID-19 pandemic, perceptions relating to COVID were evaluated using an adapted version of the 8-iem BIPQ where 'Illness' was replaced by 'COVID-19' (i.e., "How much does COVID-19 affect your life?"). Principal axis EFA with oblique rotation was used to extract a single factor solution. The seven items retained with excellent internal consistency (0.84 at Time 1 and Time 2) were: "Due to COVID-19, how much does isolation affect you emotionally?", "How much has COVID-19 affected you emotionally? (e.g., do you feel angry, scared, upset or depressed?)", "Due to COVID-19, how much do you feel you are isolated?", "How much does COVID-19 affect your life?", "How concerned are you about COVID-19?", "How much does COVID-19 affect your gastrointestinal health?", and "How long do you think COVID-19 will continue?". Each item was assessed on a 11-point rating scale (0="not at all" to 10="severely affects my life"). Perceptions relating to COVID were attained by averaging the seven items, with higher scores indicating



poorer emotional and cognitive representation relating to COVID-19.

### **Coping Styles**

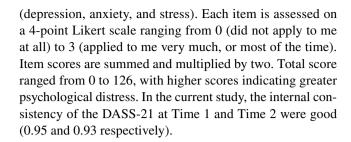
Coping styles were assessed using the Brief COPE scale (Brief-COPE; Carver, 1997). Consistent with the recommendations by the scale authors, subscales based on the 28-items were derived by using a principal axis EFA with oblique rotation. From the original 28-item questionnaire two subscales were attained: maladaptive coping (5-items) and adaptive coping (7-items). Maladaptive coping had 5 items: 'I've been criticising myself.", "I've been blaming myself for things that happened.", "I've been giving up the attempt to cope.", "I've been giving up trying to deal with it.", and "I've been expressing my negative feelings", with an internal consistency of 0.74 at Time 1 and 0.73 at Time 2. Adaptive focused coping had 7 items: "I've been concentrating my efforts on doing something about the situation I'm in.", "I've been trying to come up with a strategy about what to do.", "I've been taking action to try to make the situation better.", "I've been thinking hard about what steps to take.", "I've been trying to see it in a different light, to make it seem more positive.", "I've been turning to work or other activities to take my mind off things.", and "I've been looking for something good in what is happening." Internal consistency of the adaptive coping subscale was 0.84 at Time 1 and 0.85 at Time 2. Each item is measured on a four-point scale (0 = ``I haven't been doing this at all'' to 3 = ``I've been doing)this a lot"), with subscale scores being attained by averaging items; higher scores indicated a greater engagement in maladaptive or adaptive coping.

# **Catastrophising Scale**

Catastrophizing was assessed using the catastrophising subscale of the Coping Strategies Questionnaire (CSQ-CAT; Hirsh et al., 2007). The catastrophising subscale consists of 6-items (e.g., "It is terrible and I feel it's never going to get any better."). Items are rated on a 7-point Likert scale ranging from (0="never do that" to 6="always do that"). Items are summed with a total score ranging from 0 to 36, with higher scores indicating a more catastrophising about symptoms. In the current study, the internal consistency of the catastrophising subscale at Time 1 and Time 2 were good (0.91 and 0.91 respectively).

#### **Psychological Distress**

Psychological distress was assessed using the Depression, Anxiety and Stress Scale (DASS-21; Lovibond & Lovibond, 1995). The DASS-21 consists of 21 items (e.g., "I found it hard to wind down"), with 7 items assessing each subscale



#### **Quality of Life**

Quality of life was measured using the 8-item EUROHIS-QOL (Schmidt et al., 2006) addressing general well-being in the context of goals, expectations, concerns, and societal systems over the past two weeks. Items (e.g., "How would you rate your quality of life?") are assessed on a 5-point Likert scale ranging from 1 (very dissatisfied) to 5 (very satisfied). Items are summed with a total score ranging from 8 to 40, with higher scores indicating a higher perceived quality of life. In the current study, the internal consistency of the EUROHIS-QOL at Time 1 and Time 2 were good (0.86 and 0.82, respectively).

# **Statistical Analyses**

The analysis was performed as a cross-lagged autoregressive model predicting psychological and function outcomes through the Common Sense Model, using SPSS and AMOS software. Analysis consisted of three steps. The first step was to examine between-groups and within-groups measurement invariance through MANOVA and chi-square analysis in SPSS. Multivariate analysis of variance (MANOVA) using Wilk's Lambda was utilised to examine for continuous between-groups Time 1 differences between participants who did and did not complete both surveys and withingroups differences over Time. In the case of significant multivariate effects, the extent of the difference was measured using partial  $\eta 2$  and interpreted the size according to Ferguson's guidelines (Small=0.04, medium=0.25, large=0.64; Ferguson, 2016).

To test the study hypotheses, a saturated cross-lagged autoregressive model was specified with each Time 1 variable predicting the Time 2 variables, and all covariances at each time point being included. To improve parsimony, and consistent with past research (Hwang et al., 2021; Joshanloo, 2018), all cross-lagged pathways that did not achieve statistical significance at p < .05 were removed from the saturated model. This trimmed model was then evaluated for model fit using the  $\chi 2$ , Comparative Fit Index (CFI), Tucker-Lewis Non-Normed Fit Index (TLI), and the Root Mean Squared Error Approximation (RMSEA). Additionally, any paths that were significant in the saturated model but became non-significant in the trimmed model were also



removed. Good model fit is considered achieved when the chi-square for the model is non-significant, the CFI and TLI meet or exceed 0.950, and the RMSEA approaches zero (Hu & Bentler, 1998). Improvements for model fit accounting for change in complexity were evaluated using the Akaike Information Criterion (AIC; Akaike, 1974), and calculating the log-likelihood ratio for significance change (Vrieze, 2012).

#### Results

Of the original 831 participants at baseline, 270 (32.5%) completed the follow-up questionnaire. The average age of the Time 1 and Time 2 completers was 47.26 years (SD = 16.53), with the majority being female (85.2%), and having a diagnosis of a gastrointestinal condition for 15.58 years (SD = 14.04). See Table 1 for the full sample demographics at Times 1 and 2.

# COVID-19 Context During the Study Collection Periods

During the first data collection period (28th of May—3rd of October, 2020) the global number of active COVID-19 cases increased from 2.7 to 6.7 million, while the rolling 7-day average of daily deaths increased from 5,336 on the 28th of May to a peak of 7582 in mid-late July, before reducing to 4971 by the 3rd of October, when the first collection period ended (Worldometer, 2021). At Time 2 (19th March—26th May 2021) the global number of active COVID-19 cases remained relatively stable (i.e., approximately 14.6 million cases), however, the rolling 7-day average of daily deaths increased from 9,041 to 12,230 per day worldwide (Worldometer, 2021). It is also important to note that during Time 2 vaccination campaigns across all countries were underway, with the number of administered vaccine doses globally rising from 448.3 million to 1.81 billion doses (Roser & Ortiz-Ospina, 2021). In relation to COVID-19 infections at Time 1, 34 (4.1%) participants reported having been infected with COVID, with 11 reporting (1.3%) current symptoms. At Time 2, 7 participants (2.6%) reported having COVID-19 since the T1, with only 1 (0.4%) reporting current symptoms. MANOVA involving the study dependant variables revealed that only COVID-19 perceptions at Time 1 and Time 2 were significantly higher for those with a history of COVID-19 compared to those without. Additionally, participants in this study were asked about their level of social isolation (see Table 2). Significantly fewer participants were engaging in no social isolation (i.e., going out and not engaging in social distancing) from baseline (Time 1) to follow-up (Time 2). Most participants in both data collection periods were engaging in moderate social isolation (i.e., staying at home and only going out for food and engaging

in social distancing) or engaging in limited social isolation (i.e., mostly staying at home, but going out for food and seeing friends/family).

Participants who only completed surveys during Time 1 (Time 1 only participants) were slightly older and reported longer illness durations compared to those who completed both Time 1 and Time 2 surveys (Time 2 completers). Time 2 completers were more likely to be single, widowed, or divorced, while Time 1 only participants were more likely married. Education levels were broadly equal between subsamples. Time 1 only participants were more likely to be in full time employment, while Time 2 completers were more likely to be retired. Time 1 only participants were more likely to be from continental Europe, while Time 2 completers were more likely to be from North or South America, the UK, and Republic of Ireland. Finally, Time 1 only participants were marginally less likely to report having both a structural and functional GI condition. Despite statistical significance, most differences are small or trivial in magnitude.

A MANOVA revealed overall significant multivariate effects between Time 1 only and Time 2 completing participants (Box's M=44.74, p=.164; Wilks Lambda=0.980, F (8, 822)=2.087, p=.04,  $\eta^2$ =0.020). Participants that completed Time 1 only reported greater GI symptoms and reduced QoL compared to those that completed follow-up, however, effect sizes were very small (See Table 3). Moreover, Levene's test of equality of error variances indicated that homogeneity of variances could not be assumed for GI symptoms. Given the small magnitude of effect for GI symptoms, no further tests were performed.

# Change in Model Variables from Pre-pandemic to Pandemic

A one-way within-subjects MANOVA identified a statistically significant overall effect between the Time 1 and Time 2 variables (Wilks Lambda = 0.918, F (8, 262) = 2.92, p = .004,  $\eta^2 = 0.08$ ). As shown in Table 4, compared to Time 1 measures, participants reported small, yet statistically significant reductions in negative GI illness perceptions, adaptive coping styles, and catastrophising. In contrast, there were no statistically significant differences between timepoints for GI symptoms, maladaptive coping strategies, psychological distress, or quality of life scores.

# Correlations Across the Time 1 and Time 2 Study Variables

As shown in Table 5, almost all within-timepoint correlations were statistically significant, with two exceptions: quality of life was found to be unrelated to adaptative coping at



 Table 1
 Demographic comparison of Time 1-only and Time 1 and Time 2 completers

	Completed time 1 only $(N=561)$			Completed both T $(N=270)$	ime 1 and Time 2		
	$\overline{M}$	SD		M	SD	Sig	$\eta^2$
Age	53.34	15.84		47.26	16.53	<.001	0.03
Illness duration	19.69	16.51		15.58	14.04	<.001	0.02
			Count	%	Count	%	Sig
Gender							
Male			104	18.5	38	14.1	
Female			454	80.9	230	85.2	
Equally/neither/unsure			1	.17	2	.74	
Other			2	.35	0	0.0	
Marital status							
Single			179	31.9	53	19.6	<.001
Married			298	53.1	166	61.5	.02
Defacto			40	7.1	14	5.2	
Widowed			8	1.4	11	4.1	.02
Divorced			27	4.8	23	8.5	.04
Separated			9	1.6	3	1.1	
Educational attainment				1.0	3	1.1	
Elementary school to 8th	n grade		5	0.9	2	0.7	
Some high school, no di			33	5.9	6	2.2	
High school degree or ed			62	11.1	22	8.1	.02
Some college credit, no	-		50	8.9	25	9.3	.02
Trade/technical/vocation	-		59	10.5	30	11.1	
Associate degree (e.g., A	_		31	5.5	8	3.0	
Bachelor's degree (e.g., 1			182	32.4	97	35.9	
		W MDA)			55	20.4	
Master's degree (e.g., M	_		95 22	16.9			
Professional degree (e.g.		V IVI)	23	4.1	13	4.8	
Doctorate degree (e.g., F	'nD)		21	3.71	12	4.40	
Current employment			202	40.2	45	20.2	001
Full-time employed			203	40.3	67	29.3	.001
Part-time employed			73	13.7	36	14.1	
Casually employed			7	1.6	7	2.2	
Other (please specify):			29	3.7	20	3.3	
Self-employed			32	6.8	17	10.0	
Unemployed			48	4.8	15	2.6	
Retired			87	14.8	66	23.7	.002
Pensioner			28	5.0	20	7.8	
Home duties			23	3.2	15	4.1	
Student			31	3.0	7	6.1	
Global region							
Australia and New Zeala	and		116	20.6	54	20	
Continental Europe			143	25.4	14	5.1	<.001
Scandinavia			30	5.3	8	2.9	
The Americas			51	9.1	41	15.1	.009
UK and Republic of Irela	and		218	38.8	151	55.9	<.001
Other			3	.53	2	.74	
Condition Functional only (e.g., irr	itable howel syndro	ume)	80	14.3	34	12.6	



 Table 1 (continued)

	Count	%	Count	%	Sig
Inflammatory only (e.g., coeliac disease, inflammatory bowel disease)	312	55.7	140	51.9	
Structural only (e.g., Barrett's oesophagus)	21	3.8	5	1.9	
Functional & inflammatory	60	10.7	30	11.1	
Functional & structural	24	4.3	20	7.4	
Inflammatory & structural	31	5.5	26	9.6	.03
Functional, inflammatory, & structural	32	5.7	15	5.6	

Significance tests are Bonferroni corrected

 Table 2
 Sample COVID-19 social isolation status across Time 1 and Time 2

	Time 1 <i>n</i> (%)	Time 2 <i>n</i> (%)	Sig
Total isolation due to having COVID-19 symptoms	1 (.4)	0 (0)	_
Strict social isolation due to mandatory quarantine	3 (1.1)	3 (1.1)	1
Strict social isolation (i.e., staying at home and not going out at all)	16 (5.9)	17 (6.3)	.857
Moderate social isolation (i.e., staying at home and only going out for food and engaging in social distancing)	108 (40.0)	144 (53.3)	.002
Limited social isolation (i.e., mostly staying at home, but going out for food and seeing friends/family)	132 (48.9)	76 (28.1)	<.001
No social isolation (i.e., going out and not engaging in social distancing)	10 (3.7)	30 (11.1)	<.001

N = 270

**Table 3** Time 1 outcome variables compared between Time 2 completers and noncompleters

	Time 1 only $(N=561)$		Time 2 completers $(N=270)$			
	$\overline{M}$	SD	M	SD	Sig	$\eta^2$
COVID-19 perceptions	5.31	2.02	5.39	1.93	.58	
GI symptoms	37.00	17.22	34.39	15.00	.03	.005
GI illness perceptions	5.92	2.43	5.57	2.50	.05	
Adaptive coping	2.35	0.69	2.36	0.70	.76	
Maladaptive coping	1.65	0.57	1.61	0.53	.34	
Catastrophising	8.98	8.32	8.86	8.01	.84	
Psychological distress	27.34	26.01	26.13	24.12	.52	
Quality of life	28.20	6.23	29.38	5.81	.009	.008

**Table 4** Outcome measures over time

	Time 1		Time 2			
	$\overline{M}$	SD	$\overline{M}$	SD	Sig	$Eta^2$
COVID-19 perceptions	5.39	1.93	5.31	1.91	.35	.003
GI symptoms	34.39	15.00	34.17	14.07	.71	.001
GI illness perceptions	5.57	2.50	5.24	2.36	<.001	.040
Adaptive coping	2.36	0.70	2.27	0.66	.01	.024
Maladaptive coping	1.61	0.53	1.58	0.53	.31	.004
Catastrophising	8.86	8.01	7.83	7.81	.007	.027
Psychological distress	26.13	24.12	26.10	20.63	.98	<.001
Quality of life	29.38	5.81	29.43	5.34	.86	<.001



Time 1 and 2. Overall, adaptive coping was found to be the weakest correlate of all variables in the model.

# **Cross-Lagged Panel Model**

A two-wave fully saturated cross-lagged panel model was specified to test autoregressive effects for model outcomes, adjusted by the inclusion of complete cross-lagged effects over time and all contemporaneous correlations (see Appendix A for the saturated cross-lagged model results prior to post-hoc modifications). Post-hoc modifications by removing non-significant cross-lagged effects resulted in a final model that fitting the data extremely well ( $X^2(47) = 62.80$ , p = .06. CFI = 0.997. TLI = 0.991. RMSEA = 0.020). The AIC of the trimmed model was 272.80 (a reduction of 31.20; p < .(.001), also suggested that the final model (see Fig. 2) was a significant improvement on the original; see Table 5 for the final model parameter estimates.

As shown in Fig. 2 and Table 6, the removal of non-significant regression pathways substantially simplified the model, while only resulting in minimal reduction in endogenous variance. The two largest changes in  $R^2$  were for Time 2 GI illness perceptions (-5.6%) and Time 2 catastrophising (-4.7%), but the  $R^2$  remained substantial after the reduction of six and four predictive pathways, respectively. In all outcomes, a large proportion of variance was explained. The final model accounted for 63.7% of the variance in Time 2 GI symptoms, 58.8% of Time 2 GI illness perceptions, 40.5% of Time 2 adaptive coping, 43.2% of Time 2 maladaptive coping, 49.4% of Time 2 catastrophising, 58.2% of Time 2 psychological distress, 51.8% of Time 2 quality of life, and 52.9% of Time 2 COVID-19 perceptions.

The results indicated that hypothesis 1 was fully supported, as each autoregressive pathway from Time 1 to Time 2 was consistently the strongest predictor of each outcome, and positive in direction (See Table 5). Hypothesis 2 was largely supported. GI illness perceptions at Time 2 were strongly predicted by Time 1 GI illness perceptions, and to

a lesser extent, Time 1 GI symptoms. However, COVID-19 perceptions at Time 2 were only predicted by Time 1 COVID-19 perceptions. Hypothesis 3 was unsupported, as perceptions for both GI illness and COVID-19 were unrelated to any of adaptive and maladaptive coping, catastrophising, psychological distress or quality of life in the final model. Likewise, hypothesis 4 was unsupported. Psychological distress and quality of life at Time 2 were predicted only by their Time 1 counterparts. Finally, hypothesis 5 was partially supported. Psychological distress at Time 1 was predictive of GI symptoms and catastrophising at Time 2, but not COVID-19 perceptions or maladaptive coping and catastrophising at Time 2, but not COVID-19 perceptions or GI symptoms.

# **Discussion**

Despite the frequency and diversity in which the CSM has been applied across chronic illness conditions, its application has been largely limited to cross-sectional studies, limiting evidence for its purported dynamic processes. To explore the dynamic processes of the CSM, several researchers have called for the evaluation of the CSM using cross-lagged panel model approaches using longitudinal-based studies (Hagger & Orbell, 2021; Hagger et al., 2017). To the authors knowledge only one study (Möller et al., 2021a) has applied a cross-lagged panel design to evaluate the CSM. Guided by the findings of Möller et al. (Möller et al., 2021a), using a cross-lagged panel design, we aimed to examine the interrelationships of COVID-19 perceptions, GI symptoms, GI-illness perceptions, coping, catastrophising, psychological distress, and QoL during the COVID-19 pandemic.

Hypothesis one was supported, with each measure at Time 2 being most strongly predicted by its Time 1 counterpart. These findings are consistent with the recent CSM-guided cross-lagged coeliac study of (Möller et al., 2021a),

**Table 5** Correlations across the Time 1 and Time 2 study variables

	1	2	3	4	5	6	7	8
1. COVID-19 perceptions		.41***	.52***	.24***	.38***		.51***	38***
2. GI symptoms	.39***		.71***	.28***	.42***	.44***	.54***	43***
3. GI illness perceptions	.51***	.64***		.21***	.40***	.48***	.52***	44***
4. Adaptive coping	.21***	.12***	.17***		.26***	.21***	.19**	09
	.38***	.31***	.37***	.24***		.68***	.70***	49***
6. Catastrophising	.48***	.39***	.52***		.68***		.73***	46***
7. Psychological distress	.55***	.48***	.48***	.13***	.69***	.73***		50***
8. Quality of life	45***	47***	51***	.01	48***	58***	60***	

Correlations below the diagonal are correlations between T1 predictors, correlations above are between T2 outcomes



<sup>\*\*\*</sup>p<.001 \*\*p<.01

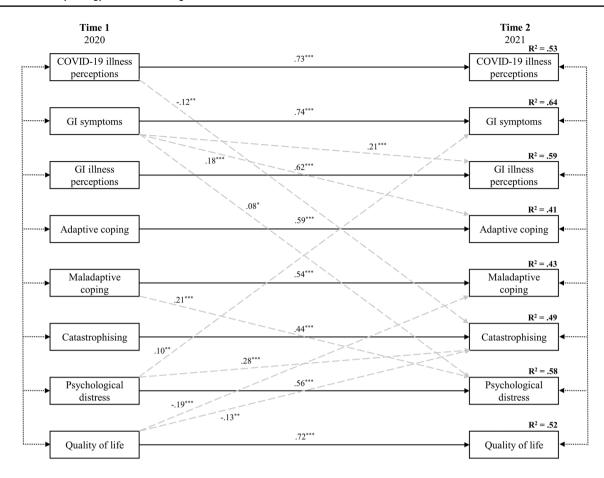


Fig. 2 Final cross-lagged panel model after removing non-significant paths. Time 1: n=831, Time 2: n=270. Stability (i.e., *autoregressive*) effects are shown with solid lines and path coefficients aligned directly down the middle of the figure. Grey-dashed lines indicate

cross-lagged (i.e., reciprocal) effects. For presentation clarity, intercorrelations among variable error terms at their respective timepoints are indicated with double-arrow short-dash black lines

which found the autoregression effects of GI symptoms, illness perceptions, maladaptive coping, psychological distress, and QoL to be the strongest time-lagged relationships. Hypothesis two was largely supported. As with (Möller et al., 2021a), GI Illness perceptions at Time 2 were strongly predicted by Time 1 GI illness perceptions, and to a lesser extent, T1 GI symptoms. These findings provide longitudinal evidence for the reliable relationship between GI symptoms and illness perceptions seen in cross-sectional CSM-based GI studies (Bree Hayes et al., 2021; Hayes et al., 2021; Kantidakis et al., 2021; Knowles et al., 2017; Knowles et al., 2011; Möller et al., 2021b; Woodhouse et al., 2018; Zhang et al., 2016). However, contrary to hypothesis 2, COVID illness perceptions at Time 2 were only predicted by Time 1 COVID illness perceptions.

Hypothesis three was unsupported. Time 1 illness perceptions for both GI and COVID were only predictive of their Time 2 counterparts. Our findings stand in contrast to the coeliac cross-lagged panel model study of Möller et al. (Möller et al., 2021a), wherein GI illness perceptions

demonstrated the greatest predictive utility in their model, predicting GI symptoms, psychological distress, and QoL over time. Unexpectedly, more negative COVID illness perceptions predicted reduced catastrophising across time and our results did not support previous cross-sectional GI cohort studies finding negative GI illness perceptions to be associated with pain catastrophising (Möller et al., 2021b), and maladaptive coping, psychological distress and reduced QoL (Knowles et al., 2013, 2017; Möller et al., 2021b; Woodhouse et al., 2018; Zhang et al., 2016).

Hypothesis four was unsupported, with Time 2 psychological distress and QoL only being predicted by their Time 1 counterparts. These findings do not support previous cross-sectional GI cohort studies finding psychological distress and/or poor QoL to be associated with maladaptive coping (Knowles et al., 2013, 2017; Woodhouse et al., 2018) and pain catastrophising (Cassar et al., 2018; Möller et al., 2021b). Our findings were, however, consistent with Möller et al. (Möller et al., 2021b) insofar as neither maladaptive coping nor pain catastrophising demonstrated significant



**Table 6** Parameter estimates for final cross-lagged model showing unstandardised estimates, standard errors in parentheses, followed by critical ratios, and standardised estimates

	T2 COVID-19 perceptions	T2 GI symptoms	T2 GI illness perceptions	T2 Adaptive coping	T2 Maladaptive coping	T2 Catastro- phising	T2 Psy- chological distress	T2 Quality of life
T1 COVID-19 perceptions	0.69 (0.04) 18.31*** 0.73					- 0.46 (0.17) - 2.71** - 0.12		
T1 GI symp- toms		0.65 (0.03) 19.21*** 0.74	0.03 (0.01) 4.50*** 0.21	0.01 (0.002) 3.86*** 0.18			0.09 (0.04) 2.08* 0.08	
T1 GI illness perceptions			0.57 (0.04) 14.19*** 0.62					
T1 Adaptive coping				0.56 (0.04) 12.91*** 0.59				
T1 Maladap- tive coping					0.51 (0.04) 12.09*** 0.54		7.57 (1.61) 4.69*** 0.21	
T1 Catastro- phising						0.41 (0.05) 8.05*** 0.44		
T1 Psycholog- ical distress		0.06 (0.02) 2.79** 0.10				0.08 (0.02) 4.72*** 0.28	0.45 (0.04) 11.7*** 0.56	
T1 Quality of life					- 0.02 (0.004) -4.25*** 19	- 0.16 (0.06) - 2.70** - 0.13		0.63 (0.04) 17.97*** 0.72

Time 1: n = 831, Time 2: n = 270. Empty cells indicate paths removed due to non-significance. GI Gastrointestinal

time-lagged effects on well-being outcomes (i.e., psychological distress, QoL). Finally, hypothesis five was partially supported. Consistent with the hypothesis and Möller et al. (Möller et al., 2021a), psychological distress at Time 1 was predictive of GI symptoms and catastrophising at Time 2. Psychological distress did not predict COVID illness perceptions as was hypothesised, nor did distress predict maladaptive coping across time, as was found by Möller et al. (Möller et al., 2021a). Consistent with prediction and in contrast to Möller et al. (Möller et al., 2021b), Time 1 QoL was predictive of T2 maladaptive coping and catastrophising. Further, QoL was not predictive of Time 2 COVID or GI illness perceptions, nor did QoL predict GI symptoms across time as found by Möller et al. (Möller et al., 2021a).

As identified above, several hypotheses were not supported (i.e., 2, 3, and 4) suggesting that some of the CSM variables at Time 1 (i.e., GI illness perceptions, adaptive coping) had limited utility in predicting other variables at Time 2 beyond their Time 2 counterparts. These findings suggest that overall gastrointestinal symptoms, covid- and illness-related perceptions, psychological distress and QoL remained stable. This stability may have

been due to the fact that on average participants had been living with their GI condition for 16 years, hence their GI diseases might have been quite stable and more resistant to extrinsic stresses, such as the COVID-19 pandemic. However, and importantly, the associations across these variables at each time point were both strongly related and highly significant. The strength of the results may indicate that in this study, the influence of some Time 2 variables on other Time 2 variables (e.g., illness perceptions on coping, illness perceptions and coping on psychological distress/QoL) are better explained through present rather than past time effects (Time 1 > Time 2). Unlike Möller et al. (Möller et al., 2021a), the lack of prediction across Time 1 and Time 2 variables, may also be in part due to the study design. Möller and colleagues study (Möller et al., 2021a) involved assessing the CSM based on data from a large coeliac cohort collected both prior to and during the pandemic. It is possible that the current findings reflect the limited changes from Time 1 and Time 2, compared to that found by Möller et al. (Möller et al., 2021b).



<sup>\*\*\*</sup>p < .001, \*\*p < .01, \*p < .05

#### **Limitations and Future Research**

While this study is one of the first to apply cross-lagged panel model using longitudinal-based design to evaluate the CSM, it is not without limitations. Although based on an international collaboration, the sample size, while moderately large for a longitudinal design, was not necessarily representative of the prevalence rates of specific GI conditions. Further, participation was also limited to those willing to complete multiple long questionnaires and being fluent in English. This selection bias is reflected in the demographic characteristic of the sample with around 85% of participants being female and having an average GI condition diagnosis duration of 16 years. Another notable limitation was heterogeneity of GI conditions included in the study and the subsequent need to use a validated generic symptom scale, rather than condition specific measures, including validated biological markers of condition severity (e.g., faecal calprotectin for inflammatory bowel disease activity). While the COVID-19 pandemic had a substantial on society and individuals generally, across the duration of the study, less than 5% of participants reported having COVID-19. Given that there was a relatively small number of participants who had experienced COVID, exploring the impact of this in the model was not possible.

As noted by others (Hagger et al., 2017; Hagger & Orbell, 2021; B.; Leventhal et al., 2016), the CSM provides a valuable model to explore the dynamic interplay of psychosocial processes relating to illness adjustment. However, it is also clear that future research not only needs to extend the CSM but also the way in which it is assessed and validated. In relation to extending the model, researchers should look to include other well-established health models (e.g., theory of planned behaviour) and how they may influence intentions and actions relating to illness adjustment (Hagger & Orbell, 2021). Researchers should also seek to extend the CSM by exploring the potential role of biological measures (e.g., faecal calprotectin) and relevant illness-specific factors, for example visceral sensitivity and pain catastrophising (e.g., Gastrointestinal Unhelpful Thoughts Scale [GUTS] Knowles et al., 2022) in GI-based studies (B.). While the evaluation of the CSM using longitudinal cross-lagged approaches is important, it is also important to acknowledge that this approach may not be sensitive to the quick changes in the variables (Hagger & Orbell, 2021; B.), and that questionnaire-based studies may also not be inadequate in capturing the dynamic character of the CSM (Leventhal et al., 2016). Given this, future studies should explore the potential value of evaluating the CSM using a mixed-method approaches, which could include ecological momentary

assessment (Breland et al., 2020) to fully explore the CSM's dynamic nature.

# **Clinical Implications**

The adjustment to illness and its inherent impact on psychological well-being and quality of life is influenced by several psychosocial processes. Consistent with cross-sectional and longitudinal based applications of the CSM involving GI cohorts (Bree Hayes et al., , 2021; Knowles et al., 2017; Möller et al., 2021a, 2021b; Woodhouse et al., 2018), modifiable psychosocial processes such as illness perceptions and coping styles, particularly maladaptive forms, would be important to identify and target in psychological interventions. Also reflecting past GI-based research (Hunt et al., 2014), this study highlights the role of catastrophising as an important process to identify and target through psychological intervention. Such therapeutic targeting through cognitive behaviour therapy or acceptance and commitment therapy is likely to be more impactful by identifying and addressing underlying pathogenic processes known to impact psychopathology (e.g., rumination and avoidance; Barlow & Barlow, 2018).

#### **Conclusion**

Based on an international gastrointestinal cohort, this study evaluated an extended CSM across two points during the COVID-19 pandemic using a cross-lagged panel design. This novel approach addresses the limitations of traditional cross-sectional based CSM studies and provides evidence for the dynamic interplay between the CSM components over time. Overall, the findings were mixed in relation to the study hypotheses. Compared to Time 1 measures, only small significant reductions in negative illness perceptions, adaptive coping styles, and catastrophising were reported. These findings suggest that overall GI symptoms, COVIDand illness- related perceptions, psychological distress and QoL remained stable and may have been due to the average diagnosis of 20 years, and therefore more resistant to extrinsic stresses, such as the pandemic. Providing support for the CSM was the finding that the cross-lagged model demonstrated strong time-lagged autoregressive paths for each of the study measures (e.g., Time 1 GI symptoms predicting Time 2 GI symptoms).

As purported by the CSM, the final model also identified evidence for multiple cross-lagged paths (e.g., Time 1 GI symptoms predicting Time 2 illness perceptions, Time 1 maladaptive coping predicting Time 2 psychological distress and catastrophising) and the important role of the CSM variables (e.g., illness perceptions, adaptive and maladaptive coping) and catastrophising influencing psychological



distress and QoL within each time point. From a theoretical perspective the study has provided an important contribution to the ongoing application of the CSM to explore, and understand, the complex interplay of psychosocial processes underpinning illness adaptation. At a practical level, the study highlights the importance of identifying and targeting psychosocial processes (such as illness perceptions, coping and catastrophising) in order to promote illness adaptation and in turn increase psychological well-being and QoL.

# Appendix: Model estimates for saturated cross-lagged model

T1 Predictor	В	SE	βeta	Z	p
GI Symptoms					
Adaptive coping	1.327	0.803	1.652	0.061	0.098
Catastrophising	0.067	0.104	0.647	0.037	0.517
Psychological distress	0.119	0.036	3.315	0.203	< 0.001
Psychological distress	0.622	0.042	14.662	0.692	< 0.001
Covid illness per- ceptions	- 0.105	0.336	- 0.311	- 0.014	0.756
GI illness perceptions	0.601	0.309	1.947	0.099	0.052
Maladaptive coping	-3.851	1.399	-2.752	-0.145	0.006
Quality of life	0.105	0.117	0.901	0.043	0.367
$R^2 = 0.68$					
GI Illness perceptions					
Adaptive coping	-0.053	0.134	-0.393	- 0.015	0.694
Catastrophising	0.024	0.017	1.374	0.082	0.169
Psychological distress	0.008	0.006	1.312	0.084	0.189
Psychological distress	0.026	0.007	3.669	0.182	< 0.001
Covid illness per- ceptions	0.070	0.056	1.241	0.058	0.215
GI illness perceptions	0.579	0.052	11.213	0.600	< 0.001
Maladaptive coping	-0.559	0.234	-2.388	- 0.132	0.017
Quality of life	0.000	0.020	0.002	0.000	0.998
$R^2 = 0.64$					
Adaptive coping					
Adaptive coping	0.547	0.048	11.455	0.570	< 0.001
Catastrophising	0.005	0.006	0.750	0.057	0.453
Psychological distress	- 0.003	0.002	- 1.355	- 0.111	0.175
Psychological distress	0.009	0.003	3.451	0.218	< 0.001
Covid illness per- ceptions	0.001	0.020	0.059	0.004	0.953

T1 Predictor	В	SE	βeta	Z	p
GI illness perceptions	0.003	0.018	0.156	0.011	0.876
Maladaptive coping	0.083	0.083	0.994	0.070	0.320
Quality of life $R^2 = 0.42$	0.002	0.007	0.232	0.015	0.817
Maladaptive coping					
Adaptive coping	-0.026	0.037	-0.711	-0.034	0.477
Catastrophising	0.008	0.005	1.712	0.125	0.087
Psychological distress	0.000	0.002	- 0.100	- 0.008	0.921
Psychological distress	0.004	0.002	1.985	0.119	0.047
Covid illness per- ceptions	0.015	0.016	0.968	0.055	0.333
GI illness perceptions	- 0.005	0.014	- 0.345	- 0.022	0.730
Maladaptive coping	0.437	0.065	6.728	0.453	< 0.001
Quality of life $R^2 = 0.48$	- 0.012	0.005	- 2.202	- 0.135	0.028
Catastrophising					
Adaptive coping	0.123	0.509	0.242	0.011	0.809
Catastrophising	0.418	0.066	6.356	0.433	< 0.001
Psychological distress	0.071	0.023	3.103	0.226	0.002
Psychological distress	0.015	0.027	0.540	0.030	0.589
Covid illness per- ceptions	- 0.464	0.213	- 2.176	- 0.116	0.030
GI illness perceptions	0.228	0.196	1.164	0.071	0.244
Maladaptive coping	0.607	0.888	0.683	0.043	0.494
Quality of life	- 0.166	0.074	- 2.246	- 0.128	0.025
$R^2 = 0.54$					
Psychological distress					
Adaptive coping	- 0.718	1.233	- 0.583	- 0.023	0.560
Catastrophising	0.203	0.159	1.274	0.079	0.203
Psychological distress	0.416	0.055	7.562	0.499	< 0.001
Psychological distress	0.135	0.065	2.066	0.105	0.039
Covid illness per- ceptions	0.488	0.516	0.947	0.046	0.344
GI illness perceptions	0.206	0.474	0.434	0.024	0.664
Maladaptive coping	5.508	2.149	2.564	0.146	0.010
Quality of life $R^2 = 0.62$	- 0.138	0.179	- 0.768	- 0.040	0.443
Quality of life					
Adaptive coping	- 0.193	0.350	- 0.551	- 0.024	0.582
Catastrophising	0.009		0.191	0.013	0.849
Psychological distress	0.012	0.016	0.742	0.054	0.458
Psychological distress	- 0.011	0.018	- 0.582	- 0.032	0.560



T1 Predictor	B	SE	βeta	Z	p
Covid illness per- ceptions	0.039	0.146	0.266	0.014	0.790
GI illness perceptions	- 0.177	0.135	- 1.317	- 0.079	0.188
Maladaptive coping	0.249	0.610	0.408	0.025	0.683
Quality of life	0.662	0.051	13.023	0.738	< 0.001
$R^2 = 0.55$					
COVID Illness per- ceptions					
Adaptive coping	-0.027	0.121	-0.227	-0.010	0.820
Catastrophising	- 0.012	0.016	-0.750	- 0.049	0.453
Psychological distress	0.007	0.005	1.303	0.092	0.193
Psychological distress	0.009	0.006	1.372	0.074	0.170
Covid illness per- ceptions	0.630	0.050	12.488	0.644	< 0.001
GI illness perceptions	0.057	0.046	1.223	0.072	0.221
Maladaptive coping	-0.091	0.210	-0.432	- 0.026	0.666
Quality of life	- 0.012	0.018	- 0.693	-0.038	0.488
$R^2 = 0.57$					

**Acknowledgements** The authors wish to thank all the participants for their valuable time and involvement in this international research project.

**Author Contributions** SRK, SM, DS: Study design, data analysis and write up of manuscript. AS, AM, NF, IAT, AM, JB, MBA, CNB, BL: Study design and write up of manuscript.

Funding Open Access funding enabled and organized by CAUL and its Member Institutions.

**Data Availability** The summary data generated during and/or analysed during the current study are available from the corresponding author on reasonable request and after relevant ethical approval.

#### **Declarations**

Conflict of interest SRK is an invited speaker at conferences co-organised by Coeliac Australia (a charity) and is a Member of the Medical Advisory Committee for Glutagen Pty Ltd. AS has served as a consultant for A & R Berlin, Boehringer-Ingelheim, Takeda, Medice, Microbiotica and Schwabe. AMW has served as an educational speaker for Janssen and Ferring. IAT has served as a consultant to Pfizer Inc. AM has received lecture fee from PROMED, Alfa-Sigma. JB reports personal fees from AbbVie, personal fees from Janssen-Cilag, personal fees from Celgene, grants and personal fees from MSD, personal fees from Pfizer, grants and personal fees from Takeda, grants and personal fees from Tillots Pharma, personal fees from Samsung Bioepis, grants from Bristol Myers Squibb, grants from Novo Nordisk, personal fees from Pharmacosmos, personal fees from Ferring, outside the submitted work. MBA has served as a speaker, consultant and advisory member for or has received research funding from MSD, AbbVie, Janssen, Kern Pharma, Celltrion, Takeda, Gillead, Celgene, Pfizer, Sandoz, Biogen, Fresenius, Ferring, Faes Farma, Dr. Falk Pharma, Chiesi, Gebro Pharma, Adacyte and Vifor Pharma. CNB has served on advisory boards for Abbvie Canada, Amgen Canada, Avir Pharmaceuticals, Bristol Myers Squibb Canada, Janssen Canada, Pfizer Canada, Roche Canada, Sandoz Canada, Takeda Canada and has consulted to Takeda and Mylan Pharmaceuticals. He has received speaker's fees from Abbvie Canada, Janssen Canada, Takeda Canada and Pfizer Canada. He has received education grants from Abbvie Canada, Janssen Canada, Pfizer Canada and Takeda Canada and research grants from Abbvie Canada, Pfizer Canada and Takeda Canada. BL has received, outside submitted work, research grant from Tillotts Pharma, and lecture fee from Jassen Cilag. DS has NHMRC support from the Medical Research Future Fund (1200214). SM has no sources of funding and disclosure of interests to declare. NF has no sources of funding and disclosure of interests to declare.

#### **Ethical Approval**

All procedures performed in studies involving human participants were in accordance with the ethical standards of the institutional and/or national research committee and with the 1964 Helsinki declaration and its later amendments or comparable ethical standards.

**Consent to Participate** Ethical approval for this project was provided by the Swinburne University of Technology Human Research Ethics Committee on 25th May 2020 (Ref: 20202978-4430) and by local ethics committees when required. All participants provided consent to participate.

Consent for Publication All participants provided consent to publish.

Open Access This article is licensed under a Creative Commons Attribution 4.0 International License, which permits use, sharing, adaptation, distribution and reproduction in any medium or format, as long as you give appropriate credit to the original author(s) and the source, provide a link to the Creative Commons licence, and indicate if changes were made. The images or other third party material in this article are included in the article's Creative Commons licence, unless indicated otherwise in a credit line to the material. If material is not included in the article's Creative Commons licence and your intended use is not permitted by statutory regulation or exceeds the permitted use, you will need to obtain permission directly from the copyright holder. To view a copy of this licence, visit http://creativecommons.org/licenses/by/4.0/.

# References

Akaike, H. (1974). A new look at the statistical model identification. *IEEE Transactions on Automatic Control*, 19(6), 716–723.

Barlow, D. H., & Barlow, D. H. (2018). *Unified protocol for transdiagnostic treatment of emotional disorders: Therapist guide* (2nd ed.). Oxford University Press.

Breland, J. Y., Wong, J. J., & McAndrew, L. M. (2020). Are common sense model constructs and self-efficacy simultaneously correlated with self-management behaviors and health outcomes: A systematic review. *Health Psychol Open*, 7(1), 2055102919898846. https://doi.org/10.1177/2055102919898846

Broadbent, E., Wilkes, C., Koschwanez, H., Weinman, J., Norton, S., & Petrie, K. J. (2015). A systematic review and meta-analysis of the brief illness perception questionnaire. *Psychology & Health*, *30*(11), 1361–1385.

Cassar, G., Knowles, S., Youssef, G. J., Moulding, R., Uiterwijk, D., Waters, L., & Austin, D. W. (2018). Examining the mediational role of psychological flexibility, pain catastrophizing, and visceral sensitivity in the relationship between psychological distress, irritable bowel symptom frequency, and quality of life. *Psychology, Health & Medicine*, 23(10), 1168–1181.



- Cassar, G. E., Youssef, G. J., Knowles, S., Moulding, R., & Austin, D. W. (2020). Health-related quality of life in irritable bowel syndrome: A systematic review and meta-analysis. *Gastroenterology Nursing*, 43(3), E102–E122. https://doi.org/10.1097/SGA.00000 00000000530
- Clappison, E., Hadjivassiliou, M., & Zis, P. (2020). Psychiatric manifestations of coeliac disease, a systematic review and meta-analysis. *Nutrients*. https://doi.org/10.3390/nu12010142
- De Carlo, C., Bramuzzo, M., Canaletti, C., Udina, C., Cozzi, G., Pavanello, P. M., Rampado, S., Martelossi, S., Giudici, F., Di Leo, G., & Barbi, E. (2019). The role of distress and pain catastrophizing on the health-related quality of life of children with inflammatory bowel disease. *Journal of Pediatric Gastroenterology and Nutrition*, 69(4), e99–e104. https://doi.org/10.1097/MPG.00000 00000002447
- Dimenäs, E., Glise, H., Hallerbäck, B., Hernqvist, H., Svedlund, J., & Wiklund, I. (1995). Well-being and gastrointestinal symptoms among patients referred to endoscopy owing to suspected duodenal ulcer. Scandinavian Journal of Gastroenterology, 30(11), 1046–1052. https://doi.org/10.3109/00365529509101605
- Drewes, A. M., Olesen, A. E., Farmer, A. D., Szigethy, E., Rebours, V., & Olesen, S. S. (2020). Gastrointestinal pain. *Nature Reviews Disease Primers*, 6(1), 1. https://doi.org/10.1038/s41572-019-0135-7
- ECDC. (2021). Download today's data on the geographic distribution of COVID-19 cases worldwide. Retrieved from https://www.ecdc.europa.eu/en/publications-data/download-todays-data-geographic-distribution-covid-19-cases-worldwide. Accessed 11 Dec 2021
- Ferguson, C. J. (2016). An effect size primer: a guide for clinicians and researchers. American Psychological Association.
- Ferreira, N., Mikocka-Walus, A., van Tilburg, M. A. L., Graff, L. A., Apputhurai, P., Barreiro-de Acosta, M., Evertsz, F. B., Burisch, J., Lo, B., Petrik, M., Trindade, I. A., Jedel, S., Moser, G., Mokrowiecka, A., Bernstein, C. N., Dumitrascu, D., Ford, A. C., Stengel, A., Gearry, R., & Knowles, S. R. (2021Sep). The impact of the coronavirus (COVID-19) pandemic on individuals with gastrointestinal disorders: A protocol of an international collaborative study. J Psychosom Res., 148, 110561. https://doi.org/10.1016/j.jpsychores.2021.110561
- Gubatan, J., Zikos, T., Spear Bishop, E., Wu, J., Gottfried, A., Becker, L., Habtezion, A., & Neshatian, L. (2021). Gastrointestinal symptoms and healthcare utilization have increased among patients with functional gastrointestinal and motility disorders during the COVID-19 pandemic. Neurogastroenterology and Motility, 34, e14243. https://doi.org/10.1111/nmo.14243
- Hagger, M. S., Koch, S., Chatzisarantis, N. L., & Orbell, S. (2017). The common sense model of self-regulation: Meta-analysis and test of a process model. *Psychological Bulletin*, 143(11), 1117.
- Hagger, M. S., & Orbell, S. (2021). The common sense model of illness self-regulation: a conceptual review and proposed extended model. *Health Psychology Review*, 16, 1–57.
- Hayes, B., Apputhurai, P., Mikocka-Walus, A., Barreiro-de Acosta, M., Bernstein, C. N., Burgell, R., & Graff, L. A. (2021). Extending the common sense model to explore the impact of the fear of COVID-19 on quality of life in an international inflammatory bowel disease cohort. *Journal of Clinical Psychology in Medical* Settings. https://doi.org/10.1007/s10880-021-09823-y
- Hayes, B., Burgell, R., Garg, M., Apputhurai, P., & Knowles, S. R. (2021). Extending the common sense model to explore the impact of visceral sensitivity on quality of life in inflammatory bowel disease. *Turkish Journal of Gastroenterology*. https://doi.org/10.5152/tjg.2021.201158
- Hayes, B., Moller, S., Wilding, H., Burgell, R., Apputhurai, P., & Knowles, S. R. (2020a). Application of the common sense model in inflammatory bowel disease: A systematic review. *Journal of*

- Psychosomatic Research, 139, 110283. https://doi.org/10.1016/j.jpsychores.2020.110283
- Hirsh, A. T., George, S. Z., Riley, J. L., & Robinson, M. E. (2007). An evaluation of the measurement of pain catastrophizing by the coping strategies questionnaire. *European Journal of Pain*, 11(1), 75–81. https://doi.org/10.1016/j.eipain.2005.12.010
- Hu, L.-T., & Bentler, P. M. (1998). Fit indices in covariance structure modeling: Sensitivity to underparameterized model misspecification. *Psychological Methods*, 3(4), 424.
- Hunt, M. G., Ertel, E., Coello, J. A., & Rodriguez, L. (2014). Development and validation of the GI-cognitions questionnaire. *Cognitive Therapy and Research*, 38, 472–482.
- Hunt, M., Miguez, S., Dukas, B., Onwude, O., & White, S. (2021). Efficacy of zemedy, a mobile digital therapeutic for the self-management of irritable bowel syndrome: Crossover randomized controlled trial. *JMIR mHealth and uHealth*, 9(5), e26152. https://doi.org/10.2196/26152
- Hunt, M. G., Wong, C., Aajmain, S., & Dawodu, I. (2018). Fecal incontinence in people with self-reported irritable bowel syndrome: Prevalence and quality of life. *Journal of Psychosomatic Research*, 113, 45–51. https://doi.org/10.1016/j.jpsychores.2018. 07.015
- Hwang, J., Toma, C. L., Chen, J., Shah, D. V., Gustafson, D., & Mares, M.-L. (2021). Effects of web-based social connectedness on older adults' depressive symptoms: A two-wave cross-lagged panel study. *Journal of Medical Internet Research*, 23(1), e21275.
- IASC. (2020). Interim Briefing Note Addressing Mental Health and Psychosocial Aspects of COVID-19 Outbreak (developed by the IASC's Reference Group on Mental Health and Psychosocial Support). Inter-Agency Standing Committee (IASC), Feb.
- Ikemoto, T., Hayashi, K., Shiro, Y., Arai, Y. C., Marcuzzi, A., Costa, D., & Wrigley, P. (2020). A systematic review of cross-cultural validation of the pain catastrophizing scale. *European Journal of Pain*, 24(7), 1228–1241. https://doi.org/10.1002/ejp.1587
- Joshanloo, M. (2018). Longitudinal associations between subjective and psychological well-being in Japan: A four-year cross-lagged panel study. *Personality and Individual Differences*, 134, 289–292.
- Kantidakis, J., Moulding, R., & Knowles, S. (2021). Psychological mediators of psychological distress and quality of life in inflammatory bowel disease. *Journal of Psychosomatic Research*, 149, 110596.
- Knowles, S. R., Apputhurai, P., Burgell, R. E., & Keefer, L. (2022). Development and validation of the Gastrointestinal Unhelpful Thinking Scale (GUTs): A brief self-report measure for clinical and research settings. *Gastroenterology Nursing*, 45(1), E1–E12. https://doi.org/10.1097/SGA.0000000000000044
- Knowles, S. R., Austin, D. W., Sivanesan, S., Tye-Din, J., Leung, C., Wilson, J., Castle, D., Kamm, M. A., Macrae, F., & Hebbard, G. (2017). Relations between symptom severity, illness perceptions, visceral sensitivity, coping strategies and well-being in irritable bowel syndrome guided by the common sense model of illness. *Psychology, Health & Medicine*, 22(5), 524–534.
- Knowles, S., Cook, S., & Tribbick, D. (2013). Relationship between health status, illness perceptions, coping strategies and psychological morbidity: A preliminary study with IBD stoma patients. *Journal of Crohn's and Colitis*, 7(10), e471–e478.
- Knowles, S. R., Graff, L. A., Wilding, H., Hewitt, C., Keefer, L., & Mikocka-Walus, A. (2018a). Quality of life in inflammatory bowel disease: A systematic review and meta-analyses-part I. *Inflam-matory Bowel Diseases*, 24(4), 742–751. https://doi.org/10.1093/jbd/izx100
- Knowles, S. R., Keefer, L., Wilding, H., Hewitt, C., Graff, L. A., & Mikocka-Walus, A. (2018b). Quality of life in inflammatory bowel disease: A systematic review and meta-analyses-part II.



- Inflammatory Bowel Diseases, 24(5), 966–976. https://doi.org/10.1093/ibd/izy015
- Knowles, S., Wilson, J., Connell, W., & Kamm, M. (2011). Preliminary examination of the relations between disease activity, illness perceptions, coping strategies, and psychological morbidity in Crohn's disease guided by the common sense model of illness. *Inflammatory Bowel Diseases*, 17(12), 2551–2557.
- Lee, C. M., Cadigan, J. M., & Rhew, I. C. (2020). Increases in loneliness among young adults during the COVID-19 pandemic and association with increases in mental health problems. *Journal of Adolescent Health*, 67(5), 714–717. https://doi.org/10.1016/j.jadohealth.2020.08.009
- Leventhal, H., Diefenbach, M., & Leventhal, E. A. (1992). Illness cognition: Using common sense to understand treatment adherence and affect cognition interactions. *Cognitive Therapy and Research*, 16(2), 143–163.
- Leventhal, H., Phillips, L. A., & Burns, E. (2016). The Common-Sense Model of self-regulation (CSM): A dynamic framework for understanding illness self-management. *Journal of Behavioral Medicine*, 39(6), 935–946. https://doi.org/10.1007/s10865-016-9782-2
- Lovibond, P. F., & Lovibond, S. H. (1995). The structure of negative emotional states: Comparison of the Depression Anxiety Stress Scales (DASS) with the beck depression and anxiety inventories. Behaviour Research and Therapy, 33(3), 335–343. https://doi.org/10.1016/0005-7967(94)00075-U
- Martel, M. O., Olesen, A. E., Jørgensen, D., Nielsen, L. M., Brock, C., Edwards, R. R., & Drewes, A. M. (2016). Does catastrophic thinking enhance oesophageal pain sensitivity? *An Experimental Investigation. Eur J Pain*, 20(8), 1214–1222. https://doi.org/10.1002/ejp.845
- McKinnon, A. C., Van Oudenhove, L., Tack, J., & Jones, M. (2015). The association of personality, appraisal, catastrophising and vigilance with gastrointestinal symptom-specific anxiety. *Journal* of Health Psychology, 20(4), 456–465. https://doi.org/10.1177/ 1359105313503027
- Mikocka- Walus, A., Emerson, C., Olive, L., & Knowles, S. R. (2019).
  Common psychological issues in gastrointestinal conditions. In S. R. Knowles, L. Keefer, & A. Mikocka-Walus (Eds.), Psychogastroenterology for Adults: A Handbook for Mental Health Professionals. Routledge.
- Mikocka-Walus, A., Knowles, S. R., Keefer, L., & Graff, L. (2016). Controversies revisited: A systematic review of the comorbidity of depression and anxiety with inflammatory bowel diseases. Inflammatory Bowel Diseases, 22(3), 752–762. https://doi.org/10.1097/mib.00000000000000620
- Mikocka-Walus, A., Skvarc, D., de Acosta, M. B., Evertsz, F. B., Bernstein, C. N., Burisch, J., Ferreira, N., Gearry, R. B., Graff, L. A., Jedel, S., Mokrowiecka, A., Stengel, A., & Knowles, S. (2021a). Exploring the Relationship between self-isolation and distress among people with gastrointestinal disorders during the COVID-19 pandemic. *Journal of Clinical Psychology Medical Settings*. https://doi.org/10.1007/s10880-021-09818-9
- Mikocka-Walus, A., Skvarc, D., van Tilburg, M. A., Barreiro-de Acosta, M., Bennebroek Evertsz, F., Bernstein, C. N., Burisch, J., Ferreira, N., Gearry, R. B., Graff, L. A., Jedel, A. M., Stengel, A., & Knowles, S. (2021b). COVID-19-related personal product shortages are associated with psychological distress in people living with gastrointestinal disorders: A cross-sectional survey. Neurogastroenterology and Motility. https://doi.org/10.1111/nmo. 14198
- Möller, S. P., Apputhurai, P., Tye-Din, J. A., & Knowles, S. R. (2021a). Longitudinal assessment of the common sense model before and during the COVID-19 pandemic: A large coeliac disease cohort study. *Journal of Psychosomatic Research*, 153, 110711.
- Möller, S. P., Apputhurai, P., Tye-Din, J. A., & Knowles, S. R. (2021b). Quality of life in coeliac disease: relationship between

- psychosocial processes and quality of life in a sample of 1697 adults living with coeliac disease. *Journal of Psychosomatic Research*, 151, 110652.
- Moller, S. P., Hayes, B., Wilding, H., Apputhurai, P., Tye-Din, J. A., & Knowles, S. R. (2021). Systematic review: Exploration of the impact of psychosocial factors on quality of life in adults living with coeliac disease. *Journal of Psychosomatic Research*, 147, 110537. https://doi.org/10.1016/j.jpsychores.2021.110537
- Murphy, D., Williamson, C., Baumann, J., Busuttil, W., & Fear, N. T. (2020). Exploring the impact of COVID-19 and restrictions to daily living as a result of social distancing within veterans with pre-existing mental health difficulties. *BMJ Mil Health*. https://doi.org/10.1136/bmjmilitary-2020-001622
- Nelson, B. W., Pettitt, A. K., Flannery, J., & Allen, N. B. (2020). Psychological and epidemiological predictors of COVID-19 concern and health-related behaviors. *PsyArXiv*. https://doi.org/10.31234/osf.io/jftze
- Oshima, T., Siah, K. T. H., Yoshimoto, T., Miura, K., Tomita, T., Fukui, H., & Miwa, H. (2021). Impacts of the COVID-19 pandemic on functional dyspepsia and irritable bowel syndrome: A population-based survey. *Journal of Gastroenterology and Hepatology*, *36*(7), 1820–1827. https://doi.org/10.1111/jgh.15346
- Quigley, E. M., & Hungin, A. P. (2005). Review article: Quality-of-life issues in gastro-oesophageal reflux disease. *Alimentary Pharmacology & Therapeutics*, 22(Suppl 1), 41–47. https://doi.org/10.1111/j.1365-2036.2005.02608.x
- Rahman, M. A., Hoque, N., Alif, S. M., Salehin, M., Islam, S. M., Banik, B., Sharif, A., Nazim, N. B., Sultana, F., & Cross, W. (2020). Factors associated with psychological distress, fear and coping strategies during the COVID-19 pandemic in Australia. Global Health, 16(1), 95. https://doi.org/10.1186/ s12992-020-00624-w
- Roser, M., & Ortiz-Ospina, E. (2021). COVID-19 vaccine doses administered. Retrieved from https://ourworldindata.org/explo rers/coronavirus-data-explorer?zoomToSelection=true&facet= none&pickerSort=asc&pickerMetric=location&Metric=Vacci ne+doses&Interval=Cumulative&Relative+to+Population= false&Align+outbreaks=false&country=~OWID\_WRL. Accessed 11 Dec 2021
- Sanyaolu, A., Okorie, C., Marinkovic, A., Patidar, R., Younis, K., Desai, P., & Altaf, M. (2020). Comorbidity and its impact on patients with COVID-19. *SN Comprehensive Clinical Medicine*. https://doi.org/10.1007/s42399-020-00363-4
- Schmidt, S., Mühlan, H., & Power, M. J. (2006). The EUROHIS-QoL 8-item index: Psychometric results of a cross-cultural field study. *The European Journal of Public Health*, 16(4), 420–428. https://doi.org/10.1093/eurpub/cki155
- Sherwin, L. B., Leary, E., & Henderson, W. A. (2016). Effect of Illness representations and catastrophizing on quality of life in adults with irritable bowel syndrome. *Journal of Psychosocial Nursing and Mental Health Services*, 54(9), 44–53. https://doi. org/10.3928/02793695-20160803-01
- Smith, B. J., & Lim, M. H. (2020). How the COVID-19 pandemic is focusing attention on loneliness and social isolation. *Public Health Res Pract*. https://doi.org/10.17061/phrp3022008
- Sperber, A. D., Bangdiwala, S. I., Drossman, D. A., Ghoshal, U. C., Simren, M., Tack, J., & Palsson, O. S. (2021). Worldwide prevalence and burden of functional gastrointestinal disorders, Results of Rome Foundation Global Study. *Gastroenterology*, 160(1), 99-114 e113. https://doi.org/10.1053/j.gastro.2020.04. 014
- Svedlund, J., Sjödin, I., & Dotevall, G. (1988). GSRS–a clinical rating scale for gastrointestinal symptoms in patients with irritable bowel syndrome and peptic ulcer disease. *Digestive Diseases and Sciences*, 33(2), 129–134. https://doi.org/10.1007/BF01535722



- Vrieze, S. I. (2012). Model selection and psychological theory: A discussion of the differences between the Akaike information criterion (AIC) and the Bayesian information criterion (BIC). Psychological Methods, 17(2), 228.
- Wang, C., Tee, M., Roy, A. E., Fardin, M. A., Srichokchatchawan, W., Habib, H. A., & Kuruchittham, V. (2021). The impact of COVID-19 pandemic on physical and mental health of Asians: A study of seven middle-income countries in Asia. *PLoS ONE*, 16(2), e0246824. https://doi.org/10.1371/journal.pone.0246824
- Wojtowicz, A. A., Greenley, R. N., Gumidyala, A. P., Rosen, A., & Williams, S. E. (2014). Pain severity and pain catastrophizing predict functional disability in youth with inflammatory bowel disease. *Journal of Crohn's & Colitis*, 8(9), 1118–1124. https://doi.org/10.1016/j.crohns.2014.02.011
- Wong, S. Y., Zhang, D., Sit, R. W., Yip, B. H., Chung, R. Y., Wong, C. K., Chan, D. C., Sun, W., Kwok, K. O., & Mercer, S. W. (2020). Impact of COVID-19 on loneliness, mental health, and health service utilisation: a prospective cohort study of older adults with multimorbidity in primary care. *British Journal of General Practice*, 70(700), e817–e824. https://doi.org/10.3399/bjgp20X713021
- Woodhouse, S., Hebbard, G., & Knowles, S. R. (2017). Psychological controversies in gastroparesis: A systematic review. World Journal of Gastroenterology, 23(7), 1298–1309. https://doi.org/10.3748/ wjg.v23.i7.1298

- Woodhouse, S., Hebbard, G., & Knowles, S. R. (2018). Exploring symptom severity, illness perceptions, coping styles, and well-being in gastroparesis patients using the common sense model. *Digestive Diseases and Sciences*, 63(4), 958–965.
- Worldometer. (2021). Coronavirus Worldwide Graphs. Retrieved from https://www.worldometers.info/coronavirus/worldwide-graphs/. Accessed 11 Dec 2021
- Zamani, M., Alizadeh-Tabari, S., & Zamani, V. (2019). Systematic review with meta-analysis: The prevalence of anxiety and depression in patients with irritable bowel syndrome. *Alimentary Phar-macology & Therapeutics*, 50(2), 132–143. https://doi.org/10. 1111/apt.15325
- Zhang, M., Hong, L., Zhang, T., Lin, Y., Zheng, S., Zhou, X., Fan, R., Wang, Z., Zhang, C., & Zhong, J. (2016). Illness perceptions and stress: mediators between disease severity and psychological wellbeing and quality of life among patients with Crohn's disease. Patient Preference and Adherence, 10, 2387.
- Zheng, Z., Peng, F., Xu, B., Zhao, J., Liu, H., Peng, J., & Liu, S. (2020). Risk factors of critical & mortal COVID-19 cases: A systematic literature review and meta-analysis. *Journal of Infection*, 81(2), e16–e25.

**Publisher's Note** Springer Nature remains neutral with regard to jurisdictional claims in published maps and institutional affiliations.

